OpenVMS System Services Reference Manual: GETUTC–Z

Order Number: AA-QSBND-TE

April 2001

This manual describes a set of routines that the Compaq OpenVMS Operating System uses to control resources, to allow process communication, to control I/O, and to perform other such operating system functions.

This manual is in two parts. This second part contains the system services from \$GETUTC through Z.

| Revision/Update Information: | This manual supersedes the <i>OpenVMS</i> <i>System Services Reference Manual</i> , Version 7.2. |
|------------------------------|--|
| Software Version: | OpenVMS Alpha Version 7.3 OpenVMS VAX Version 7.3 |

Compaq Computer Corporation Houston, Texas © 2001 Compaq Computer Corporation

Compaq, VAX, VMS, and the Compaq logo Registered in U.S. Patent and Trademark Office.

OpenVMS and Tru64 are trademarks of Compaq Information Technologies Group, L.P in the United States and other countries.

Microsoft, MS-DOS, Visual C++, Windows, and Windows NT are trademarks of Microsoft Corporation in the United States and other countries.

Intel, Intel Inside, and Pentium are trademarks of Intel Corporation in the United States and other countries.

Motif, OSF/1, and UNIX are trademarks of The Open Group in the United States and other countries.

All other product names mentioned herein may be trademarks of their respective companies.

Confidential computer software. Valid license from Compaq required for possession, use, or copying. Consistent with FAR 12.211 and 12.212, Commercial Computer Software, Computer Software Documentation, and Technical Data for Commercial Items are licensed to the U.S. Government under vendor's standard commercial license.

Compaq shall not be liable for technical or editorial errors or omissions contained herein. The information in this document is provided "as is" without warranty of any kind and is subject to change without notice. The warranties for Compaq products are set forth in the express limited warranty statements accompanying such products. Nothing herein should be construed as constituting an additional warranty.

ZK6244

The Compaq OpenVMS documentation set is available on CD-ROM.

This document was prepared using DECdocument, Version 3.3-1b.

Contents

| Preface | vii |
|---|----------|
| System Service Descriptions | |
| SGETUTC | SYS2–3 |
| SGET_ALIGN_FAULT_DATA (Alpha Only) | |
| \$GET_ARITH_EXCEPTION (Alpha Only) | |
| \$GET_GALAXY_LOCK_INFO (Alpha Only) | |
| \$GET_GALAXY_LOCK_SIZE (Alpha Only) | |
| \$GET_REGION_INFO (Alpha Only) | |
| \$GET_SECURITY | |
| \$GET_SYS_ALIGN_FAULT_DATA (Alpha Only) | |
| \$GET_USER_CAPABILITY (Alpha Only) | |
| \$GOTO_UNWIND (Alpha Only) | |
| \$GRANTID | |
| \$HASH_PASSWORD | SYS2-36 |
| \$HIBER | SYS2-39 |
| \$ICC_ACCEPT | SYS2-41 |
| \$ICC_CLOSE_ASSOC | SYS2-44 |
| \$ICC_CONNECT | SYS2-46 |
| \$ICC_CONNECTW | SYS2-51 |
| \$ICC_DISCONNECT | SYS2-52 |
| \$ICC_DISCONNECTW | SYS2-55 |
| \$ICC_OPEN_ASSOC | SYS2-56 |
| \$ICC_RECEIVE | SYS2-63 |
| \$ICC_RECEIVEW | SYS2-66 |
| \$ICC_REJECT | SYS2-67 |
| \$ICC_REPLY | SYS2-69 |
| \$ICC_REPLYW | SYS2–72 |
| \$ICC_TRANSCEIVE | SYS2-73 |
| \$ICC_TRANSCEIVEW | SYS2-77 |
| \$ICC_TRANSMIT | |
| \$ICC_TRANSMITW | SYS2-81 |
| \$IDTOASC | |
| <pre>\$IEEE_SET_FP_CONTROL (Alpha Only)</pre> | |
| \$INIT_SYS_ALIGN_FAULT_REPORT (Alpha Only) | |
| \$INIT_VOL | |
| \$IO_CLEANUP (Alpha Only) | |
| \$IO_FASTPATH (Alpha Only) | SYS2-106 |

| | 0)/00 400 |
|---|-------------|
| \$IO_FASTPATHW (Alpha Only) | |
| \$IO_PERFORM (Alpha Only) | |
| \$IO_PERFORMW (Alpha Only) | |
| \$IO_SETUP (Alpha Only) | . SYS2–113 |
| \$LCKPAG | . SYS2–116 |
| \$LCKPAG_64 (Alpha Only) | . SYS2–119 |
| \$LKWSET | |
| \$LKWSET_64 (Alpha Only) | . SYS2–125 |
| \$MGBLSC | |
| \$MGBLSC_64 (Alpha Only) | |
| \$MGBLSC_GPFN_64 (Alpha Only) | |
| | |
| \$MOD_HOLDER | |
| \$MOD_IDENT | |
| \$MOUNT | |
| \$MTACCESS | . SYS2–171 |
| \$NUMTIM | . SYS2–174 |
| \$NUMUTC | . SYS2–176 |
| \$PARSE_ACL | . SYS2–178 |
| \$PERM_DIS_ALIGN_FAULT_REPORT (Alpha Only) | . SYS2–181 |
| \$PERM_REPORT_ALIGN_FAULT (Alpha Only) | |
| \$PERSONA_ASSUME (VAX Only) | |
| \$PERSONA_ASSUME (Alpha Only) | |
| \$PERSONA_CLONE (Alpha Only) | |
| | |
| \$PERSONA_CREATE (VAX Only) \$PERSONA_CREATE (VAX Only) | |
| \$PERSONA_CREATE (Alpha Only) | |
| \$PERSONA_CREATE_EXTENSION (Alpha Only) | |
| \$PERSONA_DELEGATE (Alpha Only) | . SYS2–200 |
| \$PERSONA_DELETE | . SYS2–202 |
| \$PERSONA_DELETE_EXTENSION (Alpha Only) | . SYS2–203 |
| \$PERSONA_EXTENSION_LOOKUP (Alpha Only) | . SYS2–205 |
| \$PERSONA_FIND (Alpha Only) | |
| \$PERSONA_MODIFY (Alpha Only) | |
| \$PERSONA_QUERY (Alpha Only) | |
| \$PERSONA_RESERVE (Alpha Only) | |
| \$PROCESS_AFFINITY (Alpha Only) | |
| \$PROCESS_CAPABILITIES (Alpha Only) | |
| | |
| \$PROCESS_SCAN | |
| \$PURGWS | |
| \$PURGE_WS (Alpha Only) | |
| \$PUTMSG | |
| \$QIO | |
| \$QIOW | . SYS2–263 |
| \$READEF | . SYS2–264 |
| \$REGISTRY (Alpha Only) | . SYS2–266 |
| \$REGISTRYW (Alpha Only) | |
| \$RELEASE_GALAXY_LOCK (Alpha Only) | |
| \$RELEASE_VP (VAX Only) | |
| | . 51 62 200 |

| \$REM_HOLDERSY | |
|---|----------------|
| \$REM_IDENTSY | ′S2–296 |
| \$RESCHED | |
| \$RESTORE_VP_EXCEPTION (VAX Only) | ′S2–299 |
| \$RESTORE_VP_STATE (VAX Only) | |
| \$RESUME | |
| \$REVOKID | |
| | |
| \$RMSRUNDWN | |
| \$SAVE_VP_EXCEPTION (VAX Only) | |
| \$SCAN_INTRUSIONSY | |
| \$SCHDWK | ′S2–318 |
| \$SCHEDSY | ′S2–321 |
| \$SETASTSY | ′S2–326 |
| \$SETCLUEVTSY | ′S2–327 |
| \$SETDDIR | ′S2–330 |
| \$SETDFPROTSY | (S2-332 |
| \$SETEF | |
| \$SETEXV | |
| \$SETIME | |
| | |
| \$SETIMR | |
| \$SETPRA | |
| \$SETPRISY | |
| \$SETPRNSY | ′S2–348 |
| \$SETPRT | ′S2–349 |
| \$SETPRT_64 (Alpha Only)SY | ′S2–352 |
| \$SETPRV | ′S2–355 |
| \$SETRWM | ′S2–359 |
| \$SETSHLVSY | |
| \$SETSTK | |
| \$SETSWM | |
| | |
| \$SETUAI | |
| \$SETUP_AVOID_PREEMPTSY | |
| \$SET_DEVICE | |
| \$SET_DEVICEWSY | |
| \$SET_IMPLICIT_AFFINITY (Alpha Only)SY | ′S2–386 |
| \$SET_PROCESS_PROPERTIESW (Alpha Only)SY | /S2–390 |
| \$SET_RESOURCE_DOMAINSY | ′S2–392 |
| \$SET_SECURITYSY | ′S2–397 |
| \$SET_SYSTEM_EVENT (Alpha Only)SY | |
| \$SHOW_INTRUSION | |
| \$SIGNAL_ARRAY_64 | |
| | |
| \$SNDERR | |
| \$SNDJBCSY | |
| \$SNDJBCWSY | |
| \$SNDOPRSY | |
| \$START_ALIGN_FAULT_REPORT (Alpha Only)SY | ′S2–487 |
| \$START_TRANSSY | ′S2–491 |
| | |

| \$START_TRANSWSY | |
|--|-----------------|
| \$STOP_ALIGN_FAULT_REPORT (Alpha Only)SY | (S2–497 |
| \$STOP_SYS_ALIGN_FAULT_REPORT (Alpha Only)SY | ′S2–498 |
| \$SUBSYSTEMSY | ′S2–499 |
| \$SUSPNDSY | /S2–501 |
| \$SYNCHSY | ′S2–504 |
| \$TIMCONSY | /S2–506 |
| \$TRNLNM | /S2–508 |
| \$TSTCLUEVTSY | /S2– 515 |
| \$ULKPAGSY | (S2–517 |
| \$ULKPAG_64 (Alpha Only) SY | ′S2– 519 |
| \$ULWSETSY | (S2–522 |
| \$ULWSET_64 (Alpha Only) SY | ′ S2–524 |
| \$UNWIND | (S2–527 |
| \$UPDSECSY | ′S2–529 |
| \$UPDSECW | ′ S2–534 |
| \$UPDSEC_64 (Alpha Only)SY | (S2– 535 |
| \$UPDSEC_64W (Alpha Only) SY | ′ S2–540 |
| \$VERIFY_PROXYSY | ′S2–541 |
| \$WAITFR | /S2– 546 |
| \$WAKESY | ′S2–548 |
| \$WFLAND | |
| \$WFLORSY | (S2–552 |

A Obsolete Services

Index

Tables

| SYS2–1 | Region Summary Buffer Format SYS2–15 |
|--------|---|
| SYS2–2 | Format of the IEEE Floating-Point Control Register (Alpha Only) SYS2-86 |
| SYS2–3 | Flags Used with \$PROCESS_SCANSYS2-240 |
| SYS2-4 | Valid Function CodesSYS2-270 |
| SYS2–5 | Item Code SummarySYS2–280 |
| SYS2–6 | CPU Time Limit Decision Table |
| SYS2–7 | Working Set Decision TableSYS2-460 |
| | |

Preface

Intended Audience

This manual is intended for system and application programmers who want to call system services.

System Services Support for OpenVMS Alpha 64-Bit Addressing

As of Version 7.0, the OpenVMS Alpha operating system provides support for 64-bit virtual memory addresses. This support makes the 64-bit virtual address space defined by the Alpha architecture available to the OpenVMS Alpha operating system and to application programs. In the 64-bit virtual address space, both process-private and system virtual address space extend beyond 2 GB. By using 64-bit address features, programmers can create images that map and access data beyond the previous limits of 32-bit virtual addresses.

New OpenVMS system services are available, and many existing services have been enhanced to manage 64-bit address space. The system services descriptions in this manual indicate the services that accept 64-bit addresses. A list of the OpenVMS system services that accept 64-bit addresses is available in the *OpenVMS Programming Concepts Manual*.

The following section briefly describes how 64-bit addressing support affects OpenVMS system services. For complete information about OpenVMS Alpha 64-bit addressing features, refer to the *OpenVMS Programming Concepts Manual*.

64-Bit System Services Terminology

32-Bit System Service

A 32-bit system service only supports 32-bit addresses on any of its arguments that specify addresses. If passed by value on OpenVMS Alpha, a 32-bit virtual address is actually a 64-bit address that is sign-extended from 32 bits.

64-Bit Friendly Interface

A 64-bit friendly interface can be called with all 64-bit addresses. A 32-bit system service interface is 64-bit friendly if, without a change in the interface, it needs no modification to handle 64-bit addresses. The internal code that implements the system service might need modification, but the system service interface will not.

64-Bit System Service

A 64-bit system service is defined to accept all address arguments as 64-bit addresses (not necessarily 32-bit sign-extended values). A 64-bit system service also uses the entire 64 bits of all virtual addresses passed to it.

_ Use of the _64 Suffix .

The 64-bit system services include the **_64** suffix for services that accept 64-bit addresses by reference. For promoted services, this suffix

distinguishes the 64-bit capable version from its 32-bit counterpart. For new services, it is a visible reminder that a 64-bit-wide address cell will be read/written.

Sign-Extension Checking

The OpenVMS system services that do not support 64-bit addresses and all userwritten system services that are not explicitly enhanced to accept 64-bit addresses receive sign-extension checking. Any argument passed to these services that is not properly sign-extended causes the error status SS\$_ARG_GTR_32_BITS to be returned.

Document Structure

The *OpenVMS System Services Reference Manual* is a two-part manual. The first part contains information on A through \$GETUAI; the second part contains information on \$GETUTC through Z.

Related Documents

The *OpenVMS Programming Concepts Manual* contains useful information for anyone who wants to call system services.

High-level language programmers can find additional information about calling system services in the language reference manual and language user's guide provided with the OpenVMS language.

The following documents might also be useful:

- OpenVMS Programming Concepts Manual
- Guide to OpenVMS File Applications
- OpenVMS Guide to System Security
- DECnet-Plus for OpenVMS Introduction and User's Guide
- OpenVMS Record Management Services Reference Manual
- OpenVMS I/O User's Reference Manual
- OpenVMS Alpha Guide to Upgrading Privileged-Code Applications

For a complete list and description of the manuals in the OpenVMS document set, refer to the *OpenVMS Version 7.3 New Features and Documentation Overview*.

For additional information about the Compaq *OpenVMS* products and services, access the Compaq website at the following location:

http://www.openvms.compaq.com/

Reader's Comments

Compaq welcomes your comments on this manual. Please send comments to either of the following addresses:

Internet openvmsdoc@compaq.com

| Compaq Computer Corporation | 1 |
|-----------------------------|------------|
| OSSG Documentation Group, Z | ZKO3-4/U08 |
| 110 Spit Brook Rd. | |
| Nashua, NH 03062-2698 | |

How To Order Additional Documentation

Mail

Visit the following World Wide Web address for information on how to order additional documentation:

http://www.openvms.compaq.com/

If you need help deciding which documentation best meets your needs, call 800-282-6672.

Conventions

In this manual, any reference to OpenVMS is synonymous with Compaq OpenVMS.

VMScluster systems are now referred to as OpenVMS Cluster systems. Unless otherwise specified, references to OpenVMS Clusters or clusters in this document are synonymous with VMSclusters.

In this manual, every use of DECwindows and DECwindows Motif refers to Compaq DECwindows Motif for OpenVMS software.

The following conventions are also used in this manual:

| Ctrl/x | A sequence such as Ctrl/ <i>x</i> indicates that you must hold down the key labeled Ctrl while you press another key or a pointing device button. |
|--------|---|
| PF1 x | A sequence such as PF1 x indicates that you must first press and release the key labeled PF1 and then press and release another key or a pointing device button. |
| Return | In examples, a key name enclosed in a box indicates that you press a key on the keyboard. (In text, a key name is not enclosed in a box.) |
| | In the HTML version of this document, this convention appears as brackets, rather than a box. |
| | A horizontal ellipsis in examples indicate one of the following possibilities: |
| | Additional optional arguments in a statement have been omitted. |
| | • The preceding item or items can be repeated one or more times. |
| | • Additional parameters, values, or other information can be entered. |
| | A vertical ellipsis indicates the omission of items from a code example or command format; the items are omitted because they are not important to the topic being discussed. |
| () | In command format descriptions, parentheses indicate that you must enclose the options in parentheses if you choose more than one. |

| [] | In the <i>OpenVMS System Services Reference Manual</i> , brackets generally indicate default arguments. If an argument is optional, it is specified as such in the argument text. |
|----------------|---|
| [] | In command format descriptions, vertical bars separating items inside brackets indicate that you choose one, none, or more than one of the options. |
| {} | In command format descriptions, braces indicate required elements; you must choose one of the options listed. |
| bold text | This text style represents the introduction of a new term or the name of an argument, an attribute, or a reason. |
| italic text | Italic text indicates important information, complete titles of manuals, or variables. Variables include information that varies in system output (Internal error <i>number</i>), in command lines (/PRODUCER= <i>name</i>), and in command parameters in text (where <i>dd</i> represents the predefined code for the device type). |
| UPPERCASE TEXT | Uppercase text indicates a command, the name of a routine, the name of a file, or the abbreviation for a system privilege. |
| Monospace text | Monospace type indicates code examples and interactive screen displays. |
| | In the C programming language, monospace type identifies the following elements: keywords, the names of independently compiled external functions and files, syntax summaries, and references to variables or identifiers introduced in an example. |
| - | A hyphen at the end of a command format description, command line, or code line indicates that the command or statement continues on the following line. |
| numbers | All numbers in text are assumed to be decimal unless otherwise noted. Nondecimal radixes—binary, octal, or hexadecimal—are explicitly indicated. |

System Service Descriptions

System services provide basic operating system functions, interprocess communication, and various control resources.

Condition values returned by system services indicate not only whether the service completed successfully, but can also provide other information. While the usual condition value indicating success is SS\$_NORMAL, other values are also defined. For example, the condition value SS\$_BUFFEROVERF, which is returned when a character string returned by a service is longer than the buffer provided to receive it, is a success code, but it also provides additional information.

Warning returns and some error returns indicate that the service might have performed some, but not all, of the requested function.

The particular condition values that each service can return are described in the Condition Values Returned section of each individual service description.

Returns

| OpenVMS usage: | cond_value |
|----------------|---------------------|
| type: | longword (unsigned) |
| access: | write only |
| mechanism: | by value |

Longword condition value. All system services (except \$EXIT) return by immediate value a condition value in R0.

\$GETUTC Get UTC Time

Returns the current time in 128-bit UTC format.

On Alpha systems, this service accepts 64-bit addresses.

Format

SYS\$GETUTC utcadr

C Prototype

int sys\$getutc (unsigned int *utcadr [4]);

Arguments

| utcadr | |
|----------------|------------------------------------|
| OpenVMS usage: | coordinated universal time |
| type: | utc_date_time |
| access: | write only |
| mechanism: | by 32- or 64-bit reference (Alpha) |
| | by 32-bit reference (VAX) |

The 128-bit time value to be returned.

Description

The Get UTC Time service returns the current system time in 128-bit UTC format. System time is updated every 10 milliseconds.

On Alpha systems, the frequency at which system time is updated varies, depending on the clock frequency of the Alpha processor.

Required Access or Privileges

None

Required Quota

None

Related Services \$ASCUTC, \$BINUTC, \$NUMUTC, \$TIMCON

Condition Values Returned

| SS\$_NORMAL | The service completed successfully. |
|-------------|--|
| SS\$_ACCVIO | The argument was not accessible for write in the |
| | mode of the caller. |

\$GET_ALIGN_FAULT_DATA (Alpha Only) Get Alignment Fault Data

On Alpha systems, obtains data from the user image alignment fault buffer if buffered user alignment fault data reporting has been enabled.

This service accepts 64-bit addresses.

Format

SYS\$GET_ALIGN_FAULT_DATA buffer ,buffer_size ,return_size

C Prototype

int sys\$get_align_fault_data (void *buffer, int buffer_size, int *return_size);

Arguments

| buffer | |
|----------------|----------------------------|
| OpenVMS usage: | address |
| type: | longword (unsigned) |
| access: | read/write |
| mechanism: | by 32- or 64-bit reference |

The user buffer in which the alignment fault data is to be stored. The **buffer** is the 32- or 64-bit address of this user buffer.

buffer_size

| OpenVMS usage: | byte count |
|----------------|-------------------|
| type: | longword (signed) |
| access: | read |
| mechanism: | by value |

The size, in bytes, of the buffer specified by the **buffer** argument.

return_size

| OpenVMS usage: | longword_signed |
|----------------|----------------------------|
| type: | longword (signed) |
| access: | write |
| mechanism: | by 32- or 64-bit reference |

The amount of data, in bytes, stored in the buffer. The **return_size** argument is the 32- or 64-bit address of a naturally aligned longword into which the service returns the size of the buffer. The **return_size** is set to 0 if there is no data in the buffer.

Description

The Get Alignment Fault Data service obtains data from the user image alignment fault buffer if buffered user alignment fault data reporting has been enabled.

When buffered user alignment fault data reporting is enabled, the operating system writes each alignment fault into a user-defined buffer. The user must poll this buffer periodically to read the data.

The user must call the \$START_ALIGN_FAULT_REPORT service to enable buffered user alignment fault data reporting.

For more information about buffered user alignment fault data reporting, see the \$START_ALIGN_FAULT_REPORT system service.

Required Access or Privileges None

_ .

Required Quota

None

Related Services

\$GET_SYS_ALIGN_FAULT_DATA, \$INIT_SYS_ALIGN_FAULT_REPORT, \$PERM_DIS_ALIGN_FAULT_REPORT, \$PERM_REPORT_ALIGN_FAULT, \$START_ALIGN_FAULT_REPORT, \$STOP_ALIGN_FAULT_REPORT, \$STOP_ SYS_ALIGN_FAULT_REPORT

Condition Values Returned

| SS\$_NORMAL | The service completed successfully. |
|----------------------|---|
| SS\$_ACCVIO | The buffer named in the buffer argument is not accessible. |
| SS\$_AFR_NOT_ENABLED | Alignment fault reporting has not been enabled. |
| SS\$_BADPARAM | The buffer size is smaller than the minimum defined by the AFR\$K_USER_LENGTH symbol. |

\$GET_ARITH_EXCEPTION (Alpha Only) Get Arithmetic Exception Information

On Alpha systems, returns information about the exception context for a given arithmetic exception.

Format

SYS\$GET_ARITH_EXCEPTION sigarg ,mcharg ,buffer

C Prototype

int sys\$get_arith_exception (void *sigarg, void *mcharg, void *buffer);

Arguments

| sigarg | |
|----------------|------------------------|
| OpenVMS usage: | signal array |
| type: | vector_longword_signed |
| access: | read only |
| mechanism: | by reference |

Address of the signal array for the given arithmetic exception.

mcharg

| OpenVMS usage: | mech array |
|----------------|--------------------------|
| type: | vector_quadword_unsigned |
| access: | read only |
| mechanism: | by reference |

Address of the mechanism array for the given arithmetic exception.

buffer

| OpenVMS usage: | vector_quadword |
|----------------|--------------------------|
| type: | vector_quadword_unsigned |
| access: | write only |
| mechanism: | by descriptor |

Four-quadword buffer to receive additional exception context. The **buffer** argument is the address of a descriptor that points to this buffer.

Description

The Get Arithmetic Exception Information service returns, to the buffer specified by the **buffer** argument, the following information for a given arithmetic exception in an array of quadwords:

- First quadword, the PC of the triggering instruction in the trap shadow
- Second quadword, a copy of the triggering instruction
- Third quadword, the exception summary
- Fourth quadword, the register write mask

System Service Descriptions \$GET_ARITH_EXCEPTION (Alpha Only)

Required Access or Privilege None Required Quota None

Condition Values Returned

SS\$_NORMAL SS\$_ACCVIO SS\$_BADBUFLEN The service completed successfully. The specified buffer cannot be written. The specified buffer length is invalid or out of range.

\$GET_GALAXY_LOCK_INFO (Alpha Only) Get OpenVMS Galaxy Lock Information

Returns "interesting" fields from the specified lock.

Note that this system service is supported only in an OpenVMS Alpha Galaxy environment. For more information about programming with OpenVMS Galaxy system services, refer to the *OpenVMS Alpha Partitioning and Galaxy Guide*.

Format

SYS\$GET_GALAXY_LOCK_INFO handle ,name ,timeout ,size ,ipl ,rank ,flags [,name_length]

C Prototype

int sys\$get_galaxy_lock_info (unsigned __int64 lock_handle, char *name, unsigned int *timeout, unsigned int *size, unsigned int *ipl, unsigned int *rank, unsigned short int *flags unsigned short int *name_length);

Arguments

| handle | |
|----------------|----------------------------|
| OpenVMS usage: | handle for the galaxy lock |
| type: | quadword (unsigned) |
| access: | read |
| mechanism: | input by value |

The 64-bit lock handle that identifies the lock on which to return information. This value is returned by SYS\$CREATE_GALAXY_LOCK.

name

| OpenVMS usage: | address |
|----------------|------------------------|
| type: | zero-terminated string |
| access: | write |
| mechanism: | output by reference |

Pointer to a buffer. This buffer must be large enough to receive the name of the lock. Locks names are zero-terminated strings with a maximum size of 16 bytes.

timeout

| OpenVMS usage: | address |
|----------------|---------------------|
| type: | longword (unsigned) |
| access: | write |
| mechanism: | output by reference |

Pointer to a longword. The value returned is the timeout value of the lock.

| size | |
|----------------|---------------------|
| OpenVMS usage: | address |
| type: | longword (unsigned) |
| access: | write |
| mechanism: | output by reference |

Pointer to a longword. The value returned is the size of the lock in bytes.

System Service Descriptions \$GET_GALAXY_LOCK_INFO (Alpha Only)

iplOpenVMS usage:addresstype:longword (unsigned)access:writemechanism:output by reference

Pointer to a longword. The value returned is the IPL of the lock.

rank

| OpenVMS usage: | address |
|----------------|---------------------|
| type: | longword (unsigned) |
| access: | write |
| mechanism: | output by reference |

Pointer to a longword. The value returned is the rank of the lock.

flags

| OpenVMS usage: | address |
|----------------|---------------------|
| type: | word (unsigned) |
| access: | write |
| mechanism: | output by reference |

Pointer to a word. The value returned is the word mask of lock flags.

name_length

| OpenVMS usage: | address |
|----------------|---------------------|
| type: | word (unsigned) |
| access: | write |
| mechanism: | output by reference |

Length of the string returned in the **name** argument.

Description

This service returns all "interesting" fields from the specified lock. See the \$CREATE_GALAXY_LOCK service for detailed information regarding these values.

Required Access or Privileges

Read access to lock.

Required Quota

None

Related Services

\$ACQUIRE_GALAXY_LOCK, \$CREATE_GALAXY_LOCK, \$CREATE_GALAXY_LOCK_TABLE, \$DELETE_GALAXY_LOCK, \$DELETE_GALAXY_LOCK_TABLE, \$GET_GALAXY_LOCK_SIZE, \$RELEASE_GALAXY_LOCK

Condition Values Returned

| SS\$_NORMAL | Normal completion. |
|----------------|---------------------|
| SS\$_IVLOCKID | Invalid lock id. |
| SS\$_IVLOCKTBL | Invalid lock table. |

\$GET_GALAXY_LOCK_SIZE (Alpha Only) Get OpenVMS Galaxy Lock Size

Returns the minimum and maximum size of an OpenVMS Galaxy lock.

Note that this system service is supported only in an OpenVMS Alpha Galaxy environment.

For more information about programming with OpenVMS Galaxy system services, refer to the *OpenVMS Alpha Partitioning and Galaxy Guide*.

Format

SYS\$GET_GALAXY_LOCK_SIZE min_size ,max_size

C Prototype

int sys\$get_galaxy_lock_size (unsigned int *min_size, unsigned int *max_size);

Arguments

| min_size | |
|----------------|---------------------|
| OpenVMS usage: | address |
| type: | longword (unsigned) |
| access: | write |
| mechanism: | output by reference |

Pointer to a longword. The value returned is minimum legal size of a galaxy lock structure.

| max_size | |
|----------------|---------------------|
| OpenVMS usage: | address |
| type: | longword (unsigned) |
| access: | write |
| mechanism: | output by reference |

Pointer to a longword. The value returned is maximum legal size of a galaxy lock structure.

Description

This service returns the minimum and maximum size of an OpenVMS Galaxy lock. If a lock is created with the maximum size, the locking services will record acquire and release information in the lock.

The lock sizes can be used to determine the value of the **section_size** parameter to the \$CREATE_GALAXY_LOCK_TABLE service.

Required Access or Privileges

Read access to lock.

Required Quota None

System Service Descriptions \$GET_GALAXY_LOCK_SIZE (Alpha Only)

Related Services

\$ACQUIRE_GALAXY_LOCK, \$CREATE_GALAXY_LOCK, \$CREATE_GALAXY_LOCK_TABLE, \$DELETE_GALAXY_LOCK, \$DELETE_GALAXY_LOCK_TABLE, \$GET_GALAXY_LOCK_INFO, \$RELEASE_GALAXY_LOCK

Condition Values Returned

SS\$_NORMAL

Normal completion.

\$GET_REGION_INFO (Alpha Only) Get Information About a Specified Virtual Region

On Alpha systems, gets information about a specified virtual region. This service accepts 64-bit addresses.

Format

SYS\$GET_REGION_INFO function_code ,region_id_64 ,start_va_64 ,nullarg ,buffer_length ,buffer_address_64 ,return_length_64

C Prototype

int sys\$get_region_info (unsigned int function_code, struct _generic_64 *region_id_64, void *start_va_64, void *reserved, unsigned int buffer_length, void *buffer_address_64, unsigned int *return_length_64);

Arguments

function_code

| OpenVMS usage: | function code |
|----------------|---------------------|
| type: | longword (unsigned) |
| access: | read only |
| mechanism: | by value |

Function code specifying how the information you are requesting should be looked up. All function codes return region summary information in the return buffer in the format of the Region Summary Buffer. The Region Summary Buffer format is shown in the table in the **buffer_address_64** argument.

If less buffer space is specified than the length of the Region Summary Buffer, only the amount of information requested is returned. If more buffer space is specified than the length of the Region Summary Buffer, the service will fill in the buffer. The return length will reflect the amount of useful information written to the buffer, the size of the Region Summary Buffer.

The file VADEF.H in SYS\$STARLET_C.TLB and the \$VADEF macro in STARLET.MLB define a symbolic name for each function code.

The following function codes are defined:

| Symbolic Name | Description |
|-------------------|--|
| VA\$_REGSUM_BY_ID | Return the region summary information for the region whose ID is specified in the region_id_64 argument. |
| VA\$_REGSUM_BY_VA | Return the region summary information for the region that contains the virtual address specified in the start_va_64 argument. |

| Symbolic Name | Description |
|------------------------|---|
| VA\$_NEXT_REGSUM_BY_VA | Return the region summary information for the region containing the starting address. If the starting address is not in a region, return the region summary information for the next region with a starting address higher than the specified address. |
| | Note: For the VA\$_NEXT_REGSUM_BY_VA function, OpenVMS checks for a start_va_64 argument in the inaccessible address range in P2 space. If it finds one, OpenVMS adjusts the address to account for the discontinuity. For more information about the layout of the 64-bit virtual address space, refer to the OpenVMS Programming Concepts Manual. |
| | This function code can be used for wildcard operations. See the description of the start_va_64 argument for information on how to program a wildcard operation on regions. |

region_id_64

| OpenVMS usage: | region identifier |
|----------------|----------------------------|
| type: | quadword (unsigned) |
| access: | read only |
| mechanism: | by 32- or 64-bit reference |

The region ID associated with the region about which information is requested. This argument is read only if the function code VA\$_REGSUM_BY_ID is specified.

The file VADEF.H in SYS\$STARLET_C.TLB and the \$VADEF macro in STARLET.MLB define a symbolic name for each of the three default regions in P0, P1, and P2 space.

The following region IDs are defined:

| Symbol | Region | |
|----------|-----------------------|--|
| VA\$C_P0 | Program region | |
| VA\$C_P1 | Control region | |
| VA\$C_P2 | 64-bit program region | |

Other region IDs, as returned by the \$CREATE_REGION_64 service, can be specified.

start_va_64

| OpenVMS usage: | input address |
|----------------|------------------|
| type: | quadword address |
| access: | read only |
| mechanism: | by value |

Virtual address associated with region about which information is requested. This argument is read only if the **function_code** argument is VA\$_REGSUM_BY_VA or VA\$_NEXT_REGSUM_BY_VA.

If the **function_code** argument is VA\$_REGSUM_BY_VA, this argument is a virtual address within the region about which you are requesting information.

To perform a wildcard search on all regions, specify VA\$_NEXT_REGSUM_BY_ VA as the function code and begin with the **start_va_64** argument specified as -1. For subsequent calls, specify **start_va_64** as the sum of the previous region's start address and length. Call the \$GET_REGION_INFO service in a loop until the condition SS\$_NOMOREREG is returned.

_ Note _

Before performing the lookup function, OpenVMS sign-extends the 64-bit starting address so that it represents a properly formed virtual address for the CPU.

nullarg

| OpenVMS usage: | null_arg |
|----------------|---------------------|
| type: | longword (unsigned) |
| access: | read only |
| mechanism: | by value |

Placeholding argument reserved to Compaq.

buffer_length

| OpenVMS usage: | longword_unsigned |
|----------------|---------------------|
| type: | longword (unsigned) |
| access: | read only |
| mechanism: | by value |

Length of the buffer into which information is returned.

buffer_address_64

| OpenVMS usage: | varying_arg |
|----------------|----------------------------|
| type: | unspecified |
| access: | write only |
| mechanism: | by 32- or 64-bit reference |

The 32- or 64-bit virtual address of a quadword-aligned buffer into which to return information if the **buffer_length** argument is nonzero.

This argument is ignored if the **buffer_length** argument is zero.

Table SYS2-1 shows the format of the Region Summary Buffer:

| Field name | Meaning | Field Size (Bytes) | Field Offset (Decimal) |
|----------------------|---|-----------------------|------------------------------|
| VA\$L_FLAGS | Flags used when region was created | 4 | 8 |
| VA\$L_REGION_PROTECT | Create and owner mode of region | 4 | 12 |
| VA\$Q_REGION_ID | Region identifier | 8 | 0 |
| VA\$PQ_START_VA | Starting (lowest) virtual address of region | 8 | 16 |
| VA\$Q_REGION_SIZE | Total length of region | 8 | 24 |
| VA\$PQ_FIRST_FREE_VA | First free virtual address in region | 8 | 32 |
| VA\$C_REGSUM_LENGTH | Length of Region Summary Buffer | constant | 40 |

Table SYS2–1 Region Summary Buffer Format

The file VADEF.H in SYS\$STARLET_C.TLB and the \$VADEF MACRO in STARLET.MLB define the REGSUM structure.

return_length_64

| OpenVMS usage: | longword_unsigned |
|----------------|----------------------------|
| type: | longword (unsigned) |
| access: | write only |
| mechanism: | by 32- or 64-bit reference |

The 32- or 64-bit virtual address of a naturally aligned longword into which the service returns the length of the information in bytes.

Description

The Get Information About a Specified Virtual Region service is a kernel mode service that can be called from any mode. This service gets the requested information about the specified region or the next region in a wildcard search. If the returned value of this service is not a successful condition value, a value *cannot* be returned in the memory locations pointed to by the **buffer_address_64** or **return_length_64** arguments.

Required Privileges

None

Required Quota

None

Related Services \$CREATE_REGION_64, \$DELETE_REGION_64

Condition Values Returned

| SS\$_NORMAL | The service completed successfully. |
|-------------|--|
| SS\$_ACCVIO | The buffer_address_64 argument or the |
| | return_length_64 argument cannot be written |
| | by the caller. |

| SS\$_BADPARAM | Unrecognized function code. |
|------------------|--|
| SS\$_IVREGID | Invalid region ID specified in conjunction with the VA\$_REGSUM_BY_ID function code. |
| SS\$_NOMOREREG | No region at a higher address than specified in the start_va_64 argument, which was specified in conjunction with the wildcard function code VA\$_NEXT_REGSUM_BY_VA. |
| SS\$_PAGNOTINREG | The value specified in the start_va_64 argument is not within a region and was specified in conjunction with the function code VA\$_REGSUM_BY_VA. |

\$GET_SECURITY Get Security Characteristics

Retrieves the security characteristics of an object.

Format

SYS\$GET_SECURITY [clsnam] ,[objnam] ,[objhan] ,[flags] ,[itmlst] ,[contxt] ,[acmode]

C Prototype

int sys\$get_security (void *clsnam, void *objnam, unsigned int *objhan, unsigned int flags, void *itmlst, unsigned int *contxt, unsigned int *acmode);

Arguments

clsnam

| OpenVMS usage: | char_string |
|----------------|-----------------------------|
| type: | character-coded text string |
| access: | read only |
| mechanism: | by descriptor |

Name of the object class. The **clsnam** argument is the address of a descriptor pointing to a string containing the name of the object class.

The following is a list of protected object class names:

CAPABILITY COMMON_EVENT_CLUSTER DEVICE FILE GLXSYS_GLOBAL_SECTION GLXGRP_GLOBAL_SECTION GROUP_GLOBAL_SECTION ICC_ASSOCIATION LOGICAL_NAME_TABLE QUEUE RESOURCE_DOMAIN SECURITY_CLASS SYSTEM_GLOBAL_SECTION VOLUME

objnam

| OpenVMS usage: | char_string |
|----------------|-----------------------------|
| type: | character-coded text string |
| access: | read only |
| mechanism: | by descriptor |

Name of the protected object whose associated security profile is going to be retrieved. The **objnam** argument is the address of a descriptor pointing to a string containing the name of the protected object.

The format of an object name is class specific. The following table lists object names and describes their formats:

| Object Class | Object Name Format |
|-----------------------|--|
| CAPABILITY | A character string. Currently, the only capability object is VECTOR. |
| COMMON_EVENT_CLUSTER | Name of the event flag cluster, as defined in the Associate Common Event Flag Cluster (\$ASCEFC) system service. |
| DEVICE | Standard device specification, described in the <i>OpenVMS User's Manual</i> . |
| FILE | Standard file specification, described in the <i>OpenVMS User's Manual</i> . |
| GROUP_GLOBAL_SECTION | Section name, as defined in the Create and Map Section (\$CRMPSC) system service. |
| ICC_ASSOCIATION | ICC security object name <i>node::association_name</i> . The special node name, ICCS::, refers to entries in the clusterwide registry. For registry entries, the <i>Access</i> Access Type does not apply. |
| LOGICAL_NAME_TABLE | Table name, as defined in the Create Logical Name Table (\$CRELNT) system service. |
| QUEUE | Standard queue name, as described in the Send to Job Controller (\$SNDJBC) system service. |
| RESOURCE_DOMAIN | An identifier or octal string enclosed in brackets. |
| SECURITY_CLASS | Any class name shown in column 1, or a class name followed by a period (.) and the template name. Use the DCL command SHOW SECURITY to display possible template names. |
| SYSTEM_GLOBAL_SECTION | Section name, as defined in the Create and Map Section (\$CRMPSC) system service. |
| VOLUME | Volume name or name of the device on which the volume is mounted. |

objhan

| OpenVMS usage: | object_handle |
|----------------|---------------------|
| type: | longword (unsigned) |
| access: | read only |
| mechanism: | by reference |

Data structure identifying the object whose associated characteristics are going to be retrieved. The **objhan** argument is an address of a longword containing the object handle. You can use the **objhan** argument as an alternative to the **objnam** argument; for example, channel number clearly specifies the file open on the channel and can serve as an object handle.

The following table shows the format of the object classes:

| Object Class | Object Handle Format |
|----------------------|----------------------------|
| COMMON_EVENT_CLUSTER | Event flag number |
| DEVICE | Channel number |
| FILE | Channel number |
| RESOURCE_DOMAIN | Resource domain identifier |
| VOLUME | Channel number |

flags

| OpenVMS usage: | flags |
|----------------|---------------|
| type: | mask_longword |
| access: | read only |
| mechanism: | by value |

Mask specifying processing options. The **flags** argument is a longword bit vector wherein a bit, when set, specifies the processing option. The **flags** argument requires the **contxt** argument.

The following table describes each flag:

| Symbolic Name | Description |
|---------------|---|
| OSS\$M_RELCTX | Release the context structure at the completion of this request. |
| OSS\$M_WLOCK | Maintain a write lock on the security profile at the completion of this request. \$GET_SECURITY ignores the flag if the context has already been established. |

These symbolic names are defined in the \$OSSDEF macro. You construct the **flags** argument by specifying the symbolic names of each flag.

itmlst

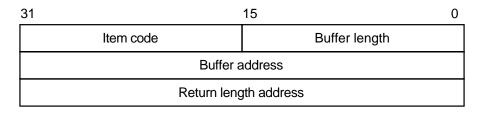
| OpenVMS usage: | item_list_3 |
|----------------|---------------------|
| type: | longword (unsigned) |
| access: | read only |
| mechanism: | by reference |

Item list specifying which information about the process or processes is to be returned. The **itmlst** argument is the address of a list of item descriptors, each of which describes an item of information. The list of item descriptors is terminated by a longword of 0.

With the item list, the user retrieves the protected object's characteristics. The user defines which security characteristics to retrieve. If this argument is not present, only the **flags** argument is processed. Without the **itmlst** argument, you can *only* manipulate the security profile lock or release **contxt** resources.

The following diagram depicts a single item descriptor:

System Service Descriptions \$GET_SECURITY



ZK-5186A-GE

The following table describes the item descriptor fields:

| Descriptor Field | Definition |
|-----------------------|---|
| Buffer length | A word containing an integer specifying the length (in bytes) of the buffer in which \$GET_SECURITY is to write the information. The length of the buffer needed depends on the item code specified in the item code field of the item descriptor. If the value of buffer length is too small, \$GET_SECURITY truncates the data. |
| Item code | A word containing a symbolic code specifying the item of information that \$GET_SECURITY is to return. The \$OSSDEF macro defines these codes. A description of each item code is given in the Item Codes section. |
| Buffer address | A longword containing the address of the buffer in which \$GET_SECURITY is to write the information. |
| Return length address | A longword containing the address of a word in which \$GET_SECURITY writes the length (in bytes) of the information it actually returns. |

contxt

| OpenVMS usage: | context |
|----------------|---------------------|
| type: | longword (unsigned) |
| access: | modify |
| mechanism: | by reference |

Value used to maintain the processing context when dealing with a single protected object across multiple \$GET_SECURITY/\$SET_SECURITY calls. Whenever the context value is nonzero, the class name, object name, or object handle arguments are disregarded. An input value of 0 indicates that a new context should be established.

Because an active context block consumes process memory, be sure to release the context block by setting the RELCTX flag when the profile processing is complete. \$GET_SECURITY sets the context argument to 0 once the context is released.

acmode

| OpenVMS usage: | access_mode |
|----------------|---------------------|
| type: | longword (unsigned) |
| access: | read only |
| mechanism: | by reference |

Access mode to be used in the object protection check. The **acmode** argument is the address of a longword containing the access mode. The **acmode** argument

defaults to kernel mode; however, the system compares **acmode** with the caller's access mode and uses the least privileged mode. The access modes are defined in the system macro \$PSLDEF library. Compaq recommends that this argument be omitted (passed as zero).

Item Codes

The following table provides a summary of item codes that are valid in an item descriptor in the **itmlst** argument. Complete descriptions of each item code are provided after the table.

| Item Identifier | Description |
|---------------------------|--|
| OSS\$_ACCESS_NAMES | Returns access bitname translation table for the class. |
| OSS\$_ACCESS_NAMES_LENGTH | Returns the size (in bytes) of the access bitname translation table. |
| OSS\$_ACL_FIND_ENTRY | Locates an access control entry (ACE). |
| OSS\$_ACL_FIND_NEXT | Positions to the next ACE. |
| OSS\$_ACL_FIND_TYPE | Locates an ACE of specified type. |
| OSS\$_ACL_GRANT_ACE | Locates an ACE that either grants or denies access. |
| OSS\$_ACL_LENGTH | Returns the length of the access control list (ACL). |
| OSS\$_ACL_POSITION_BOTTOM | Sets a marker that points to the end of the ACL. |
| OSS\$_ACL_POSITION_TOP | Sets a marker that points to the beginning of the ACL. |
| OSS\$_ACL_READ | Reads the entire ACL. |
| OSS\$_ACL_READ_ENTRY | Reads an ACE. |
| OSS\$_CLASS_NAME | Returns the full object class name. |
| OSS\$_FIRST_TEMPLATE | Returns the name of the first template profile of a Security_Class object. |
| OSS\$_NEXT_OBJECT | Returns the name of the next Security_ Class object. |
| OSS\$_NEXT_TEMPLATE | Returns the name of the next template profile of a Security_Class object. |
| OSS\$_OBJECT_NAME | Returns the name of the object. The FILE class does not return an object name. |
| OSS\$_OWNER | Returns the UIC or general identifier of the object's owner. |
| OSS\$_PROTECTION | Returns the protection code of the object. |

OSS\$_ACCESS_NAMES

Returns the access name translation table in the buffer pointed to by the buffer address field of the item descriptor.

The access name translation table is a 32-quadword vector followed by a variable section containing the access names. Each bit in the vector represents a single access type. The contents of the quadword is a string descriptor that corresponds to the ASCII bitname string. Undefined access types have zero-length names. The return length, if present, returns the length of the table.

OSS\$_ACCESS_NAMES_LENGTH

Returns the length of the access name translation table.

OSS\$_ACL_FIND_ENTRY

Locates an ACE pointed to by the buffer address. OSS\$_ACL_FIND_ENTRY sets the position within the ACL for succeeding ACL operations; for example, for a deletion or modification of the ACE. If the buffer address is 0, it returns SS\$_ACCVIO.

OSS\$_ACL_FIND_NEXT

Advances the current position to the next ACE in the ACL.

OSS\$_ACL_FIND_TYPE

Returns an ACE of a particular type if there is one in the buffer pointed to by the buffer address. OSS\$_ACL_FIND_TYPE sets the position within the ACL for succeeding ACL operations. If the buffer address is 0, it returns SS\$_ACCVIO.

OSS\$_ACL_GRANT_ACE

Returns the ACE in the object's ACL that grants or denies the user access to that object. OSS\$_ACL_GRANT_ACE returns the ACE found in the buffer pointed to by the buffer address.

OSS\$_ACL_LENGTH

Returns the size (in bytes) of the object's ACL. The buffer address field points to a longword that receives the size.

OSS\$_ACL_POSITION_BOTTOM

Sets the ACL position to point to the bottom of the ACL.

OSS\$_ACL_POSITION_TOP

Sets the ACL position to point to the top of the ACL.

OSS\$_ACL_READ

Returns the portion of the object's ACL to the buffer pointed to by the buffer address.

OSS\$_ACL_READ_ENTRY

Reads the ACE pointed to by the buffer address.

OSS\$_CLASS_NAME

Returns the full object class name.

OSS\$_FIRST_TEMPLATE

Returns the name of the first template profile for the object named in the **objnam** argument. This item code is valid only for security class objects. If the **clsnam** is not Security_Class, SS\$_INVCLSITM is returned.

OSS\$_NEXT_OBJECT

Returns the name of the next object. A return length of 0 indicates the end of the list. This item code is valid only for security class objects. If the **clsnam** is not Security_Class, SS\$_INVCLSITM is returned.

OSS\$_NEXT_TEMPLATE

Returns the name of the next template. This item code allows you to step through a list of an object's templates. A return length of 0 indicates the end of the list. This item code is valid only for security class objects. If the **clsnam** is not Security_Class, SS\$_INVCLSITM is returned.

OSS_OBJECT_NAME

Returns the name of the object.

OSS\$_OWNER

Returns the owner of the object.

OSS\$_PROTECTION

Returns the protection code of the object.

Description

The Get Security service returns information about security characteristics of a selected object. Security characteristics include such information as the protection code, the owner, and the access control list (ACL). The security management services, \$GET_SECURITY and \$SET_SECURITY, maintain a single master copy of a profile for every security object in an OpenVMS Cluster environment. They also ensure that only one process at a time can modify an object's security profile.

There are different ways of identifying which protected object \$GET_SECURITY should process:

- Whenever the **contxt** argument has a nonzero value, \$GET_SECURITY uses the context to select the object and ignores the class name, object name, and object handle.
- With some types of objects, such as a file or a device, it is possible to select an object on the basis of its **objhan** and **clsnam** values.
- If neither a nonzero **contxt** argument nor an **objhan** argument is provided, \$GET_SECURITY uses an object's class name (**clsnam**) and object name (**objnam**) to select the object.

When you call \$GET_SECURITY, the service selects the specified protected object and fetches a local copy of the object's security profile.

The context for a security management operation can be established through either \$GET_SECURITY or \$SET_SECURITY. Whenever the context is set by one service, the other service can use it, provided the necessary locks are being held. If you intend to modify the profile, you must set the write lock flag (OSS\$M_WLOCK) when you establish the context.

There are many situations in which the **contxt** argument is essential. By establishing a context for an ACL operation, for example, a caller can retain an ACL position across calls to \$GET_SECURITY so that a set of ACEs can be read and modified sequentially. A security context is released by a call to \$SET_SECURITY or \$GET_SECURITY that sets the OSS\$M_RELCTX flag. Once the context is released, the user-supplied context longword is set to 0.

Required Access or Privileges

Read or control access to the object is required.

Required Quota None

Related Services \$SET_SECURITY

Condition Values Returned

| SS\$_NORMAL | The service completed successfully. |
|----------------|--|
| SS\$_ACCVIO | The parameter cannot be read and the buffer cannot be written. |
| SS\$_BADPARAM | You specified an invalid object, attribute code, or item size. |
| SS\$_INSFARG | The clsnam and objnam arguments are not specified, the clsnam and objhan arguments are not specified, or the contxt argument is not specified. |
| SS\$_INVCLSITM | The item code that you specified is not supported for the class. |
| SS\$_NOCLASS | The named security class does not exist. |
| SS\$_OBJLOCKED | The selected object is currently write locked. |

\$GET_SYS_ALIGN_FAULT_DATA (Alpha Only) Get System Alignment Fault Data

On Alpha systems, obtains data from the system alignment fault buffer if buffered system alignment fault data reporting has been enabled.

This service accepts 64-bit addresses.

Format

SYS\$GET_SYS_ALIGN_FAULT_DATA buffer ,buffer_size ,return_size

C Prototype

int sys\$get_sys_align_fault_data (void *buffer, int buffer_size, int *return_size);

Arguments

buffer

| OpenVMS usage: | address |
|----------------|----------------------------|
| type: | longword (unsigned) |
| access: | read/write |
| mechanism: | by 32- or 64-bit reference |

The user buffer in which the alignment fault data is to be stored. The **buffer** argument is the 32- or 64-bit virtual address of this buffer.

buffer_size

| OpenVMS usage: | byte count |
|----------------|-------------------|
| type: | longword (signed) |
| access: | read |
| mechanism: | by value |

The size, in bytes, of the buffer specified by the **buffer** argument.

return_size

| OpenVMS usage: | longword_signed |
|----------------|----------------------------|
| type: | longword (signed) |
| access: | write |
| mechanism: | by 32- or 64-bit reference |

The amount of data, in bytes, stored in the buffer. The **return_size** argument is the 32- or 64-bit virtual address of a naturally aligned longword into which the service returns the amount of data, in bytes, stored in the buffer. The **return_size** argument is set to 0 if there is no data in the buffer.

Description

The Get System Alignment Fault Data service obtains data from the system alignment fault buffer if buffered system alignment fault data reporting has been enabled.

When buffered system alignment fault data reporting is enabled, the operating system writes each alignment fault into a system-allocated buffer. The user must poll this buffer periodically to read the data.

The user must call the \$INIT_SYS_ALIGN_FAULT_REPORT service to enable buffered system alignment fault data reporting. For more information, see the \$INIT_SYS_ALIGN_FAULT_REPORT service.

Required Access or Privileges

CMKRNL privilege is required.

Required Quota

None

Related Services

\$GET_ALIGN_FAULT_DATA, \$INIT_SYS_ALIGN_FAULT_REPORT, \$PERM_ DIS_ALIGN_FAULT_REPORT, \$PERM_REPORT_ALIGN_FAULT, \$START_ ALIGN_FAULT_REPORT, \$STOP_ALIGN_FAULT_REPORT, \$STOP_SYS_ ALIGN_FAULT_REPORT

Condition Values Returned

| SS\$_NORMAL | The service completed successfully. |
|----------------------|--|
| SS\$_ACCVIO | The buffer named in the buffer argument is not accessible. |
| SS\$_AFR_NOT_ENABLED | Alignment fault reporting has not been enabled. |
| SS\$_BADPARAM | The buffer size is smaller than the minimum defined by the AFR\$K_VMS_LENGTH or the AFR\$K_EXTENDED_LENGTH symbol. |

\$GET_USER_CAPABILITY (Alpha Only) Reserve a User Capability

On Alpha systems, reserves a user capability, indicating to other processes that the resource is in use.

This service accepts 64-bit addresses.

Format

SYS\$GET_USER_CAPABILITY ca

cap_num [,select_num] [,select_mask]
[,prev_mask] [,flags]

C Prototype

```
int sys$get_user_capability (*cap_num, int *select_num, struct _generic_64
*select_mask, struct _generic_64 *prev_mask, struct
_generic_64 *flags);
```

Arguments

cap_num

| OpenVMS usage: | longword |
|----------------|----------------------------|
| type: | longword (unsigned) |
| access: | read only |
| mechanism: | by 32- or 64-bit reference |

Capability number to be reserved by the calling kernel thread. This number can range from 1 to 16 for an explicit request, or the symbolic constant CAP\$K_GET_FREE_CAP can be specified to get the next available user capability. The **cap_num** argument is the 32- or 64-bit address of the longword containing the user capability number or symbolic constant.

select_num

| OpenVMS usage: | longword |
|----------------|----------------------------|
| type: | longword (unsigned) |
| access: | write only |
| mechanism: | by 32- or 64-bit reference |

The number of the user capability selected by the service call. The **select_num** argument is the 32- or 64-bit address of a longword into which the system writes the user capability number. For an explicit numeric request, the value returned in this longword will match that specified in **cap_num**; otherwise, this cell contains the next available user capability.

select_mask

| OpenVMS usage: | mask_quadword |
|----------------|----------------------------|
| type: | quadword (unsigned) |
| access: | write only |
| mechanism: | by 32- or 64-bit reference |

A quadword bit mask with a single bit position set, reflecting the user capability selected by the service. The **select_mask** argument is the 32- or 64-bit address of a quadword into which the system writes the selected user capability bit mask. This bit mask is the most efficient method for indicating the reserved

user capability with the $CPU_CAPABILITIES$ and $PROCESS_CAPABILITIES services.$

prev_mask

| OpenVMS usage: | mask_quadword |
|----------------|----------------------------|
| type: | quadword (unsigned) |
| access: | write only |
| mechanism: | by 32- or 64-bit reference |

The previous user capability reservation mask before execution of this service call. The **prev_mask** argument is the 32- or 64-bit address of a quadword into which the service writes a quadword bit mask specifying the previously reserved user capabilities taken from the global cell SCH\$GQ_RESERVED_USER_CAPS.

flags

| OpenVMS usage: | mask_quadword |
|----------------|----------------------------|
| type: | quadword (unsigned) |
| access: | read only |
| mechanism: | by 32- or 64-bit reference |

Options selected for the user capability reservation. The **flags** argument is a quadword bit vector wherein a bit corresponds to an option.

Each option (bit) has a symbolic name, which the \$CAPDEF macro defines. The **flags** argument is constructed by performing a logical OR operation using the symbolic names of each desired option.

At this time, all bits are reserved to Compaq and must be 0.

Description

The Reserve a User Capability service provides a way for discrete processes to communicate and synchronize their use of a user capability in the system. This service uses the global cell SCH\$GQ_RESERVED_USER_CAPS to indicate that a particular user capability has been reserved. \$GET_USER_CAPABILITY can also return the current reservation state of all user capabilities in the system.

Reservation of a user capability can be made for an explicit number or for the next available number. The selected user capability is returned to the caller through a numeric value in **select_num** or by a quadword bit mask in **select_mask**.

This service does not directly enforce unique use of the individual user capabilities; it simply provides a common informational and control resource for processes using the other capability scheduling services. Code threads that do not use this service to verify whether a user capability is available are still at risk if differing usages conflict.

Required Privileges

The caller must have both ALTPRI and WORLD privileges to call \$GET_ USER_CAPABILITY to reserve a user capability. No privileges are required if \$GET_USER_CAPABILITY is called only to retrieve the current user capability reservation mask.

Required Quota None

System Service Descriptions \$GET_USER_CAPABILITY (Alpha Only)

Related Services \$FREE_USER_CAPABILITY, \$CPU_CAPABILITIES, \$PROCESS_ CAPABILITIES

| SS\$_NORMAL | The service completed successfully. |
|--------------------|--|
| SS\$_ACCVIO | The service cannot access the locations specified by one or more arguments. |
| SS\$_INSFARG | Fewer than the required number of arguments were specified, or no operation was specified. |
| SS\$_NOPRIV | Insufficient privilege for the attempted operation. |
| SS\$_NOSUCH_OBJECT | No more user capabilities are available. |
| SS\$_OBJECT_EXISTS | A specifically requested user capability has already been reserved. |
| SS\$_TOO_MANY_ARGS | Too many arguments were presented to the system service. |

\$GOTO_UNWIND (Alpha Only) Unwind Call Stack

On Alpha systems, unwinds the call stack.

Format

SYS\$GOTO_UNWIND target_invo ,target_pc ,[new_r0] ,[new_r1]

C Prototype

int sys\$goto_unwind (void *target_invo, void *(*(target_pc)), unsigned __int64 *new_r0, unsigned __int64 *new_r1);

Arguments

| target_invo | |
|----------------|---------------------|
| OpenVMS usage: | invo_handle |
| type: | longword (unsigned) |
| access: | read only |
| mechanism: | by reference |

The address of a location that contains a handle for the target invocation.

If you do not specify the **target_invo** argument, or if the handle value is 0, an exit unwind is initiated.

target_pc

| OpenVMS usage: | address |
|----------------|---------------------|
| type: | longword (unsigned) |
| access: | read only |
| mechanism: | by reference |

The address of a location that contains the address at which execution should continue in the target invocation.

If the **target_pc** argument is omitted or the value is 0, a system-defined target PC is assumed and execution resumes at the location specified at the return address for the call frame of the target procedure invocation.

new_r0

| OpenVMS usage: | quadword_unsigned |
|----------------|---------------------|
| type: | quadword (unsigned) |
| access: | read only |
| mechanism: | by reference |

The address of a location that contains the value to place in the saved R0 location of the mechanism argument vector. The contents of this location are then loaded into the processor R0 register at the time that execution continues in the target invocation.

If the **new_r0** argument is omitted, the contents of the processor R0 register at the time of the call to \$GOTO_UNWIND are used.

new_r1OpenVMS usage:quadword_unsignedtype:quadword (unsigned)access:read onlymechanism:by reference

Address of a location that contains the value to place in the saved R1 location of the mechanism argument vector. The contents of the location are then loaded into the processor R1 register at the time that execution continues in the target invocation.

If the **new_r1** argument is omitted, the contents of the processor R1 register at the time of the call to \$GOTO_UNWIND are used.

Description

The Unwind Call Stack service provides the function for a procedure to unwind the call stack.

Required Access or Privileges

None

Required Quota None

Related Services \$UNWIND

| SS\$_NORMAL | The service completed successfully. |
|-------------|---|
| SS\$_ACCVIO | The specified target_invo , target_pc , new_r0 , |
| | or new_r1 argument is not accessible. |

\$GRANTID Grant Identifier to Process

Adds the specified identifier record to the rights list of the process or the system.

Format

SYS\$GRANTID [pidadr],[prcnam],[id],[name],[prvatr]

C Prototype

int sys\$grantid (unsigned int *pidadr, void *prcnam, struct _generic_64 *id, void *name, unsigned int *prvatr, unsigned int segment);

Arguments

| pidadr | |
|----------------|---------------------|
| OpenVMS usage: | process_id |
| type: | longword (unsigned) |
| access: | modify |
| mechanism: | by reference |

Process identification (PID) number of the process affected when GRANTID completes execution. The **pidadr** argument is the address of a longword containing the PID of the process to be affected. You use -1 to indicate the system rights list. When **pidadr** is passed, it is also returned; therefore, you must pass it as a variable rather than a constant. If you specify neither **pidadr** nor **prcnam**, your own process is used.

prcnam

| OpenVMS usage: | process_name |
|----------------|--|
| type: | character-coded text string |
| access: | read only |
| mechanism: | by descriptor-fixed-length string descriptor |

Process name on which \$GRANTID operates. The **prcnam** argument is the address of a character string descriptor containing the process name. The maximum length of the name is 15 characters. Because the UIC group number is interpreted as part of the process name, you must use **pidadr** to specify the rights list of a process in a different group. If you specify neither **pidadr** nor **prcnam**, your own process is used.

| id | |
|----------------|---------------------|
| OpenVMS usage: | rights_holder |
| type: | quadword (unsigned) |
| access: | modify |
| mechanism: | by reference |

Identifier and attributes to be granted when \$GRANTID completes execution. The **id** argument is the address of a quadword containing the binary identifier code to be granted in the first longword and the attributes in the second longword.

Use the **id** argument to modify the attributes of the identifier.

Symbol values are offsets to the bits within the longword. You can also obtain the values as masks with the appropriate bit set using the prefix KGB\$M rather than KGB\$V. The following symbols for each bit position are defined in the macro library (\$KGBDEF):

| Bit Position | Meaning When Set |
|------------------|--|
| KGB\$V_DYNAMIC | Allows holders of the identifier to remove it from or add it to the process rights database using the DCL command SET RIGHTS_LIST. |
| KGB\$V_NOACCESS | Makes any access rights of the identifier null and void. This attribute is intended as a modifier for a resource identifier or the Subsystem attribute. |
| KGB\$V_RESOURCE | Allows holders of an identifier to charge disk space to the identifier. It is used only for file objects. |
| KGB\$V_SUBSYSTEM | Allows holders of the identifier to create and maintain protected subsystems by assigning the Subsystem ACE to the application images in the subsystem. |

You must specify either **id** or **name**. Because the **id** argument is returned as well as passed if you specify **name**, you must pass it as a variable rather than a constant in this case.

name

| OpenVMS usage: | char_string |
|----------------|--|
| type: | character-coded text string |
| access: | read only |
| mechanism: | by descriptor-fixed-length string descriptor |

Name of the identifier granted when \$GRANTID completes execution. The **name** argument is the address of a descriptor pointing to the name of the identifier. The identifier is granted as it is created. You must specify either **id** or **name**.

prvatr

| OpenVMS usage: | mask_longword |
|----------------|---------------------|
| type: | longword (unsigned) |
| access: | write only |
| mechanism: | by reference |

Previous attributes of the identifier. The **prvatr** argument is the address of a longword used to store the attributes of the identifier if it was previously present in the rights list. If you added rather than modified the identifier, **prvatr** is ignored.

Description

The Grant Identifier to Process service adds the specified identifier to the rights list of the process or the system. If the identifier is already in the rights list, its attributes are modified to those specified. This service is meant to be used by a privileged subsystem to alter the access rights profile of a user, based on installation policy. It is not meant to be used by the general system user.

The result of passing the **pidadr** or the **prcnam** argument, or both, to SYS\$GRANTID is summarized in the following table:

| prcnam | pidadr | Result |
|-----------|-----------|---|
| Omitted | Omitted | Current process ID is used; process ID is not returned. |
| Omitted | 0 | Current process ID is used; process ID is returned. |
| Omitted | Specified | Specified process ID is used. |
| Specified | Omitted | Specified process name is used; process ID is not returned. |
| Specified | 0 | Specified process name is used; process ID is returned. |
| Specified | Specified | Specified process ID is used and process name is ignored. |

The result of passing the **name** or the **id** argument, or both, to SYS\$GRANTID is summarized in the following table:

| name | id | Result |
|-----------|-----------|--|
| Omitted | Omitted | Illegal. The INSFARG condition value is returned. |
| Omitted | Specified | Specified identifier value is used. |
| Specified | Omitted | Specified identifier name is used; identifier value is not returned. |
| Specified | 0 | Specified identifier name is used; identifier value is returned. |
| Specified | Specified | Specified identifier value is used and identifier name is ignored. |

Note that a value of 0 in either of the preceding tables indicates that the contents of the address specified by the argument is the value 0. The word *omitted* indicates that the argument was not supplied.

Required Access or Privileges

You need CMKRNL privilege to invoke this service. In addition, you need GROUP privilege to modify the rights list of a process in the same group as the calling process (unless the process has the same UIC as the calling process). You need WORLD privilege to modify the rights list of a process outside the caller's group. You need SYSNAM privilege to modify the system rights list.

Required Quota

None

Related Services

\$ADD_HOLDER, \$ADD_IDENT, \$ASCTOID, \$CHECK_ACCESS, \$CHKPRO, \$CREATE_RDB, \$ERAPAT, \$FIND_HELD, \$FIND_HOLDER, \$FINISH_RDB, \$FORMAT_ACL, \$FORMAT_AUDIT, \$GET_SECURITY, \$HASH_PASSWORD, \$IDTOASC, \$MOD_HOLDER, \$MOD_IDENT, \$MTACCESS, \$PARSE_ACL, \$REM_HOLDER, \$REM_IDENT, \$REVOKID, \$SET_SECURITY

Condition Values Returned

| SS\$_WASCLR | The service completed successfully; the rights list did not contain the specified identifier. |
|-----------------|---|
| SS\$_WASSET | The service completed successfully; the rights list already held the specified identifier. |
| SS\$_ACCVIO | The pidadr argument cannot be read or written; prcnam cannot be read; id cannot be read or written; the name cannot be read; or prvatr cannot be written. |
| SS\$_INSFARG | You did not specify either the id or the name argument. |
| SS\$_INSFMEM | The process dynamic memory is insufficient for opening the rights database. |
| SS\$_IVIDENT | The specified identifier name is invalid; the identifier name is longer than 31 characters, contains an illegal character, or does not contain at least one nonnumeric character. |
| SS\$_IVLOGNAM | You specified an invalid process name. |
| SS\$_NONEXPR | You specified a nonexistent process. |
| SS\$_NOPRIV | The caller does not have CMKRNL privilege or is not running in executive or kernel mode, or the caller lacks GROUP, WORLD, or SYSNAM privilege as required. |
| SS\$_NOSUCHID | The specified identifier name does not exist in the rights database. Note that the binary identifier, if given, is not validated against the rights database. |
| SS\$_NOSYSNAM | The operation requires SYSNAM privilege. |
| SS\$_RIGHTSFULL | The rights list of the process or system is full. |
| RMS\$_PRV | The user does not have read access to the rights database. |

Because the rights database is an indexed file accessed with OpenVMS RMS, this service can also return RMS status codes associated with operations on indexed files. For descriptions of these status codes, refer to the *OpenVMS Record Management Services Reference Manual*.

\$HASH_PASSWORD Hash Password

Applies the hash algorithm you select to an ASCII password string and returns a quadword hash value that represents the encrypted password.

Format

SYS\$HASH_PASSWORD pwd ,alg ,[salt] ,usrnam ,hash

C Prototype

int sys\$hash_password (void *pwd, unsigned char alg, unsigned short int salt, void *usrnam, struct _generic_64 *hash);

Arguments

pwd

| OpenVMS usage: | char_string |
|----------------|--|
| type: | character-coded text string |
| access: | read only |
| mechanism: | by descriptor-fixed-length string descriptor |

ASCII password string to be encrypted. The **pwd** argument is the address of a character string descriptor pointing to the ASCII password. The password string can contain between 1 and 32 characters and use the uppercase characters A through Z, the numbers 0 through 9, the dollar sign (\$), and the underscore (_).

The caller must validate the password string before calling \$HASH_PASSWORD to ensure that only permitted characters are included.

alg

| OpenVMS usage: | byte_unsigned |
|----------------|-----------------|
| type: | byte (unsigned) |
| access: | read only |
| mechanism: | by value |

Algorithm used to hash the ASCII password string. The **alg** argument is an unsigned byte specifying the hash algorithm.

The operating system recognizes the following algorithms:

| Symbolic Name | Description |
|---------------|--|
| UAI\$K_AD_II | Uses a CRC algorithm and returns a longword hash value. This algorithm was used in releases prior to VAX VMS Version 2.0. |
| UAI\$C_PURDY | Uses a Purdy algorithm over salted input. It expects a blank-padded user name and returns a quadword hash value. This algorithm was used during VAX VMS Version 2.0 field test. |

| Symbolic Name | Description |
|--|--|
| UAI\$C_PURDY_V | Uses the Purdy algorithm over salted input. It expects a variable-length user name and returns a quadword hash value. This algorithm was used in releases prior to VMS Version 5.4. |
| UAI\$K_PURDY_S | Uses the Purdy algorithm over salted input. It expects a variable-length user name and returns a quadword hash value. This algorithm is used to hash all new passwords in VMS Version 5.4 and later. |
| UAI\$C_PREFERED_ ALGORITHM ¹ | Represents the latest encryption algorithm that the operating system uses to encrypt new passwords. Currently, it equates to UAI\$C_PURDY_S. Compaq recommends that you use this symbol in source modules because it always equates with the most recent algorithm. |

 $^{1}\ {\rm The}\ {\rm value}\ {\rm of}\ {\rm this}\ {\rm symbol}\ {\rm might}\ {\rm be}\ {\rm changed}\ {\rm in}\ {\rm future}\ {\rm releases}\ {\rm if}\ {\rm an}\ {\rm additional}\ {\rm algorithm}\ {\rm is}\ {\rm introduced}.$

Values ranging from 128 to 255 are reserved for customer use; the constant UAI\$K_CUST_ALGORITHM defines the start of this range.

You can use the UAI\$_ENCRYPT and UAI\$_ENCRYPT2 item codes with the \$GETUAI system service to retrieve the primary and secondary password hash algorithms for a user.

salt

| OpenVMS usage: | word_unsigned |
|----------------|-----------------|
| type: | word (unsigned) |
| access: | read only |
| mechanism: | by value |

Value used to increase the effectiveness of the hash. The **salt** argument is an unsigned word containing 16 bits of data that is used by the hash algorithms when encrypting a password for the associated user name. The \$GETUAI item code UAI\$_SALT is used to retrieve the SALT value for a given user. If you do not specify a SALT value, \$HASH_PASSWORD uses the value of 0.

usrnam

| OpenVMS usage: | char_string |
|----------------|--|
| type: | character-coded text string |
| access: | read only |
| mechanism: | by descriptor-fixed-length string descriptor |

Name of the user associated with the password. The **usrnam** argument is the address of a descriptor pointing to a character text string containing the user name. The current password encryption algorithm (UAISC_PURDY_S) folds the user name into the ASCII password string to ensure that different users with the same password produce different hash values. This argument must be supplied for all calls to \$HASH_PASSWORD but is ignored when using the CRC algorithm (UAISC_AD_II).

| hash | |
|----------------|---------------------|
| OpenVMS usage: | quadword_unsigned |
| type: | quadword (unsigned) |
| access: | write only |
| mechanism: | by reference |

Output hash value representing the encrypted password. The **hash** argument is the address of an unsigned quadword to which \$HASH_PASSWORD writes the output of the hash. If you use the UAI\$C_AD_II algorithm, the second longword of the hash is always set to 0.

Description

The Hash Password service applies the hash algorithm you select to an ASCII password string and returns a quadword hash value that represents the encrypted password.

Other OpenVMS password services allow spaces, tabs, and other blank characters from the user, but they remove those spaces before passing the string to \$HASH_PASSWORD. Before calling \$HASH_PASSWORD, all white space must be removed from the password string to ensure proper comparison with passwords created by other services.

Required Access or Privileges None

Required Quota

None

Related Services

\$GETUAI, \$SETUAI.

Use \$GETUAI to get the values for the **salt** and **alg** arguments. Use \$SETUAI to store the resulting hash using the item codes UAI\$_PWD and UAI\$_PWD2.

For more information, see the appendix on implementing site-specific security policies in the *OpenVMS Programming Concepts Manual*.

| SS\$_NORMAL | The service completed successfully. |
|---------------|--|
| SS\$_ACCVIO | The input or output buffer descriptors cannot be read or written to by the caller. |
| SS\$_BADPARAM | The specified hash algorithm is unknown or invalid. |

\$HIBER Hibernate

Allows a process to make itself inactive but to remain known to the system so that it can be interrupted; for example, to receive ASTs.

Format

SYS\$HIBER

C Prototype

int sys\$hiber (void);

Arguments

None.

Description

The Hibernate service allows a process to make itself inactive but to remain known to the system so that it can be interrupted; for example, to receive ASTs. A hibernate request is a wait-for-wake-event request. When you call the Wake Process from Hibernation (\$WAKE) service or when the time specified with the Schedule Wakeup (\$SCHDWK) service occurs, the process continues execution at the instruction following the Hibernate call.

In VAX MACRO, you can call the Hibernate service only by using the \$name_S macro.

A hibernating process can be swapped out of the balance set if it is not locked into the balance set.

An AST can interrupt the wait state caused by \$HIBER if the access mode at which the AST is to execute is equal to or more privileged than the access mode from which the hibernate request was issued and the process is enabled for ASTs at that access mode.

When the AST service routine completes execution, the system reexecutes the \$HIBER service on behalf of the process. If a wakeup request has been issued for the process during the execution of the AST service routine (either by itself or another process), the process resumes execution. If a wakeup request has not been issued, it continues to hibernate.

If one or more wakeup requests are issued for the process while it is not hibernating, the next hibernate call returns immediately; that is, the process does not hibernate. No count of outstanding wakeup requests is maintained.

Although this service has no arguments, a Fortran function reference must use parentheses to indicate a null argument list, as in the following example:

ISTAT=SYS\$HIBER()

Required Access or Privileges None Required Quota

None

Related Services

\$CANEXH, \$CREPRC, \$DCLEXH, \$DELPRC, \$EXIT, \$FORCEX, \$GETJPI, \$GETJPIW, \$PROCESS_SCAN, \$RESUME, \$SETPRI, \$SETPRN, \$SETPRV, \$SETRWM, \$SUSPND, \$WAKE

Condition Values Returned

SS\$_NORMAL

The service completed successfully.

\$ICC_ACCEPT Accept for Intra-Cluster Communications (ICC)

Responds to an incoming connection request. This call is used to complete an ICC connection from the server side.

On Alpha systems, this service accepts 64-bit addresses.

Format

SYS\$ICC_ACCEPT conn_handle ,[accept_buf] ,[accept_len] ,[user_context] ,[flags]

C Prototype:

int sys\$icc_accept (unsigned int conn_handle, char * accept_buf, unsigned int accept_len, unsigned int user_context, unsigned int flags);

Arguments

| conn_handle | |
|----------------|---------------------|
| OpenVMS usage: | connection_id |
| type: | longword (unsigned) |
| access: | read only |
| mechanism: | by value |

The handle of the requested connection.

accept_buf

| OpenVMS usage: | byte_stream |
|----------------|---------------------------------------|
| type: | character-coded text string |
| access: | read only |
| mechanism: | by 32-bit or 64-bit reference (Alpha) |
| | by 32-bit reference (VAX) |

A buffer of up to 1000 bytes of accept data that is sent to the source of the connection at the completion of the connection process.

accept_len

| OpenVMS usage: | buffer_length |
|----------------|---------------------|
| type: | longword (unsigned) |
| access: | read only |
| mechanism: | by value |

The actual number of bytes in **accept_buf** to be sent.

user_context

| OpenVMS usage: | user_arg |
|----------------|---|
| type: | longword (unsigned) (VAX), quadword (Alpha) |
| access: | read only |
| mechanism: | by value |

A user-specified value that is subsequently returned on any disconnect or data events on this connection.

flags OpenVMS usage: mask_longword type: longword (unsig

type: longword (unsigned) access: read only mechanism: by value

ICC\$M_SYNCH_MODE can be specified to indicate that the data transmission and reception routines \$ICC_TRANSMIT, \$ICC_RECEIVE, and \$ICC_REPLY are allowed to return the status SS\$_SYNCH in the case of synchronous completion, and that the AST will not be called.

Description

This service is used by a server to respond to an incoming connection request. The *\$ICC_ACCEPT* service may only be called after receiving a connection request AST.

At the completion of the service, the connection is open and data can be exchanged. Once opened, there is no logical distinction between a connection opened by a client with the Connect service or a server with the Accept service.

A server can reject a Connection request by calling the \$ICC_REJECT service.

Required Access or Privileges

None.

Required Quota

\$ICC_ACCEPT changes the process BYTLM quota for the length of the **accept_buf** parameter, as well as a fixed value for each potential Receive buffer on the connection. The number of potential Receive buffers is specified by the MAXFLOWBUFCNT parameter in the \$ICC_OPEN_ASSOC service.

Related Services

\$ICC_CLOSE_ASSOC, \$ICC_CONNECT, \$ICC_CONNECTW, \$ICC_DISCONNECT, \$ICC_DISCONNECTW, \$ICC_OPEN_ASSOC, \$ICC_RECEIVE, \$ICC_RECEIVEW, \$ICC_REJECT, \$ICC_REPLY, \$ICC_REPLYW, \$ICC_TRANSCEIVE, \$ICC_TRANSCEIVEW, \$ICC_TRANSMIT, \$ICC_TRANSMITW

| SS\$_NORMAL | Normal completion. |
|---------------|---|
| SS\$_ACCVIO | Access violation on parameter. |
| SS\$_BADPARAM | Bad parameter value specified. |
| SS\$_CLEARED | Remote association closed the link before it was accepted. |
| SS\$_EXQUOTA | Exceeded BYTCNT/BYTLM. |
| SS\$_INSFARG | Too few arguments supplied. |
| SS\$_INSFMEM | Not enough system resources or process virtual memory available. |
| SS\$_IVMODE | Attempted to accept a connection from a more privileged access mode than the requested association. |

System Service Descriptions \$ICC_ACCEPT

| SS\$_IVCHAN | Connection not found or Invalid connection handle. |
|--------------------|---|
| SS\$_LINKDISCON | The connection is valid, but the physical link has started to disconnect. |
| SS\$_TOO_MANY_ARGS | Too many arguments specified. |
| SS\$_WRONGSTATE | Connection is in the wrong state for the request. |

\$ICC_CLOSE_ASSOC Close Association for Intra-Cluster Communications (ICC)

Closes the application's association with ICC.

Format

SYS\$ICC_CLOSE_ASSOC assoc_handle

C Prototype:

int sys\$icc_close_assoc (unsigned int assoc_handle);

Arguments

| assoc_handle | |
|----------------|---------------------|
| OpenVMS usage: | association_id |
| type: | longword (unsigned) |
| access: | read only |
| mechanism: | by value |

The handle of the association to be closed.

Description

This service closes the application's association with ICC. If multiple associations are open, only the specified association is closed. When an association is closed, any active connections on that association are disconnected. If not explicitly closed by the application, associations opened in user mode will be closed at image exit; associations opened in inner modes will be closed at process termination.

All operations on an association must occur in the access mode at which the association was opened.

When an association is closed, the entry (if any) in the simple clusterwide association registry is removed.

Required Access or Privileges

None.

Required Quota

None.

Related Services

\$ICC_ACCEPT, \$ICC_CONNECT, \$ICC_CONNECTW, \$ICC_DISCONNECT, \$ICC_DISCONNECTW, \$ICC_OPEN_ASSOC, \$ICC_RECEIVE, \$ICC_RECEIVEW, \$ICC_REJECT, \$ICC_REPLY, \$ICC_REPLYW, \$ICC_TRANSCEIVE, \$ICC_TRANSCEIVEW, \$ICC_TRANSMIT, \$ICC_TRANSMITW

System Service Descriptions \$ICC_CLOSE_ASSOC

| SS\$_NORMAL | Normal completion. |
|--------------------|--|
| _ | * |
| SS\$_INSFARG | The assoc_handle was not supplied. |
| SS\$_IVCHAN | Invalid association handle. |
| SS\$_IVMODE | Attempted to close an association from a more privileged access mode than the requested association. |
| SS\$_TOO_MANY_ARGS | Too many arguments specified. |

\$ICC_CONNECT Connect for Intra-Cluster Communications (ICC)

Establishes a connection to a remote application over an open association. On Alpha systems, this service accepts 64-bit addresses.

Format

SYS\$ICC_CONNECT ios_icc ,[astadr] ,[astprm] ,assoc_handle ,conn_handle ,remote_assoc ,[remote_node] ,[user_context] ,[conn_buf] ,[conn_buf_len] ,[return_buf] ,[return_buf_len] ,[retlen_addr] ,[flags]

C Prototype:

int sys\$icc_connect (struct _ios_icc *ios_icc, void (*astadr)(__unknown_params), __int64 astprm, unsigned int assoc_handle, unsigned int *conn_handle, void *remote_assoc, void *remote_node, unsigned int user_context, char *conn_buf, unsigned int conn_buf_len, char *return_buf, unsigned int return_buf_len, unsigned int *retlen_addr, unsigned int flags);

Arguments

| ios_icc | |
|----------------|---------------------------------------|
| OpenVMS usage: | io_status_block |
| type: | quadword (unsigned) |
| access: | write only |
| mechanism: | by 32-bit or 64-bit reference (Alpha) |
| | by 32-bit reference (VAX) |

I/O status block:

| +2 | |
|--------------------|-------------------|
| Undefined | Completion status |
| ios_icc\$1_remstat | |
| +6 | |

VM-0462A-AI

Completion status values:

SS\$_NORMAL, SS\$_BUFFEROVF, SS\$_EXQUOTA, SS\$_INSFMEM, SS\$_IVBUFLEN, SS\$_LINKABORT, SS\$_LINKDISCON, SS\$_NOLOGNAM, SS\$_NOSUCHID, SS\$_NOSUCHNODE, SS\$_PATHLOST, SS\$_REJECT, SS\$_SSFAIL, SS\$_UNREACHABLE, SS\$_WRONGSTATE

The second longword is undefined unless the completion code is SS\$_REJECT. In this case, the application-defined rejection reason code is supplied by the server when \$ICC_REJECT is called.

astadr

| OpenVMS usage: | ast_procedure |
|----------------|---|
| type: | procedure_entry_mask |
| access: | call without stack unwinding |
| mechanism: | by 32-bit or 64-bit linkage reference (Alpha) |

by 32-bit reference (VAX)

The AST routine to be executed when the operation completes.

astprm

| OpenVMS usage: | user_arg |
|----------------|--|
| type: | quadword (unsigned) (Alpha), longword (unsigned) (VAX) |
| access: | read only |
| mechanism: | by 64-bit value (Alpha) |
| | by 32-bit value (VAX) |

The parameter to be passed to the AST routine.

assoc_handle

| OpenVMS usage: | association_id |
|----------------|---------------------|
| type: | longword (unsigned) |
| access: | read only |
| mechanism: | by value |

The handle of the association on which the connection is to be opened. The constant ICC\$C_DFLT_ASSOC_HANDLE, if used, indicates that the default association is to be used (and opened if necessary).

conn_handle

| OpenVMS usage: | longword_unsigned |
|----------------|---------------------------------------|
| type: | longword (unsigned) |
| access: | write only |
| mechanism: | by 32-bit or 64-bit reference (Alpha) |
| | by 32-bit reference (VAX) |

The 32-bit or 64-bit address (on Alpha systems) or the 32-bit address (on VAX systems) of a longword into which SICC_CONNECT writes the connection handle of the created connection on a successful call.

remote_assoc

| OpenVMS usage: | char_string |
|----------------|--|
| type: | character-coded text string |
| access: | read only |
| mechanism: | by 32-bit or 64-bit descriptor (Alpha) |
| | by 32-bit descriptor (VAX) |

An ASCII character string (31 characters maximum) specifying the name of the target application to connect to. Association names are case sensitive.

remote_node

| OpenVMS usage: | char_string |
|----------------|--|
| type: | character-coded text string |
| access: | read only |
| mechanism: | by 32-bit or 64-bit descriptor (Alpha) |
| | by 32-bit descriptor (VAX) |

The name of the node where the target association resides. A null or blank string can be used to indicate the local node. If omitted (by passing zero by value), the simple clusterwide association registry is to be used. Each node name is a one-to-six character SCS node name. A comma-delimited list of nodes may be specified, indicating that one is to be chosen at random.

user_context

| — | |
|----------------|---|
| OpenVMS usage: | user_arg |
| type: | longword (unsigned) (VAX), quadword (Alpha) |
| access: | read only |
| mechanism: | by value |

A user-specified value to be subsequently returned on any disconnect or data events on this connection.

conn_buf

| OpenVMS usage: | byte_stream |
|----------------|---------------------------------------|
| type: | character-coded text string |
| access: | read only |
| mechanism: | by 32-bit or 64-bit reference (Alpha) |
| | by 32-bit reference (VAX) |

A buffer of up to 1000 bytes of connection data to be sent to the target of the connection during the connection process.

conn_buf_len

| OpenVMS usage: | buffer_length |
|----------------|---------------------|
| type: | longword (unsigned) |
| access: | read only |
| mechanism: | by value |

The number of bytes in **conn_buf** to be sent.

return_buf

| OpenVMS usage: | byte_stream |
|----------------|---------------------------------------|
| type: | character-coded text string |
| access: | read only |
| mechanism: | by 32-bit or 64-bit reference (Alpha) |
| | by 32-bit reference (VAX) |

A buffer of up to 1000 bytes in length to receive any incoming connection accept or reject data returned.

return_buf_len

| OpenVMS usage: | buffer_length |
|----------------|---------------------|
| type: | longword (unsigned) |
| access: | read only |
| mechanism: | by value |

The length of the supplied return_buf.

retlen_addr

| OpenVMS usage: | longword_unsigned |
|----------------|---------------------------------------|
| type: | longword (unsigned) |
| access: | write only |
| mechanism: | by 32-bit or 64-bit reference (Alpha) |
| | by 32-bit reference (VAX) |

The 32-bit or 64-bit address (on Alpha systems) or the 32-bit address (on VAX systems) of a longword into which *SICC_CONNECT* writes the actual length (in bytes) of any user accept or reject data returned in the buffer **return_buf**.

flagsOpenVMS usage:mask_longwordtype:longword (unsigned)access:read onlymechanism:by value

ICC\$M_SYNCH_MODE can be specified to indicate that the data transmission and reception routines \$ICC_TRANSMIT, \$ICC_RECEIVE, and \$ICC_REPLY are allowed to return the status SS\$_SYNCH in the case of synchronous completion, indicating that the AST will not be called.

Description

This service establishes a connection to a remote application over an open association. Connections must be opened in the same mode as their association. If the user provides the default association constant ICC\$C_DFLT_ASSOC_HANDLE as its association handle, the default association will be used; it will be opened if it is not already open. Multiple connections are possible over a single association. When completion is signaled by the AST routine, the application must check the completion status field of the IOS_ICC to determine if the server has accepted or rejected the connection request. The number of connections is subject to process BYTLM quota.

At image exit, as a result of closing any open user mode associations, all user mode connections are disconnected. Inner mode connections are the responsibility of the inner mode code, but are disconnected at process termination when inner mode associations are closed. Connections are only visible to the mode in which they were opened.

A client opens connections with the \$ICC_CONNECT service; a server opens connections with the \$ICC_ACCEPT service.

Required Access or Privileges

SYSNAM, or access via ICC Security Object. Refer to the *OpenVMS System Manager's Manual* for more information.

Required Quota

\$ICC_CONNECT changes the process BYTLM quota for the length of the **conn_ buf** parameter, as well as a fixed value for each potential Receive buffer on the connection. The number of potential Receive buffers is specified by the MAXFLOWBUFCNT parameter in the \$ICC_OPEN_ASSOC service.

If \$ICC_OPEN_ASSOC is not called before \$ICC_CONNECT, the default value of MAXFLOWBUFCNT is used (currently 5).

Related Services

\$ICC_ACCEPT, \$ICC_CLOSE_ASSOC, \$ICC_CONNECTW, \$ICC_DISCONNECT, \$ICC_DISCONNECTW, \$ICC_OPEN_ASSOC, \$ICC_RECEIVE, \$ICC_RECEIVEW, \$ICC_REJECT, \$ICC_REPLY, \$ICC_REPLYW, \$ICC_TRANSCEIVE, \$ICC_TRANSCEIVEW, \$ICC_TRANSMIT, \$ICC_TRANSMITW

| SS\$_NORMAL | Normal completion. |
|--------------------|---|
| SS\$_ACCVIO | Access violation on parameter. |
| SS\$_BADPARAM | Bad parameter value specified. |
| SS\$_BUFFEROVF | Overflow on inbound accept or reject data. |
| SS\$_EXQUOTA | Not enough AST quota (asynchronous request) or insufficient BYTLM/BYTCNT. |
| SS\$_INSFARG | Too few arguments were supplied, or required arguments not supplied. |
| SS\$_INSFMEM | Not enough system resources or process virtual memory available. |
| SS\$_INSFP1POOL | Not enough process P1 space available. |
| SS\$_IVBUFLEN | The length of the context data or the accept or reject data buffer is more than 1000 bytes. |
| SS\$_IVCHAN | Invalid association handle. |
| SS\$_IVMODE | Attempted to open a connection from a more privileged access mode than the requested association. |
| SS\$_LINKABORT | The communications link to the target node was lost. |
| SS\$_LINKDISCON | The communications link to the target node was lost. |
| SS\$_NOLINKS | Too many connections open. |
| SS\$_NOLOGNAM | The underlying layers failed to start properly during system initialization. |
| SS\$_NOSUCHOBJECT | The remote association name and/or node was not found. |
| SS\$_NOSUCHNODE | The target node is not known. |
| SS\$_PATHLOST | The communications link to the target node was lost. |
| SS\$_REMRSRC | Insufficient resources at remote node. |
| SS\$_REJECT | The remote association or node rejected the connection request. |
| SS\$_TOO_MANY_ARGS | Too many arguments specified. |
| SS\$_UNREACHABLE | Target node currently unreachable. |
| SS\$_WRONGSTATE | Connection is in the wrong state for the request. |

\$ICC_CONNECTW Connect for Intra-Cluster Communications and Wait

Establishes a link between two ICC associations.

The *\$ICC_CONNECTW* service completes synchronously; that is, it returns to the caller after the server has either accepted or rejected the connection request.

For asynchronous completion, use the \$ICC_CONNECT service; \$ICC_CONNECT returns to the caller as soon as the connection request has been sent to the server, without waiting for a response from the server.

On Alpha, this service accepts 64-bit addresses.

Format

SYS\$ICC_CONNECTW ios_icc, [astadr], [astprm], assoc_handle, conn_handle, remote_assoc, [remote_node], [user_context], [conn_buf], [conn_buf_len], [return_buf], [return_buf_len], [retlen_addr], [flags]

C Prototype:

int sys\$icc_connectw (struct _ios_icc *ios_icc, void (*astadr)(__unknown_params), __int64 astprm, unsigned int assoc_handle, unsigned int *conn_handle, void *remote_assoc, void *remote_node, unsigned int user_context, char *conn_buf, unsigned int conn_buf_len, char *return_buf, unsigned int return_buf_len, unsigned int *retlen addr, unsigned int flags);

\$ICC_DISCONNECT Disconnect for Intra-Cluster Communications (ICC)

Terminates the specified connection.

On Alpha systems, this service accepts 64-bit addresses.

Format

SYS\$ICC_DISCONNECT conn_handle ,iosb ,[astadr] ,[astprm] ,[disc_buf] ,[disc_buf_len]

C Prototype:

Arguments

| conn_handle | |
|----------------|---------------------|
| OpenVMS usage: | connection_id |
| type: | longword (unsigned) |
| access: | read only |
| mechanism: | by value |

The ID of the connection to be disconnected.

iosb

| OpenVMS usage: | io_status_block |
|----------------|---------------------------------------|
| type: | quadword (unsigned) |
| access: | write only |
| mechanism: | by 32-bit or 64-bit reference (Alpha) |
| | by 32-bit reference (VAX) |

I/O status block:

| | +2 0 |
|-----------|-------------------|
| Undefined | Completion status |
| Unused | Unused |
| | +6 +4 |

VM-0463A-AI

Completion status values:

SS\$_NORMAL, SS\$_EXQUOTA, SS\$_LINKDISCON, \$ICC_REJECT

astadr

| OpenVMS usage: | ast_procedure |
|----------------|---|
| type: | procedure_entry_mask |
| access: | call without stack unwinding |
| mechanism: | by 32-bit or 64-bit linkage reference (Alpha) |
| | by 32-bit reference (VAX) |

The AST routine to be executed when the operation completes.

astprm

| OpenVMS usage: | user_arg |
|----------------|--|
| type: | quadword (unsigned) (Alpha), longword (unsigned) (VAX) |
| access: | read only |
| mechanism: | by 64-bit value (Alpha) |
| | by 32-bit value (VAX) |

The parameter to be passed to the AST routine.

disc_buf

| OpenVMS usage: | byte_stream |
|----------------|---------------------------------------|
| type: | character-coded text string |
| access: | read only |
| mechanism: | by 32-bit or 64-bit reference (Alpha) |
| | by 32-bit reference (VAX) |

A buffer of up to 1000 bytes of disconnect data to be sent to the partner in the connection when notifying it that disconnection is being initiated. Delivery of this data is not guaranteed.

disc_buf_lenOpenVMS usage:buffer_lengthtype:longword (unsigned)access:read onlymechanism:by value

The number of bytes in **disc_buf** to be sent.

Description

This service must be called in the mode in which the association was opened.

This service terminates the specified connection. After this service is called, no further communication is possible over this connection. All outstanding data transmission and reception functions are terminated with an error before completion is signaled by calling the AST (if supplied).

A connection may be disconnected by either party. Proper programming procedure for network communications strongly recommends that the party that last received a message initiate the disconnection. If the party that last sent a message initiates the disconnection, there is no guarantee that the message was delivered.

Similarly, although this interface provides the ability to send disconnect data, only noncritical information should be transmitted with the disconnect data mechanism, because there is no guarantee that the data will have been received or acted upon by the other party to the connection.

Required Access or Privileges None.

Required Quota BYTLM (disc_buf)

Related Services

\$ICC_ACCEPT, \$ICC_CLOSE_ASSOC, \$ICC_CONNECT, \$ICC_CONNECTW, \$ICC_DISCONNECTW, \$ICC_OPEN_ASSOC, \$ICC_RECEIVE, \$ICC_RECEIVEW, \$ICC_REJECT, \$ICC_REPLY, \$ICC_REPLYW, \$ICC_TRANSCEIVE, \$ICC_TRANSCEIVEW, \$ICC_TRANSMIT, \$ICC_TRANSMITW

| SS\$_NORMAL | Normal successful completion. |
|--------------------|--|
| SS\$_ACCVIO | Access violation on parameter. |
| SS\$_BADPARAM | Bad parameter value specified. |
| SS\$_INSFMEM | Not enough nonpaged pool. |
| SS\$_IVBUFLEN | The length of the disconnect data buffer is more than 1000 bytes. |
| SS\$_IVCHAN | Unknown connection specified or invalid connection handle. |
| SS\$_IVMODE | Attempted to disconnect a connection from a more privileged access mode than the requested connection. |
| SS\$_LINKDISCON | The remote association closed the connection before it was accepted or rejected. |
| SS\$_TOO_MANY_ARGS | Too many arguments specified. |

\$ICC_DISCONNECTW Disconnect and Wait for Intra-Cluster Communications (ICC)

Terminates a link between two ICC associations.

The SICC_DISCONNECTW service completes synchronously; that is, it returns to the caller after the connection has completely finished the disconnection request.

For asynchronous completion, use the \$ICC_DISCONNECT service; \$ICC_DISCONNECT returns to the caller as soon as the disconnection request has been sent to the transport layer, without waiting for notification that the disconnection has completed.

On Alpha, this service accepts 64-bit addresses.

Format

SYS\$ICC_DISCONNECTW conn_handle ,iosb ,[astadr] ,[astprm] ,[disc_buf] ,[disc_buf_len]

C Prototype:

int sys\$icc_disconnectw (unsigned int conn_handle, struct _iosb, *iosb, void (*astadr)(__unknown_params), __int64 astprm, char * disc_buf, unsigned int disc_buf_len);

\$ICC_OPEN_ASSOC Open Association for Intra-Cluster Communications (ICC)

Declares an application association with ICC.

On Alpha systems, this service accepts 64-bit addresses.

Format

SYS\$ICC_OPEN_ASSOC assoc_handle ,[assoc_name] ,[logical_name] ,[logical_table] ,[conn_event_rtn] ,[disc_event_rtn] ,[recv_rtn] ,[maxflowbufcnt] ,[prot]

C Prototype:

| int sys\$icc_open_assoc | (unsigned int *assoc_handle, void *assoc_name, |
|-------------------------|--|
| | void *logical_name, void *logical_table, void |
| | (*conn_event_rtn)(unknown_params), void |
| | (*disc_event_rtn)(unknown_params), void |
| | (*recv_rtn)(unknown_params), unsigned int |
| | maxflowbufcnt, unsigned int prot); |

Arguments

assoc_handle

| OpenVMS usage: | association_id |
|----------------|---------------------------------------|
| type: | longword (unsigned) |
| access: | write only |
| mechanism: | by 32-bit or 64-bit reference (Alpha) |
| | by 32-bit reference (VAX) |

The 32-bit or 64-bit address (on Alpha systems) or the 32-bit address (on VAX systems) of a longword into which \$ICC_OPEN_ASSOC writes the handle assigned to the opened association.

assoc_name

| OpenVMS usage: | char_string |
|----------------|--|
| type: | character-coded text string |
| access: | read only |
| mechanism: | by 32-bit or 64-bit descriptor (Alpha) |
| | by 32-bit descriptor (VAX) |

An ASCII character string of up to 31 characters in length specifying the name of the application opening the association. Null (0 length), and empty or blank association names are not allowed. If this argument is omitted (that is, a zero is passed in by value), it signifies that the user wants to open the default association. This argument is case sensitive.

logical_name

| OpenVMS usage: | logical name |
|----------------|--|
| type: | character-coded text string |
| access: | read only |
| mechanism: | by 32-bit or 64-bit descriptor (Alpha) |
| | by 32-bit descriptor (VAX) |

A logical name in a clusterwide logical name table used to maintain the simple association registry. The logical name represents the name of the service provided by the application. Logical names are case sensitive.

logical_table

| OpenVMS usage: | logical name table |
|----------------|--|
| type: | character-coded text string |
| access: | read only |
| mechanism: | by 32-bit or 64-bit descriptor (Alpha) |
| | by 32-bit descriptor (VAX) |

The table containing the logical name **logical_name**. Logical name tables are converted to uppercase. Unless your application requires an application-specific logical name table, this argument should be either the default ICC Registry search list (ICC\$REGISTRY), or the default registry table (ICC\$REGISTRY_TABLE).

conn_event_rtn

| OpenVMS usage: | user_routine |
|----------------|---|
| type: | procedure_entry_mask |
| access: | call without stack unwinding |
| mechanism: | by 32-bit or 64-bit linkage reference (Alpha) |
| | by 32-bit reference (VAX) |

The address of the AST routine to be called for incoming connect events. This routine will be called in the mode of the caller. (No mechanism is provided for the routine to be called at a different mode).

You must have a conn_event_rtn to operate as a server.

disc_event_rtn

| OpenVMS usage: | user_routine |
|----------------|---|
| type: | procedure_entry_mask |
| access: | call without stack unwinding |
| mechanism: | by 32-bit or 64-bit linkage reference (Alpha) |
| | by 32-bit reference (VAX) |

The address of the AST routine to be called for incoming disconnect events. This routine will be called in the mode of the caller. (No mechanism is provided for the routine to be called at a different mode). The arguments, **conn_event_rtn**, and **disc_event_rtn**, may reference the same routine.

| recv_rtn | |
|----------------|---|
| OpenVMS usage: | user_routine |
| type: | procedure_entry_mask |
| access: | call without stack unwinding |
| mechanism: | by 32-bit or 64-bit linkage reference (Alpha) |
| | by 32-bit reference (VAX) |

The address of the AST routine to be called for incoming new data events.

If the user provides this routine, it indicates that the user will supply a buffer of the size required (specified in an argument to the **recv_rtn** at each call) each time one is requested. If the user supplies this routine, receive calls should only be issued after receive events arrive and sufficient buffer space has been allocated to handle the incoming data. This routine will be called in the mode of the caller. (No mechanism is provided for the routine to be called at a different mode).

maxflowbufcnt

| OpenVMS usage: | longword_unsigned |
|----------------|---------------------|
| type: | longword (unsigned) |
| access: | read only |
| mechanism: | by value |

The maximum number of pending inbound messages (per connection) that ICC will allow the user before initiating flow control. A message is pending if it is being held within ICC but no receive call(s) are outstanding from the user.

Default = 5 (Pass 0 to get the default)

prot

| OpenVMS usage: | longword_unsigned |
|----------------|---------------------|
| type: | longword (unsigned) |
| access: | read only |
| mechanism: | by value |

This argument is ignored for non-server applications.

The default protection scheme for this association is as follows:

- 0 access for everyone (default)
- 1 stops WORLD access
- 2 stops both WORLD and GROUP access

Advanced access control is provided by ICC Security objects. Refer to the *OpenVMS System Manager's Manual* for information on ICC system management and security.

Description

This service declares an application association with ICC. Servers must make this call to declare or register their name and to indicate their readiness to receive incoming connections. Although a client is permitted to call this routine, it is unnecessary for simple applications. A client application that wishes to be notified of disconnection events or Receive Data events must call the \$ICC_ OPEN_ASSOC service.

A client can open a connection without specifying an open association; this automatically creates a default association name of ICC\$PID_nnnnnnn (where nnnnnnnn is a character representation of the Process ID).

NETMBX privilege is required to open any association.

The association name space is a controlled resource. Refer to the *OpenVMS System Manager's Manual* for information on managing this resource.

An attempt to open an association with a name not authorized as described in the *OpenVMS System Manager's Manual* will fail with the error SS\$_NOPRIV returned to the caller. In addition to making entries in the system's local association name space, a call to \$ICC_OPEN_ASSOC may also make an entry in a simple clusterwide registry of active associations.

An association may only be accessed from the mode in which it was opened. Inner modes are prevented from using the default association.

An application can open any number of associations subject to available process BYTLM quota. Currently, there is a systemwide limit of 512 open associations. There is no limit imposed clusterwide.

Description of User-Supplied Routines (ASTs)

When opening an association, the user may optionally supply a connect/disconnect AST and/or a Data Event AST. These routines will be used for all connections established over the specified association. In addition, for any of the asynchronous services (those provided with both an immediate return and a "W" form), a completion AST may be supplied by the user. This section describes these ASTs.

1. Connect and Disconnect AST

The user chooses the name of this routine and supplies the procedure name as an argument to the Open Association service. Seven arguments will be passed to the user.

The first argument notifies the user whether this is an incoming new connection or a disconnection of an existing connection. The second identifies the connection. The third and fourth provide access to incoming connect or disconnect data (if any) sent by the cooperating application. The fifth argument provides the number of bytes available for any optional Accept or Reject data (in the case of a connect request) or the disconnect reason supplied by the cooperating application (if any).

For connect events, the sixth and seventh arguments are the EPID and username of the process requesting the connect, respectively.

The user has the choice of using and declaring a common routine or separate routines as specified when calling \$OPEN_ASSOCIATION.

Format

ConnDiscRtn event_type ,conn_handle ,data_len ,data_bfr ,P5 ,P6 ,P7

C Prototype:

Arguments

event_type Type: longword (unsigned) Access: read only Mechanism: by value

This field will contain a code describing the type of event. The possible event codes are defined in ICCDEF:

ICC\$C_EV_CONNECT - Connection event ICC\$C_EV_DISCONNECT - Disconnection event

conn_handle

Type: longword (unsigned) Access: read only Mechanism: by value

The handle of the connection associated with the event.

data_len

Type: longword (unsigned) Access: read only Mechanism: by value The length (in bytes) of the incoming data. This value specifies the length of the buffer **data_bfr**, and will be between 0 and 1000, with zero indicating no data.

data_bfrType:character-coded text stringAccess:read onlyMechanism:by 32-bit or 64-bit value (Alpha)by 32-bit value (VAX)

The 32-bit address of the P1-space buffer containing the data, or zero if no data is available. The length of this buffer is specified by the argument **data_len**.

Upon return from the AST, the address of the data is no longer valid. An application wishing to reference the Connection or Disconnection data after Return must copy the data from the supplied buffer to storage owned by the application.

P5Type:longword (unsigned)Access:read onlyMechanism:by value

The usage of this argument is dependent on the specified event type code (**event_type**).

For connect events (**event_type**=ICC\$C_EV_CONNECT), this argument contains the length (in bytes) of the buffer available for a reply.

For disconnect events (**event_type=**ICC\$C_EV_DISCONNECT), this argument contains the user-defined disconnect reason/status from the remote partner.

P6 Type: longword (unsigned) (VAX), quadword (Alpha) Access: read only Mechanism: by value

The usage of this argument is dependent on the specified event type code (**event_type**).

For connect events (**event_type**=ICC\$C_EV_CONNECT), this argument contains the EPID of the process requesting the connection, passed by value.

For disconnect events (**event_type**=ICC\$C_EV_DISCONNECT), this argument contains the user-defined **user_context** supplied when the connection was opened. For a client, the **user_context** is that supplied to the \$ICC_CONNECT call. For a server, it is the value supplied to \$ICC_ACCEPT.

P7Type:character-coded text stringAccess:read onlyMechanism:by reference

For connect events: Username, passed by reference (to P1 space buffer) as a 12-character, space-filled string.

The application must copy this information to local storage before exiting from the connect routine.

For disconnect events, this argument is zero (0).

2. Data Event Routine

This routine, if supplied by the user when opening the association, allows the user to be notified of any pending data events over any connections subsequently opened over that association.

If the user has supplied this routine, the Receive service must only be called in response to incoming data events signaled by this routine, and must be called with a buffer large enough to handle the message size specified.

Use of this routine obligates the user to allocate buffers up to the size requested by the cooperating application. The only recovery provided at this time if a sufficiently large buffer cannot be allocated is to disconnect the connection. Failure to issue a receive call or disconnect may stall all further communication on this connection.

Format

DataEventRtn message_size ,conn_handle ,user_context

C Prototype:

Arguments

message_size
Type: longword (unsigned)
Access: read only
Mechanism: by value

This field will contain the number of bytes in the pending data event.

conn_handle

Type: longword (unsigned) Access: read only Mechanism: by value

The handle of the connection associated with the event. This value should be used as the **conn_handle** argument to \$ICC_RECEIVE.

user_context
Type: longword (unsigned) (VAX), quadword (Alpha)
Access: read only
Mechanism: by value

The user-defined **user_context** supplied when the connection was opened. For a client, the user context is that supplied to the \$ICC_CONNECT call. For a server, it is the value supplied to \$ICC_ACCEPT.

3. Completion ASTs

Completion ASTs may be supplied to the \$ICC_CONNECT[W], \$ICC_DISCONNECT[W], \$ICC_TRANSMIT[W], \$ICC_RECEIVE[W], \$ICC_TRANSCEIVE[W], and \$ICC_REPLY[W] services. In all cases, they are called at the completion of the requested operation, with the single argument, the AST parameter supplied when the original service was called, passed by value.

Completion ASTs are not called if the service returns an error prior to initiating the operation. *\$ICC_CONNECT* and *\$ICC_ACCEPT* accept the flag ICC\$V_SYNCH_MODE which indicates that the routines *\$ICC_TRANSMIT[W]*, *\$ICC_RECEIVE[W]*, and *\$ICC_REPLY[W]* are permitted to return the status SS\$_SYNCH, which will indicate that completion has already occurred and the AST will not be called.

Required Access or Privileges

Refer to the OpenVMS System Manager's Manual for more information.

Required Quota

BYTCNT, BYTLM

Related Services

\$ICC_ACCEPT, \$ICC_CLOSE_ASSOC, \$ICC_CONNECT, \$ICC_CONNECTW, \$ICC_DISCONNECT, \$ICC_DISCONNECTW, \$ICC_RECEIVE, \$ICC_RECEIVEW, \$ICC_REJECT, \$ICC_REPLY, \$ICC_REPLYW, \$ICC_TRANSCEIVE, \$ICC_TRANSCEIVEW, \$ICC_TRANSMIT, \$ICC_TRANSMITW

| SS\$_NORMAL | Normal completion. |
|--------------------|---|
| SS\$_ACCVIO | Access violation on parameter. |
| SS\$_BADPARAM | Bad parameter value specified. |
| SS\$_DUPLNAM | Specified association name is already registered (already exists), or default association is already open. |
| SS\$_EXQUOTA | One or more process quotas has been exceeded (probably BYTCNT/BYTLM). |
| SS\$_INSFARG | Too few arguments supplied. |
| SS\$_INSFMEM | Not enough system resources or process virtual memory available. |
| SS\$_IVMODE | Attempt to open default association from other than user mode. |
| SS\$_NOLINKS | Too many associations open for this process. |
| SS\$_NONETMBX | Request requires NETMBX privilege. |
| SS\$_NOPRIV | No privilege for association name access or logical name table access if using the Registry. |
| SS\$_SSFAIL | Transport association name table is full, systemwide. |
| SS\$_TOO_MANY_ARGS | Too many arguments were specified. Any failures from the system services: \$ENQ, \$DEQ, \$CRELNM, \$TRNLNM. |

\$ICC_RECEIVE Receive for Intra-Cluster Communications (ICC)

Receives a single message over a connection.

On Alpha systems, this service accepts 64-bit addresses.

Format

SYS\$ICC_RECEIVE conn_handle ,ios_icc ,[astadr] ,[astprm] ,recv_buf ,recv_buf_len

C Prototype:

Arguments

| conn_handle | |
|----------------|---------------------|
| OpenVMS usage: | connection_id |
| type: | longword (unsigned) |
| access: | read only |
| mechanism: | by value |

The handle of the fully established connection.

| ios_icc | |
|----------------|---------------------------------------|
| OpenVMS usage: | io_status_block |
| type: | four longwords (unsigned) |
| access: | write only |
| mechanism: | by 32-bit or 64-bit reference (Alpha) |
| | by 32-bit reference (VAX) |

I/O status block:

| | +2 | 0 |
|---------------------|---------------------|----|
| Undefined | Completion status | |
| ios_icc\$1_rcv | /_len: recvlen | +4 |
| ios_icc\$1_req_hand | dle: request_handle | +8 |
| ios_icc\$1_reply | /_len: reply_len | +1 |
| | | |

VM-0464A-AI

Completion codes:

SS\$_NORMAL, SS\$_EXQUOTA, SS\$_INSFMEM, SS\$_LINKDISCON, SS\$_BUFOVL, SS\$_ACCVIO

astadr

| OpenVMS usage: | ast_procedure |
|----------------|---|
| type: | procedure_entry_mask |
| access: | call without stack unwinding |
| mechanism: | by 32-bit or 64-bit linkage reference (Alpha) |
| | by 32-bit reference (VAX) |

The AST routine to be executed when the operation completes.

| user_arg |
|-----------------------------|
| quadword (unsigned) (Alpha) |
| longword (unsigned) (VAX) |
| read only |
| by 64-bit value (Alpha) |
| |

The parameter to be passed to the AST routine.

| recv_buf | |
|----------------|---------------------------------------|
| OpenVMS usage: | byte_stream |
| type: | character-coded text string |
| access: | read only |
| mechanism: | by 32-bit or 64-bit reference (Alpha) |
| | by 32-bit reference (VAX) |

The 32-bit or 64-bit address (on Alpha systems) or the 32-bit address (on VAX systems) of the buffer to receive the incoming data. The length of this buffer is specified by the argument **recv_buf_len**.

recv_buf_len

| OpenVMS usage: | buffer_length |
|----------------|---------------------|
| type: | longword (unsigned) |
| access: | read only |
| mechanism: | by value |

The length (in bytes) of the buffer available to hold the incoming data. This value specifies the length of the buffer **recv_buf**.

IOS_ICC Arguments:

recvlen (output)

| OpenVMS usage: | longword unsigned |
|----------------|---------------------|
| type: | longword (unsigned) |
| access: | write only |
| mechanism: | by value |

This parameter is returned in the **ios_icc**. \$ICC_RECEIVE writes the actual length of the incoming data message received from the target application (in bytes) into offset **ios_icc\$l_rcv_len** of the **ios_icc**.

request_handle (output)

| OpenVMS usage: | request_id |
|----------------|---------------------|
| type: | longword (unsigned) |
| access: | write only |
| mechanism: | by value |

This parameter is returned in the **ios_icc**. \$ICC_RECEIVE writes the Request/Response handle into offset **ios_icc\$l_req_handle** of the **ios_icc**. The **request_handle** argument is nonzero if the application is expected to reply to this message.

reply_len (output)

OpenVMS usage:longword_unsignedtype:longword (unsigned)access:write onlymechanism:by value

This parameter is returned in the **ios_icc**. The \$ICC_RECEIVE service writes the maximum length (in bytes) of the expected Reply message into offset **ios_icc\$l_reply_len** of the **ios_icc**, if **request_handle** is nonzero.

Description

This service receives a single message over a connection. If a Request ID is returned at completion, the partner has used a Transceive system service and requires data to be returned with a Reply service.

For efficiency reasons, the number of parameters on this routine has been limited to six parameters. Three additional values are returned by the **ios_icc** data structure.

Required Access or Privileges

None.

Required Quota BYTLM

Related Services

\$ICC_ACCEPT, \$ICC_CLOSE_ASSOC, \$ICC_CONNECT, \$ICC_CONNECTW, \$ICC_DISCONNECT, \$ICC_DISCONNECTW, \$ICC_OPEN_ASSOC, \$ICC_RECEIVEW, \$ICC_REJECT, \$ICC_REPLY, \$ICC_REPLYW, \$ICC_TRANSCEIVE, \$ICC_TRANSCEIVEW, \$ICC_TRANSMIT, \$ICC_TRANSMITW

| SS\$_NORMAL | Normal completion. |
|--------------------|--|
| SS\$_ACCVIO | Access violation on parameter. |
| SS\$_EXBYTLM | Insufficient byte count quota. |
| SS\$_EXQUOTA | One or more process quotas has been exceeded. |
| SS\$_INSFARG | Too few arguments supplied. |
| SS\$_IVCHAN | Unknown connection specified or invalid connection handle. |
| SS\$_IVMODE | Attempted to use a connection from a more privileged access mode than the mode in which it was opened. |
| SS\$_LINKDISCON | The connection has been disconnected. |
| SS\$_SYNCH | If synchronous mode was requested at connection time, this return value indicates that completion has already occurred and the AST routine, if specified, will not be called. |
| SS\$_TOO_MANY_ARGS | Too many arguments specified. |
| SS\$_WRONGSTATE | Connection is in the wrong state for the request. |

\$ICC_RECEIVEW Receive and Wait for Intra-Cluster Communications (ICC)

The Intra-Cluster Communications Receive and Wait service queues a receive request to the specified connection.

The \$ICC_RECEIVEW service completes synchronously; that is, it returns to the caller with data.

For asynchronous completion, use the \$ICC_RECEIVE service; \$ICC_RECEIVE returns to the caller as soon as the receive request is queued, without waiting for data on the connection.

On Alpha, this service accepts 64-bit addresses.

Format

SYS\$ICC_RECEIVEW conn_handle ,ios_icc ,[astadr] ,[astprm] ,recv_buf ,recv_buf_len

C Prototype:

\$ICC_REJECT Reject for Intra-Cluster Communications (ICC)

Refuses a connection request.

On Alpha systems, this service accepts 64-bit addresses.

Format

SYS\$ICC_REJECT conn_handle, [reject_buf], [reject_buf_len], [reason]

C Prototype:

int sys\$icc_reject (unsigned int conn_handle, char * reject_buf, unsigned int reject_buf_len, unsigned int reason);

Arguments

| conn_handle | |
|----------------|---------------------|
| OpenVMS usage: | connection_id |
| type: | longword (unsigned) |
| access: | read only |
| mechanism: | by value |
| | |

The handle of the requested connection.

reject_buf

| OpenVMS usage: | byte_stream |
|----------------|---------------------------------------|
| type: | character-coded text string |
| access: | read only |
| mechanism: | by 32-bit or 64-bit reference (Alpha) |
| | by 32-bit reference (VAX) |

A buffer of up to 1000 bytes of reject data to be sent to the source of the connection at the completion of the rejection process.

reject_buf_len

| OpenVMS usage: | buffer_length |
|----------------|---------------------|
| type: | longword (unsigned) |
| access: | read only |
| mechanism: | by value |

The number of bytes in **reject_buf** to be sent.

reason

| OpenVMS usage: | cond_code |
|----------------|---------------------|
| type: | longword (unsigned) |
| access: | read only |
| mechanism: | by value |

User-specified reject reason code to be supplied to the remote application.

Default = SS\$_REJECT

Description

This service is used by a server to refuse an incoming connection request. The SICC_REJECT service may only be called after receiving a connection request AST. After the completion of the service, the client is notified that the connection was not opened.

Required Access or Privileges None.

Required Quota

None.

Related Services

\$ICC_ACCEPT, \$ICC_CLOSE_ASSOC, \$ICC_CONNECT, \$ICC_CONNECTW, \$ICC_DISCONNECT, \$ICC_DISCONNECTW, \$ICC_OPEN_ASSOC, \$ICC_RECEIVE, \$ICC_RECEIVEW, \$ICC_REPLY, \$ICC_REPLYW, \$ICC_TRANSCEIVE, \$ICC_TRANSCEIVEW, \$ICC_TRANSMIT, \$ICC_TRANSMITW

| SS\$_NORMAL | Normal completion. |
|--------------------|--|
| SS\$_ACCVIO | Access violation on parameter. |
| SS\$_BADPARAM | Bad parameter value specified. |
| SS\$_CLEARED | Remote association closed the link before it was rejected. |
| SS\$_INSFARG | Too few arguments supplied. |
| SS\$_IVCHAN | Connection not found or Invalid connection handle. |
| SS\$_LINKDISCON | The transport layer has initiated disconnect before the Reject could be sent to the requester. |
| SS\$_TOO_MANY_ARGS | Too many arguments specified. |
| SS\$_WRONGSTATE | Connection is already open and cannot be rejected. To close the connection, call \$ICC_DISCONNECT. |

\$ICC_REPLY Reply for Intra-Cluster Communications (ICC)

Sends a single message over a connection. This service is used in response to the reception of a Request Handle in a previous \$ICC_RECEIVE system service.

On Alpha systems, this service accepts 64-bit addresses.

Format

SYS\$ICC_REPLY conn_handle ,ios_icc ,[astadr] ,[astprm] ,reply_buf ,reply_len

C Prototype:

Arguments

| conn_handle | |
|----------------|---------------------|
| OpenVMS usage: | connection_id |
| type: | longword (unsigned) |
| access: | read only |
| mechanism: | by value |

The handle of the fully established connection.

| ios_icc | |
|----------------|---------------------------------------|
| OpenVMS usage: | io_status_block |
| type: | quadword (unsigned) |
| access: | modify |
| mechanism: | by 32-bit or 64-bit reference (Alpha) |
| | by 32-bit reference (VAX) |

I/O status block:

| | +2 | 0 |
|-----------------------|----------------------|---------|
| Undefined | Completion status | |
| ios_icc\$1_replyto_ha | ndle: request_handle | +4 |
| | VM-04 | 165A-AI |

Completion status values:

SS\$_NORMAL, SS\$_EXQUOTA, SS\$_INSFMEM, SS\$_LINKABORT, SS\$_LINKDISCON

astadr

| OpenVMS usage: | ast_procedure |
|----------------|---|
| type: | procedure_entry_mask |
| access: | call without stack unwinding |
| mechanism: | by 32-bit or 64-bit linkage reference (Alpha) |
| | by 32-bit reference (VAX) |

The AST routine to be executed when the operation completes.

System Service Descriptions \$ICC_REPLY

astprm

| OpenVMS usage: | user_arg |
|----------------|--|
| type: | quadword (unsigned) (Alpha), longword (unsigned) (VAX) |
| access: | read only |
| mechanism: | by 64-bit value (Alpha) |
| | by 32-bit value (VAX) |

The parameter to be passed to the AST routine.

reply_buf

| OpenVMS usage: | byte_stream |
|----------------|---------------------------------------|
| type: | character-coded text string |
| access: | read only |
| mechanism: | by 32-bit or 64-bit reference (Alpha) |
| | by 32-bit reference (VAX) |

The 32-bit or 64-bit address (on Alpha systems) or the 32-bit address (on VAX systems) of the buffer containing the reply data to be sent. The length of this buffer is specified by the argument **reply_len**.

reply_len

| OpenVMS usage: | buffer_length |
|----------------|---------------------|
| type: | longword (unsigned) |
| access: | read only |
| mechanism: | by value |

The length (in bytes) of the reply data to be sent over the connection. This value specifies the length of the buffer **reply_buf**. ICC segments larger buffers internally.

The maximum Reply length is the smaller of the Reply buffer size supplied in the SICC_RECEIVE call, or 1MB.

IOS_ICC Argument:

request handle (input)

| • - • | . , |
|----------------|---------------------|
| OpenVMS usage: | request_id |
| type: | longword (unsigned) |
| access: | read only |
| mechanism: | by value |

This parameter is passed through the **ios_icc**. The Request/Response handle from the received Transceive request is placed at offset **ios_icc\$l_replyto_handle** of the **ios_icc**.

Description

This service is almost identical to the \$ICC_TRANSMIT system service in that it sends a single message over a connection. The only difference is that it is used in response to the reception of a Request Handle in a previous Receive Data system service.

When completion is signaled by calling the AST (if supplied), the data has been delivered to the communications system, but not necessarily to the application at the other end of the connection. The user can reuse the buffer after completion has been signaled.

Alternatively, if the synchronous completion option was requested at connection time, the service may return the optional success status, SS\$_SYNCH. When SS\$_SYNCH is returned, completion has occurred, and no AST will be delivered.

Required Access or Privileges

None.

Required Quota

BYTLM (for Reply buffer)

Related Services

\$ICC_ACCEPT, \$ICC_CLOSE_ASSOC, \$ICC_CONNECT, \$ICC_CONNECTW, \$ICC_DISCONNECT, \$ICC_DISCONNECTW, \$ICC_OPEN_ASSOC, \$ICC_RECEIVE, \$ICC_RECEIVEW, \$ICC_REJECT, \$ICC_REPLYW, \$ICC_TRANSCEIVE, \$ICC_TRANSCEIVEW, \$ICC_TRANSMIT, \$ICC_TRANSMITW

| SS\$_NORMAL | Normal completion. |
|--------------------|--|
| SS\$_ACCVIO | Access violation on parameter. |
| SS\$_BADPARAM | Bad parameter value specified. |
| SS\$_EXBYTLM | Insufficient byte count quota. |
| SS\$_INSFARG | Too few arguments supplied. |
| SS\$_IVCHAN | Unknown connection specified or invalid connection handle. |
| SS\$_IVMODE | Attempted to use a connection from a more privileged access mode than the mode in which it was opened. |
| SS\$_LINKDISCON | An Incoming disconnect event is already in progress. |
| SS\$_NOSUCHID | The request_handle is invalid. |
| SS\$_SYNCH | If synchronous mode was requested at connection time, this return value indicates that completion has already occurred and the AST routine, if specified, will not be called. |
| SS\$_TOO_MANY_ARGS | Too many arguments specified. |
| SS\$_WRONGSTATE | Connection is in the wrong state for the request. |

\$ICC_REPLYW Reply and Wait for Intra-Cluster Communications (ICC)

The Intra-Cluster Communications Reply and Wait service transmits a single message over a connection in response to a *\$ICC_TRANSCEIVE[W]* request.

The \$ICC_REPLYW service completes synchronously; that is, it returns to the caller when the underlying transport layer has released use of the reply buffer.

For asynchronous completion, use the \$ICC_REPLY service; \$ICC_REPLY returns to the caller as soon as the transmission request has been queued to the transport layer, without waiting for notification that the transport layer has released control of the data buffer.

On Alpha, this service accepts 64-bit addresses.

Format

SYS\$ICC_REPLYW conn_handle, ios_icc, [astadr], [astprm], reply_buf, reply_len

C Prototype:

\$ICC_TRANSCEIVE Transceive for Intra-Cluster Communications (ICC)

Sends a single message over a connection and then waits for a reply. On Alpha systems, this service accepts 64-bit addresses.

Format

SYS\$ICC_TRANSCEIVE conn_handle ,ios_icc ,[astadr] ,[astprm] ,send_buf ,send_len

C Prototype:

Arguments

| conn_handle | |
|----------------|---------------------|
| OpenVMS usage: | connection_id |
| type: | longword (unsigned) |
| access: | read only |
| mechanism: | by value |

The handle of the fully established (open) connection.

| ios_icc | |
|----------------|---------------------------------------|
| OpenVMS usage: | io_status_block |
| type: | five longwords (unsigned) |
| access: | modify |
| mechanism: | by 32-bit or 64-bit reference (Alpha) |
| | by 32-bit reference (VAX) |

I/O status block:

| | +2 | 0 |
|----------------------|---------------------|-------------|
| Undefined | Completion status | |
| ios_icc\$1_txrcv_len | : returned_data_len | +4 |
| ios_icc\$a_reply_ | buffer: reply_buf | +8 |
| | | +12 |
| ios_icc\$1_txreply_ | len: reply_buf_len | +16 |
| | | 0.4000.0.01 |

VM-0466A-AI

Completion status values:

SS\$_NORMAL, SS\$_EXQUOTA, SS\$_INSFMEM, SS\$_BUFOVFL, SS\$_LINKABORT, SS\$_LINKDISCON

astadr

| OpenVMS usage: | ast_procedure |
|----------------|---|
| type: | procedure_entry_mask |
| access: | call without stack unwinding |
| mechanism: | by 32-bit or 64-bit linkage reference (Alpha) |
| | by 32-bit reference (VAX) |

The AST routine to be executed when the operation completes.

astprm

| OpenVMS usage: | user_arg |
|----------------|--|
| type: | quadword (unsigned) (Alpha), longword (unsigned) (VAX) |
| access: | read only |
| mechanism: | by 64-bit value (Alpha) |
| | by 32-bit value (VAX) |

The parameter to be passed to the AST routine.

send_buf

| OpenVMS usage: | byte_stream |
|----------------|---------------------------------------|
| type: | character-coded text string |
| access: | read only |
| mechanism: | by 32-bit or 64-bit reference (Alpha) |
| | by 32-bit reference (VAX) |

The 32-bit or 64-bit address (on Alpha systems) or the 32-bit address (on VAX systems) of the buffer containing the data to be sent. The length of this buffer is specified by the argument **send_len**.

send_len

| OpenVMS usage: | buffer size |
|----------------|---------------------|
| type: | longword (unsigned) |
| access: | read only |
| mechanism: | by value |

The length (in bytes) of the data to be sent over the connection. This value specifies the length of the buffer **send_buf**.

IOS_ICC Arguments:

returned_data_len (output)

| OpenVMS usage: | longword_unsigned |
|----------------|---------------------|
| type: | longword (unsigned) |
| access: | write only |
| mechanism: | by value |

This parameter is passed through the **ios_icc**. The \$ICC_TRANSCEIVE service writes the actual length (in bytes) of the reply data received into offset **ios_icc\$l_txrcv_len** of the **ios_icc**. This value represents how much data in **reply_buf** was returned by the target application.

reply_buf (input)

| OpenVMS usage: | byte_stream |
|----------------|---------------------------------------|
| type: | character-coded text string |
| access: | write only |
| mechanism: | by 32-bit or 64-bit reference (Alpha) |
| | by 32-bit reference (VAX) |

This parameter is passed through the **ios_icc**. The 32-bit or 64-bit address (on Alpha systems) or the 32-bit address (on VAX systems) of the buffer available to receive the incoming reply message is placed in offset **ios_icc\$a_reply_buffer** of the **ios_icc**.

reply_buf_len (input)

| OpenVMS usage: | buffer_size |
|----------------|---------------------|
| type: | longword (unsigned) |
| access: | read only |
| mechanism: | by value |

This parameter is passed through the **ios_icc**. The length (in bytes) of the buffer to receive the reply message. This value specifies the length of the buffer **reply_buf**. This value is placed in offset **ios_icc\$l_txreply_len** of the **ios_icc**.

Description

This service sends a single message over a connection and then waits for a reply. When completion is signaled by calling the AST (if supplied), the data has been delivered to the application at the other end of the connection and that application has delivered a reply, now present in the reply buffer. The user can reuse the send and reply buffers after completion.

For efficiency reasons, the number of parameters on this routine has been limited to six parameters. Three additional parameters are passed by the **ios_icc** data structure.

Required Access or Privileges None.

Required Quota BYTLM (Send and Reply buffers)

Related Services

\$ICC_ACCEPT, \$ICC_CLOSE_ASSOC, \$ICC_CONNECT, \$ICC_CONNECTW, \$ICC_DISCONNECT, \$ICC_DISCONNECTW, \$ICC_OPEN_ASSOC, \$ICC_RECEIVE, \$ICC_RECEIVEW, \$ICC_REJECT, \$ICC_REPLY, \$ICC_REPLYW, \$ICC_TRANSCEIVEW, \$ICC_TRANSMIT, \$ICC_TRANSMITW

| SS\$_NORMAL | Normal completion. |
|-----------------|--|
| SS\$_ACCVIO | Access violation on parameter. |
| SS\$_BADPARAM | Bad parameter value specified. |
| SS\$_EXBYTLM | Insufficient byte count quota. |
| SS\$_INSFARG | Too few arguments were supplied. |
| SS\$_INSFMEM | Insufficient process or system memory to complete the request. |
| SS\$_IVCHAN | Unknown connection specified or invalid connection handle. |
| SS\$_IVMODE | Attempted to use a connection from a more privileged access mode than the mode in which it was opened. |
| SS\$_LINKDISCON | An Incoming disconnect event is in progress. |

System Service Descriptions \$ICC_TRANSCEIVE

| SS\$_SYNCH | If synchronous mode was requested at connection time, this return value indicates that completion has already occurred and the AST routine, if specified, will not be called. |
|---------------------------------------|--|
| SS\$_TOO_MANY_ARGS SS\$_WRONGSTATE | Too many arguments were specified. |
| 555_WROINGSTATE | Connection is in wrong state for request. |

\$ICC_TRANSCEIVEW Transceive and Wait for Intra-Cluster Communications (ICC)

Sends a single message over a connection and waits for a reply.

The \$ICC_TRANSCEIVEW service completes synchronously; that is, it returns to the caller when the data from the reply is available.

For asynchronous completion, use the \$ICC_TRANSCEIVE service; \$ICC_TRANSCEIVE returns to the caller when the transmit portion of the tranceive request has been queued to the transport layer, but without waiting for notification that the transport layer has released control of the data buffer or for the reply data from the receiving end of the connection.

On Alpha, this service accepts 64-bit addresses.

Format

SYS\$ICC_TRANSCEIVEW conn_handle ,ios_icc ,[astadr] ,[astprm] ,send_buf ,send_len

C Prototype:

\$ICC_TRANSMIT Transmit for Intra-Cluster Communications (ICC)

Sends a single message over a connection.

On Alpha systems, this service accepts 64-bit addresses.

Format

SYS\$ICC_TRANSMIT conn_handle ,ios_icc ,[astadr] ,[astprm] ,send_buf ,send_len

C Prototype:

Arguments

| conn_handle | |
|----------------|---------------------|
| OpenVMS usage: | connection_id |
| type: | longword (unsigned) |
| access: | read only |
| mechanism: | by value |
| | |

The handle of the fully established (open) connection to send the data over.

ios_icc

| OpenVMS usage: | ios_status_block |
|----------------|---------------------------------------|
| type: | structure IOS_ICC |
| access: | write only |
| mechanism: | by 32-bit or 64-bit reference (Alpha) |
| | by 32-bit reference (VAX) |
| | |

I/O status block:

| | +2 0 |
|-----------|-------------------|
| Undefined | Completion status |
| Un | used |
| | +6 +4 |
| | VM-0467A-AI |

Completion status values:

SS\$_NORMAL, SS\$_EXQUOTA, SS\$_INSFMEM, SS\$_LINKABORT, SS\$_LINKDISCON

astadr

| OpenVMS usage: | ast_procedure |
|----------------|---|
| type: | procedure_entry_mask |
| access: | call without stack unwinding |
| mechanism: | by 32-bit or 64-bit linkage reference (Alpha) |
| | by 32-bit reference (VAX) |

The AST routine to be executed when the operation completes.

astprm

| OpenVMS usage: | user_arg |
|----------------|--|
| type: | quadword (unsigned) (Alpha), longword (unsigned) (VAX) |
| access: | read only |
| mechanism: | by 64-bit value (Alpha) |
| | by 32-bit value (VAX) |

The parameter to be passed to the AST routine.

send_buf

| OpenVMS usage: | byte_stream |
|----------------|---------------------------------------|
| type: | character-coded text string |
| access: | read only |
| mechanism: | by 32-bit or 64-bit reference (Alpha) |
| | by 32-bit reference (VAX) |

The 32-bit or 64-bit address (on Alpha systems) or the 32-bit address (on VAX systems) of the buffer containing the data to be sent. The length of this buffer is specified by the argument **send_len**.

send_len

| OpenVMS usage: | buffer_length |
|----------------|---------------------|
| type: | longword (unsigned) |
| access: | read only |
| mechanism: | by value |

The length (in bytes) of the data to be sent over the connection. This value specifies the length of the buffer **send_buf**. The maximum transmission size is 1MB.

Description

This service sends a single message over a connection. When completion is signalled by calling the AST (if supplied), the data has been delivered to the communications system, but not necessarily to the system or application at the other end of the connection. After completion, the user can reuse the buffer.

Alternatively, if the synchronous completion option was requested at connection time, the service may return the optional success status, SS\$_SYNCH. When SS\$_SYNCH is returned, completion has occurred, and no AST will be delivered.

Required Access or Privileges None.

Required Quota BYTLM (send_buf)

Related Services

\$ICC_ACCEPT, \$ICC_CLOSE_ASSOC, \$ICC_CONNECT, \$ICC_CONNECTW, \$ICC_DISCONNECT, \$ICC_DISCONNECTW, \$ICC_OPEN_ASSOC, \$ICC_RECEIVE, \$ICC_RECEIVEW, \$ICC_REJECT, \$ICC_REPLY, \$ICC_REPLYW, \$ICC_TRANSCEIVE, \$ICC_TRANSCEIVEW, \$ICC_TRANSMITW

| SS\$_NORMAL | Normal completion. |
|--------------------|--|
| SS\$_ACCVIO | Access violation on parameter. |
| SS\$_BADPARAM | Bad parameter value specified. |
| SS\$_EXBYTLM | Insufficient byte count quota. |
| SS\$_INSFARG | Too few arguments were supplied. |
| SS\$_INSFMEM | Insufficient process or system memory to complete the request. |
| SS\$_IVCHAN | Unknown connection specified or invalid connection handle. |
| SS\$_IVMODE | Attempted to use a connection from a more privileged access mode than the mode in which it was opened. |
| SS\$_LINKDISCON | An Incoming disconnect event is in progress. |
| SS\$_SYNCH | If synchronous mode was requested at connection time, this return value indicates that completion has already occurred and the AST routine, if specified, will not be called. |
| SS\$_TOO_MANY_ARGS | Too many arguments were specified. |
| SS\$_WRONGSTATE | Connection is in the wrong state for the request. |

\$ICC_TRANSMITW Transmit and Wait for Intra-Cluster Communications (ICC)

Sends a single message over a connection.

The \$ICC_TRANSMITW service completes synchronously; that is, it returns to the caller when the underlying transport layer has released use of the Transmit buffer. This does not mean that the data has been received by the partner application.

For asynchronous completion, use the \$ICC_TRANSMIT service. The \$ICC_TRANSMIT service returns to the caller as soon as the transmission request has been queued to the transport layer, without waiting for notification that the transport layer has released control of the data buffer.

On Alpha, this service accepts 64-bit addresses.

Format

SYS\$ICC_TRANSMITW conn_handle ,ios_icc ,[astadr] ,[astprm] ,send_buf ,send_len

C Prototype:

\$IDTOASC Translate Identifier to Identifier Name

Translates the specified identifier value to its identifier name.

On Alpha systems, this service accepts 64-bit addresses.

Format

SYS\$IDTOASC id ,[namlen] ,[nambuf] ,[resid] ,[attrib] ,[contxt]

C Prototype

int sys\$idtoasc (unsigned int id, unsigned short int *namlen, void *nambuf, unsigned int *resid, unsigned int *attrib, unsigned int *contxt);

Arguments

| ~ |
|---|
| u |
| |

| OpenVMS usage: | rights_id |
|----------------|---------------------|
| type: | longword (unsigned) |
| access: | read only |
| mechanism: | by value |

Binary identifier value translated by \$IDTOASC. The **id** argument is a longword containing the binary value of the identifier. To determine the identifier names of all identifiers in the rights database, you specify **id** as -1 and call \$IDTOASC repeatedly until it returns the status code SS\$_NOSUCHID. The identifiers are returned in alphabetical order.

namlen

| OpenVMS usage: | word_unsigned |
|----------------|------------------------------------|
| type: | word (unsigned) |
| access: | write only |
| mechanism: | by 32- or 64-bit reference (Alpha) |
| | by 32-bit reference (VAX) |

Number of characters in the identifier name translated by \$IDTOASC. The **namlen** argument is the 32- or 64-bit address (on Alpha systems) or the 32-bit address (on VAX systems) of a word containing the length of the identifier name written to **nambuf**.

nambuf

| OpenVMS usage: | char_string |
|----------------|--|
| type: | character-coded text string |
| access: | write only |
| mechanism: | by 32- or 64-bit descriptor-fixed-length string descriptor |
| | (Alpha) |
| | by 32-bit descriptor-fixed-length string descriptor (VAX) |

Identifier name text string returned when \$IDTOASC completes the translation. The **nambuf** argument is the 32- or 64-bit address (on Alpha systems) or the 32-bit address (on VAX systems) of a descriptor pointing to the buffer in which the identifier name is written.

| resid | |
|----------------|------------------------------------|
| OpenVMS usage: | rights_id |
| type: | longword (unsigned) |
| access: | write only |
| mechanism: | by 32- or 64-bit reference (Alpha) |
| | by 32-bit reference (VAX) |

Identifier value of the identifier name returned in **nambuf**. The **resid** argument is the 32- or 64-bit address (on Alpha systems) or the 32-bit address (on VAX systems) of a longword containing the 32-bit code of the identifier.

attrib

| OpenVMS usage: | mask_longword |
|----------------|---------------------------------------|
| type: | longword (unsigned) |
| access: | write only |
| mechanism: | by by 32- or 64-bit reference (Alpha) |
| | by 32-bit reference (VAX) |

Mask of attributes associated with the identifier returned in **resid**. The **attrib** argument is the 32- or 64-bit address (on Alpha systems) or the 32-bit address (on VAX systems) of a longword containing the attribute mask.

Symbol values are offsets to the bits within the longword. You can also obtain the values as masks with the appropriate bit set using the prefix KGB\$M rather than KGB\$V. The following symbols for each bit position are defined in the system macro library (\$KGBDEF):

| Bit Position | Meaning When Set |
|--------------------|---|
| KGB\$V_DYNAMIC | Allows holders of the identifier to remove it from or add it to the process rights list using the DCL command SET RIGHTS_ LIST. |
| KGB\$V_NAME_HIDDEN | Allows holders of an identifier to have it translated, either from binary to ASCII or vice versa, but prevents unauthorized users from translating the identifier. |
| KGB\$V_NOACCESS | Makes any access rights of the identifier null and void. This attribute is intended as a modifier for a resource identifier or the Subsystem attribute. |
| KGB\$V_RESOURCE | Allows holders of an identifier to charge disk space to the identifier. It is used only for file objects. |
| KGB\$V_SUBSYSTEM | Allows holders of the identifier to create and maintain protected subsystems by assigning the Subsystem ACE to the application images in the subsystem. |

contxt

| OpenVMS usage: | context |
|----------------|------------------------------------|
| type: | longword (unsigned) |
| access: | modify |
| mechanism: | by 32- or 64-bit reference (Alpha) |
| | by 32-bit reference (VAX) |

System Service Descriptions \$IDTOASC

Context value used when repeatedly calling \$IDTOASC. The **contxt** argument is the 32- or 64-bit address (on Alpha systems) or the 32-bit address (on VAX systems) of a longword used while \$IDTOASC searches for all identifiers. The context value must be initialized to the value 0, and the resulting context of each call to \$IDTOASC must be presented to each subsequent call. After **contxt** is passed to \$IDTOASC, you must not modify its value.

Description

The Translate Identifier to Identifier Name service translates the specified binary identifier value to an identifier name. While the primary purpose of this service is to translate the specified identifier to its name, you can also use it to find all identifiers in the rights database. Owner or read access to the rights database is required. To determine all the identifiers, call \$IDTOASC repeatedly until it returns the status code SS\$_NOSUCHID. When SS\$_NOSUCHID is returned, \$IDTOASC has returned all the identifiers, cleared the context value, and deallocated the record stream.

If you complete your calls to \$IDTOASC before SS\$_NOSUCHID is returned, use \$FINISH_RDB to clear the context value and deallocate the record stream.

When you use wildcards with this service, the records are returned in identifier name order.

Required Access or Privileges

None, unless the **id** argument is NAME_HIDDEN, in which case you must hold the identifier or have read access to the rights list.

Required Quota

None

Related Services

\$ADD_HOLDER, \$ADD_IDENT, \$ASCTOID, \$CHECK_ACCESS, \$CHKPRO, \$CREATE_RDB, \$ERAPAT, \$FIND_HELD, \$FIND_HOLDER, \$FINISH_RDB, \$FORMAT_ACL, \$FORMAT_AUDIT, \$GET_SECURITY, \$GRANTID, \$HASH_ PASSWORD, \$MOD_HOLDER, \$MOD_IDENT, \$MTACCESS, \$PARSE_ACL, \$REM_HOLDER, \$REM_IDENT, \$REVOKID, \$SET_SECURITY

| SS\$_NORMAL | The service completed successfully. |
|---------------|---|
| SS\$_ACCVIO | The namlen , nambuf , resid , attrib , or contxt argument cannot be written by the caller. |
| SS\$_INSFMEM | The process dynamic memory is insufficient for opening the rights database. |
| SS\$_IVCHAN | The contents of the context longword are not valid. |
| SS\$_IVIDENT | The specified identifier is of invalid format. |
| SS\$_NOIOCHAN | No more rights database context streams are available. |

| SS\$_NORIGHTSDB | The rights database does not exist. |
|-----------------|---|
| SS\$_NOSUCHID | The specified identifier name does not exist in the rights database, or the entire rights database |
| | has been searched if the ID is -1 . |

Because the rights database is an indexed file that you access with OpenVMS RMS, this service can also return RMS status codes associated with operations on indexed files. For descriptions of these status codes, refer to the *OpenVMS Record Management Services Reference Manual*.

\$IEEE_SET_FP_CONTROL (Alpha Only) Set IEEE Floating-Point Control Register

On Alpha systems, modifies the software IEEE floating-point control register and, optionally, returns the previous register value.

The service provides the mechanism to set the specified bits in the IEEE floatingpoint control register, to clear the specified bits in the register, and to swap the values of the register.

Format

SYS\$IEEE_SET_FP_CONTROL [clrmsk],[setmsk],[prvmsk]

C Prototype

int sys\$ieee_set_fp_control (struct _ieee *clrmsk, struct _ieee *setmsk, struct _ieee *prvmsk);

Arguments

clrmsk

| OpenVMS usage: | mask_quadword |
|----------------|---------------------|
| type: | quadword (unsigned) |
| access: | read only |
| mechanism: | by reference |

Address of a quadword bit mask to be cleared in the IEEE floating-point control register.

The \$IEEEDEF macro defines symbols for the floating-point control register. Table SYS2–2 shows the symbols, their corresponding masks, and their meaning:

| Symbol | Mask | Meaning |
|-------------------------|--------|-----------------------------------|
| IEEE\$M_TRAP_ENABLE_INV | 2 | Invalid operation |
| IEEE\$M_TRAP_ENABLE_DZE | 4 | Divide by 0 |
| IEEE\$M_TRAP_ENABLE_OVF | 8 | Overflow |
| IEEE\$M_TRAP_ENABLE_UNF | 10 | Underflow |
| IEEE\$M_TRAP_ENABLE_INE | 20 | Inexact |
| IEEE\$M_MAP_UMZ | 4000 | Underflows are mapped to 0.0 |
| IEEE\$M_INHERIT | 8000 | Inherit FP state on thread create |
| IEEE\$M_STATUS_INV | 20000 | Invalid operation |
| IEEE\$M_STATUS_DZE | 40000 | Divide by 0 |
| IEEE\$M_STATUS_OVF | 80000 | Overflow |
| IEEE\$M_STATUS_UNF | 100000 | Underflow |
| | | (continued on next page) |

Table SYS2–2 Format of the IEEE Floating-Point Control Register (Alpha Only)

System Service Descriptions \$IEEE_SET_FP_CONTROL (Alpha Only)

| Symbol | Mask | Meaning |
|--------------------|--------|---------|
| IEEE\$M_STATUS_INE | 200000 | Inexact |

Table SYS2–2 (Cont.) Format of the IEEE Floating-Point Control Register (Alpha Only)

setmsk

OpenVMS usage:mask_quadwordtype:quadword (unsigned)access:read onlymechanism:by reference

Address of a quadword bit mask to be set in the IEEE floating-point control register.

Table SYS2–2 shows the format of the IEEE floating-point control register.

prvmsk

| OpenVMS usage: | mask_quadword |
|----------------|---------------------|
| type: | quadword (unsigned) |
| access: | write only |
| mechanism: | by reference |

Address of a quadword to receive the previous value of the IEEE floating-point control register.

Description

The Set IEEE Floating-Point Control Register service updates the IEEE floatingpoint control register, maintained by the operating system, with the values supplied by the calling program.

The following steps are used to update the register:

- 1. If the **prvmsk** argument is specified, \$IEEE_SET_FP_CONTROL first reads the previous value of the IEEE floating-point control register.
- 2. If the **clrmsk** argument is specified, \$IEEE_SET_FP_CONTROL then clears the specified bit masks in the **clrmsk** argument.
- 3. If the **setmsk** argument is specified, SIEEE_SET_FP_CONTROL then sets the specified bit masks in the **setmsk** argument.

A program can swap the IEEE floating-point control register (that is, save the old value and specify a new value) by specifying the following:

- The clrmsk argument with the address of a quadword of all 1s
- The **setmsk** argument with the address of a quadword that holds the new register value
- The **prvmsk** argument with the address of a quadword to save the old register value

Required Access or Privilege None

Required Quota None

System Service Descriptions \$IEEE_SET_FP_CONTROL (Alpha Only)

| SS\$_NORMAL | The service completed successfully. |
|-------------|---|
| SS\$_ACCVIO | The specified argument cannot be read or cannot |
| | be written. |

\$INIT_SYS_ALIGN_FAULT_REPORT (Alpha Only) Initialize System Alignment Fault Reporting

On Alpha systems, initializes system process alignment fault reporting. This service accepts 64-bit addresses.

Format

SYS\$INIT_SYS_ALIGN_FAULT_REPORT match_table ,buffer_size ,flags

C Prototype

int sys\$init_sys_align_fault_report (void *match_table, int buffer_size, unsigned int flags);

Arguments

| match_table | |
|----------------|-------------------------------|
| OpenVMS usage: | address |
| type: | longword (unsigned) |
| access: | read |
| mechanism: | by 32-bit or 64-bit reference |

Describes the system fault match table. The **match_table** argument is the 32-bit or 64-bit virtual address of an array of longwords describing the system fault match table. The first longword is the number of match entries; the remaining longwords are the match entries.

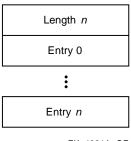
The match table is used to restrict the number of alignment faults reported. Each entry in the table is a bit mask divided into three groups: mode bits, program counter (PC) space bits, and virtual address (VA) space bits.

The following table lists the symbols that can be used to define these bits:

| Bit Type | Symbols | |
|----------------------|--------------------|---------------------|
| Mode bits | AME\$M_KERNEL_MODE | Kernel mode |
| | AME\$M_EXEC_MODE | Executive mode |
| | AME\$M_SUPER_MODE | Supervisor mode |
| | AME\$M_USER_MODE | User mode |
| Program counter bits | AME\$M_USER_PC | PC in User space |
| | AME\$M_SYSTEM_PC | PC in System space |
| Virtual address bits | AME\$M_SYSTEM_VA | VA in System space |
| | AME\$M_USER_VA_P0 | VA in User P0 space |
| | AME\$M_USER_VA_P1 | VA in User P1 space |
| | AME\$M_USER_VA_P2 | VA in User P2 space |

The following diagram illustrates the data structure of the match table:

System Service Descriptions \$INIT_SYS_ALIGN_FAULT_REPORT (Alpha Only)



ZK-4981A-GE

When an alignment fault occurs, a fault bit mask is created with one bit set in each group. The alignment fault handler then compares this fault bit mask against each entry in the match table. If the fault bit mask is a subset of an entry in the match table, the fault is reported.

buffer_size

| OpenVMS usage: | byte count |
|----------------|-------------------|
| type: | longword (signed) |
| access: | read |
| mechanism: | by value |

The number of bytes to allocate, from nonpaged pool, to save the alignment fault data. The buffer you allocate must be sufficient to accommodate one data item of the size specified in the **flags** argument.

flags

| OpenVMS usage: | mask_longword |
|----------------|---------------------|
| type: | longword (unsigned) |
| access: | read only |
| mechanism: | by value |

Flag bit mask specifying options for the \$GET_SYS_ALIGN_FAULT_DATA operation.

If the **flags** argument is 0, data items of size AFR\$K_VMS_LENGTH will be returned. If the **flags** argument is AFR\$M_USER_INFO, the user name and image name are added to each data item and they are returned in a buffer of length AFR\$K_EXTENDED_LENGTH. If the user name and image name are not available, an empty string is returned in the data item.

Description

The Initialize System Alignment Fault Reporting service initializes system alignment fault reporting.

System alignment faults must be written to a buffer. The following diagram illustrates the format in which system alignment fault data is saved in the buffer:

| 63 | | (|
|----|-----------------|---|
| | AFR\$Q_FAULT_PC | |
| | AFR\$Q_FAULT_VA | |
| | AFR\$Q_RESERVED | |

ZK-4982A-GE

Only one user on a system can initialize system alignment fault reporting at any time. Subsequent calls will return SS\$_AFR_ENABLED.

System alignment fault reporting is disabled when the program that called the service completes.

Required Access or Privileges CMKRNL privilege is required.

Required Quota

None

Related Services

\$GET_ALIGN_FAULT_DATA, \$GET_SYS_ALIGN_FAULT_DATA, \$PERM_DIS_ ALIGN_FAULT_REPORT, \$PERM_REPORT_ALIGN_FAULT, \$START_ALIGN_ FAULT_REPORT, \$STOP_ALIGN_FAULT_REPORT, \$STOP_SYS_ALIGN_ FAULT_REPORT

| SS\$_NORMAL | The service completed successfully. |
|------------------|--|
| SS\$_ACCVIO | The match table is not read accessible. |
| SS\$_AFR_ENABLED | The service was already called. |
| SS\$_BADPARAM | The buffer_size argument is less than the minimum size required. If the flags argument is 0, AFR\$K_VMS_LENGTH + 32 is required. If the flags argument is 1, AFR\$K_EXTENDED_LENGTH + 32 is required. |
| SS\$_NOPRIV | The caller does not have CMKRNL privilege. |

\$INIT_VOL Initialize Volume

Formats a disk or magnetic tape volume and writes a label on the volume. At the end of initialization, the disk is empty except for the system files containing the structure information. All former contents of the volume are lost.

Format

SYS\$INIT_VOL devnam, volnam [,itmlst]

C Prototype

int sys\$init_vol (void *devnam, void *volnam, void *itmlst);

Arguments

| devnam | |
|----------------|------------------|
| OpenVMS usage: | char_string |
| type: | character string |
| access: | read only |
| mechanism: | by descriptor |

Name of the device on which the volume is physically mounted. The descriptor must point to the device name, a character string of 1 to 64 characters. The device name can be a physical device name or a logical name; if it is a logical name, it must translate to a physical name.

The device does not have to be currently allocated; however, allocating the device before initializing it is recommended.

volnam

| OpenVMS usage: | char_string |
|----------------|------------------|
| type: | character string |
| access: | read only |
| mechanism: | by descriptor |

Identification to be encoded on the volume. The descriptor must point to the volume name, a character string of 1 to 12 characters. For a disk volume name, you can specify a maximum of 12 ANSI characters; for a magnetic tape volume name, you can specify a maximum of 6 ANSI "a" characters.

Any valid ANSI "a" characters can be used; these include numbers, uppercase letters, and any one of the following nonalphanumeric characters:

! " % ' () * + , - . / : ; < = >

Compaq strongly recommends that a disk volume name consist of only alphanumeric characters, dollar signs (\$), underscores (_), and hyphens (-).

itmlst

| OpenVMS usage: | item_list_3 |
|----------------|---------------------|
| type: | longword (unsigned) |
| access: | read only |
| mechanism: | by reference |

Item list specifying options that can be used when initializing the volume. The **itmlst** argument is the address of a list of item descriptors, each of which describes one option. The list of item descriptors is terminated by a longword of 0.

The following diagram depicts the format of a single item descriptor:

| 31 | 15 0 | |
|-----------------------|---------------|--|
| Item code | Buffer length | |
| Buffer address | | |
| Return length address | | |

ZK-5186A-GE

The following table defines the item descriptor fields:

| Descriptor Field | Definition | Definition | |
|------------------|---|---|--|
| Buffer length | that supplies the inform process the specific iter | A word specifying the length (in bytes) of the buffer that supplies the information \$INIT_VOL needs to process the specific item code. The length of the buffer needed depends on the item code specified in the item descriptor. | |
| Item code | operation. These codes | option for the initialize s are defined by the ere are three types of item | |
| | Boolean item code | Boolean item codes specify a true or false value. The form INIT\$_code specifies a true value and the form INIT\$_NO_code specifies a false value. For Boolean item codes, the buffer length and buffer address fields of the item descriptor must be 0. | |
| | Symbolic value item code | Symbolic value item codes specify one of a specified range of possible choices. The buffer length and buffer address fields of the item descriptor must be 0. | |
| | Input value item code | Input value item codes specify a value to be used by \$INIT_VOL. The buffer length and buffer address fields of the item descriptor must be nonzero. | |
| Buffer address | | A longword containing the address of the buffer that supplies information to \$INIT_VOL. | |

| Descriptor Field | Definition |
|-----------------------|-------------------------|
| Return length address | This field is not used. |

Item Codes

INIT\$_ACCESSED

An input item code that specifies the number of directories allowed in system space on the volume.

You must specify an integer between 0 and 255 in the input buffer. The default value is 3.

The INIT\$_ACCESSED item code applies only to Files-11 On-Disk Structure Level 1 disks.

INIT\$_BADBLOCKS_LBN

An input item code that enables \$INIT_VOL to mark bad blocks on the volume; no data is written to those faulty areas. INIT\$_BADBLOCKS_LBN specifies faulty areas on the volume by logical block number and block count.

The buffer from which \$INIT_VOL reads the option information contains an array of quadwords containing information in the following format:

| 31 | | 0 |
|----|----------------------|-------------|
| | Logical block number | |
| | Count | |
| | | ZK-1590A-GE |

The following table describes the information to be specified for INIT\$_BADBLOCKS_LBN:

| Field | Symbol Name | Description | | | |
|-------------------------|-----------------------------|---|--|--|--|
| Logical block number | INIT\$L_BADBLOCKS_LBN | Specifies the logical block number of the first block to be marked as allocated. | | | |
| Count | INIT\$L_BADBLOCKS_ COUNT | Specifies the number of blocks to be allocated. This range begins with the first block, as specified in INIT\$L_ BADBLOCKS_LBN. | | | |

For example, if the input buffer contains the values 5 and 3, INIT_VOL starts at logical block number 5 and allocates 3 blocks.

The number of entries in the buffer is determined by the buffer length field in the item descriptor.

All media supplied by Compaq and supported on the operating system, except disks and TU58 cartridges, are factory formatted and contain bad block data. The Bad Block Locator utility (BAD) or the diagnostic formatter EVRAC can be used to refresh the bad block data or to construct it for the disks and TU58 cartridges. The INIT\$_BADBLOCKS_LBN item code is necessary only to enter bad blocks that are not identified in the volume's bad block data. For more information, refer to the *OpenVMS Bad Block Locator Utility Manual* (available on the Documentation CD-ROM).

The INIT\$_BADBLOCKS_LBN item code applies only to disks.

INIT\$_BADBLOCKS_SEC

An input item code that specifies faulty areas on the volume by sector, track, cylinder, and block count. *\$INIT_VOL* marks the bad blocks as allocated; no data is written to them.

The input buffer must contain an array of octawords containing information in the following format:

| 31 | | 0 |
|----|----------|-------------|
| | Sector | |
| | Count | |
| | Track | |
| | Cylinder | |
| | | ZK-1591A-GE |

The following table describes the information to be specified for INIT\$_BADBLOCKS_SEC:

| Field | Symbol Name | Description |
|----------|--------------------------------|---|
| Sector | INIT\$L_BADBLOCKS_ SECTOR | Specifies the sector number of the first block to be marked as allocated. |
| Count | INIT\$L_BADBLOCKS_ COUNT | Specifies the number of blocks to be allocated. |
| Track | INIT\$L_BADBLOCKS_ TRACK | Specifies the track number of the first block to be marked as allocated. |
| Cylinder | INIT\$L_BADBLOCKS_ CYLINDER | Specifies the cylinder number of the first block to be marked as allocated. |

For example, if the input buffer contains the values 12, 3, 1, and 2, INIT_VOL starts at sector 12, track 1, cylinder 2, and allocates 3 blocks.

The number of entries in the buffer is determined by the buffer length field in the item descriptor.

All media supplied by Compaq and supported on the operating system, except disks and TU58 cartridges, are factory formatted and contain bad block data. The Bad Block Locator utility (BAD) or the diagnostic formatter EVRAC can be used to refresh the bad block data or to construct it for the disks and TU58 cartridges. The INIT\$_BADBLOCKS_SEC item code is necessary only to enter bad blocks that are not identified in the volume's bad block data. For more information, refer to the *OpenVMS Bad Block Locator Utility Manual*.

The INIT\$_BADBLOCKS_SEC item code applies only to disks.

INIT\$_CLUSTERSIZE

An input item code that specifies the minimum allocation unit in blocks. The input buffer must contain a longword value. The maximum size that can be specified for a volume is one-hundredth the size of the volume; the minimum size is calculated with the following formula:

volume size in blocks/(255 * 4096)

The INIT\$_CLUSTERSIZE item code applies only to Files-11 On-Disk Structure Level 2 disks (for Files-11 On-Disk Structure Level 1 disks, the cluster size is 1). For Files-11 On-Disk Structure Level 2 disks, the cluster size default depends on the disk capacity.

- Disks that are 50,000 blocks or larger have a default cluster size of 3.
- Disks smaller than 50,000 blocks have a default value of 1.

INIT\$_COMPACTION

INIT\$_NO_COMPACTION—Default

A Boolean item code that specifies whether data compaction should be performed when writing the volume.

The INIT\$_COMPACTION item code applies only to TA90 drives.

INIT\$_DENSITY

A symbolic item code that specifies the density value for magnetic tapes and diskettes.

For magnetic tape volumes, the INIT\$_DENSITY item code specifies the density in bytes per inch (bpi) at which the magnetic tape is written. Possible symbolic values for tapes are as follows:

- INIT\$K_DENSITY_800_BPI
- INIT\$K_DENSITY_1600_BPI
- INIT\$K_DENSITY_6250_BPI

The specified density value must be supported by the drive. If you do not specify a density item code for a blank magnetic tape, the system uses a default density of the highest value allowed by the tape drive. If the drive allows 6250, 1600, and 800 bpi operation, the default density is 6250. If the drive allows only 1600 and 800 bpi operation, the default density is 1600. If you do not specify a density item code for a magnetic tape that has been previously written, the system uses the previously set volume density.

For diskettes, the INIT\$_DENSITY item code specifies how the diskette is to be formatted. Possible symbolic values for diskettes are as follows:

- INIT\$K_DENSITY_SINGLE_DISK
- INIT\$K_DENSITY_DOUBLE_DISK
- INIT\$K_DENSITY_DD_DISK
- INIT\$K_DENSITY_HD_DISK

For disk volumes that are to be initialized on RX02, RX23, or RX33 diskette drives, the following values specify how the disk is to be formatted:

- INIT\$K_DENSITY_SINGLE_DISK
- INIT\$K_DENSITY_DOUBLE_DISK
- INIT\$K_DENSITY_DD_DISK
- INIT\$K_DENSITY_HD_DISK

Diskettes are initialized as follows:

• RX23 diskettes—DD or HD density

- RX33 diskettes—double density only
- RX02 dual-density diskette drives—single or double density

If you do not specify a density item code for a disk, the system leaves the volume at the density at which it was last formatted. RX02 disks purchased from Compaq are formatted in single density.

_____ Note _____

Disks formatted in double density cannot be read or written by the console block storage device (an RX01 drive) of a VAX-11/780 processor until they have been reformatted in single density.

INIT\$_DIRECTORIES

An input item code that specifies the number of entries to preallocate for user directories. The input buffer must contain a longword value in the range of 16 to 16000. The default value is 16.

The INIT^{\$_DIRECTORIES} item code applies only to disks.

INIT\$_ERASE

INIT\$_NO_ERASE—Default

A Boolean item code that specifies whether deleted data should be physically destroyed by performing the data security erase (DSE) operation on the volume before initializing it. The INITS_ERASE item code applies to the following devices:

- ODS-2 disk volumes
- ANSI magnetic tape volumes on magnetic tape devices that support the hardware erase function, for example, TU78 and MSCP magnetic tapes

For disk devices, this item code sets the ERASE volume attribute, causing each file on the volume to be erased when it is deleted.

INIT\$_EXTENSION

An input item code that specifies, by the number of blocks, the default extension size for all files on the volume. The extension default is used when a file increases to a size greater than its initial default allocation during an update. For Files-11 On-Disk Structure Level 2 disks, the buffer must contain a longword value in the range 0 to 65535. For Files-11 On-Disk Structure Level 1 disks, the input buffer must contain a longword value in the range of 0 to 255. The default value is 5 for both Structure Level 1 and Structure Level 2 disks.

The default extension set by this item code is used only if the following conditions are in effect:

- No default extension for the file has been set.
- No default extension for the process has been set using the SET RMS command.

INIT\$_FPROT

An input item code that specifies the default protection applied to all files on the volume. The input buffer must contain a longword protection mask that contains four 4-bit fields. Each field grants or denies read, write, create, and delete access to a category of users. Cleared bits grant access; set bits deny access.

The following diagram depicts the structure of the protection mask on systems:

| World | | | Group | | | Owner | | | | System | | | | | |
|-------------|----|----|-------|----|----|-------|---|---|---|--------|---|---|---|---|---|
| D | С | W | R | D | С | W | R | D | С | W | R | D | С | W | R |
| 15 | 14 | 13 | 12 | 11 | 10 | 9 | 8 | 7 | 6 | 5 | 4 | 3 | 2 | 1 | 0 |
| ZK–5893A–GE | | | | | | | | | | | | | | | |

The INIT\$_FPROT item code applies only to Files-11 On-Disk Structure Level 1 disks and is ignored if it is used on an OpenVMS system. OpenVMS systems use the default file extension set by the DCL command SET PROTECTION/DEFAULT.

INIT\$_HEADERS

An input item code that specifies the number of file headers to be allocated for the index file. The input buffer must contain a longword value within the range of 16 to the value set by the INIT\$_MAXFILES item code. The default value is 16.

The INIT\$_HEADERS item code applies only to disks.

INIT\$_HIGHWATER—Default

INIT\$_NO_HIGHWATER

A Boolean item code that sets the file highwater mark (FHM) volume attribute, which guarantees that users cannot read data that they have not written.

INIT\$_NO_HIGHWATER disables FHM for a volume.

The INIT\$_HIGHWATER and INIT\$_NO_HIGHWATER item codes apply only to Files-11 On-Disk Structure Level 2 disks.

INIT\$_HOMEBLOCKS

Specifies where the volume's homeblock and spare copy of the homeblock are placed on disk. This item code applies only to Files-11 ODS-2 volumes, and can have the following values:

INIT\$K_HOMEBLOCKS_GEOMETRY

Causes the homeblocks to be placed at separate locations on disk, to protect against failure of a disk block. Placement depends on the reported geometry of the disk.

• INIT\$K_HOMEBLOCKS_FIXED

Causes the homeblocks to be placed at separate fixed locations on the disk; this is the default. Placement is independent of the reported geometry of the disk. This caters for disks that report different geometries according to the type of controller to which they are attached.

INIT\$K_HOMEBLOCKS_CONTIGUOUS

Causes the homeblocks to be placed contiguously at the start of the disk. This allows container file systems to maximize the amount of contiguous space on the disk, when used with the INIT\$_INDEX_BEGINNING item code.

INIT\$_INDEX_BEGINNING

A symbolic item code that places the index file for the volume's directory structure at the beginning of the volume. By default, the index is placed in the middle of the volume. When issuing calls to \$INIT_VOL, using this item code in conjunction with INIT\$_INDEX_BLOCK results in an error. If you specify both item codes from DCL, INIT\$_INDEX_BLOCK takes precedence.

This item code applies only to disks.

INIT\$_INDEX_BLOCK

An input item code that specifies the location of the index file for the volume's directory structure by logical block number. The input buffer must contain a longword value specifying the logical block number of the first block of the index file. By default, the index is placed in the middle of the volume.

When issuing calls to \$INIT_VOL, using this item code with INIT\$_INDEX_ BEGINNING, INIT\$_INDEX_MIDDLE, or INIT\$_INDEX_END results in an error. From DCL, if you specify INIT\$_INDEX_BLOCK with INIT\$_INDEX_ BEGINNING, INIT\$_INDEX_MIDDLE, or INIT\$_INDEX_END, then INIT\$_ INDEX_BLOCK takes precedence.

The INIT\$_INDEX_BLOCK item code applies only to disks.

INIT\$_INDEX_END

A symbolic item code that places the index file for the volume's directory structure at the end of the volume. The default is to place the index in the middle of the volume.

When issuing calls to \$INIT_VOL, using this item code with INIT\$_INDEX_ BLOCK results in an error. If you specify both item codes from DCL, INIT\$_ INDEX_BLOCK takes precedence.

This item code applies only to disks.

INIT\$_INDEX_MIDDLE

A symbolic item code that places the index file for the volume's directory structure in the middle of the volume. This is the default location for the index.

When issuing calls to \$INIT_VOL, using this item code with INIT\$_INDEX_ BLOCK results in an error. If you specify both item codes from DCL, INIT\$_ INDEX_BLOCK takes precedence.

This item code applies only to disks.

INIT\$_INTERCHANGE

An input item code that specifies that the magnetic tape ANSI VOL1 volume label is to be used for interchange in a heterogeneous vendor environment. On OpenVMS, this item code overrides creation of the ANSI VOL2 volume label, which contains security attributes specific to OpenVMS systems.

For more information about the INIT\$_INTERCHANGE item code and about magnetic tape labeling and tape interchange, refer to the *OpenVMS System Manager's Manual, Volume 1: Essentials.*

INIT\$_LABEL_ACCESS

An input item code that specifies the character to be written in the volume accessibility field of the ANSI volume label VOL1 on an ANSI magnetic tape. Any valid ANSI "a" characters can be used; these include numbers, uppercase letters, and any one of the following nonalphanumeric characters:

! " % ' () * + , - . / : ; < = >

By default, the operating system provides a routine SYS\$MTACCESS that checks this field in the following manner:

- If the magnetic tape was created on a version of the operating system that conforms to Version 3 of ANSI, this item code is used to override any character except an ASCII space.
- If the magnetic tape conforms to an ANSI standard that is later than Version 3, this item code is used to override any character except an ASCII 1 character.

INIT\$_LABEL_VOLO

An input item code that specifies the text that is written in the owner identifier field of the ANSI volume label VOL1 on an ANSI magnetic tape. The owner identifier field can contain up to 14 valid ANSI "a" characters.

INIT\$_MAXFILES

An input item code that restricts the maximum number of files that the volume can contain. The input buffer must contain a longword value between 0 and a value determined by the following calculation:

volume size in blocks/cluster factor + 1

Once initialized, the maximum number of files can be increased only by reinitializing the volume.

The default maximum number of files is calculated as follows:

volume size in blocks/(cluster factor + 1) * 2

The INIT^{\$_MAXFILES} item code applies only to disks.

INIT\$_OVR_ACCESS

INIT\$_NO_OVR_ACCESS—Default

A Boolean item code that specifies whether to override any character in the accessibility field of the ANSI volume label VOL1 on an ANSI magnetic tape. For more information, refer to the *OpenVMS System Manager's Manual*.

To specify INIT\$_OVR_ACCESS, the caller must either own the volume or have VOLPRO privilege.

INIT\$_OVR_EXP

INIT\$_NO_OVR_EXP—Default

A Boolean item code that specifies whether the caller writes to a magnetic tape that has not yet reached its expiration date. This item code applies only to the magnetic tapes that were created before VAX VMS Version 4.0 and that use the D% format in the volume owner identifier field.

To specify INIT\$_OVR_EXP, the caller must either own the volume or have VOLPRO privilege.

INIT\$_OVR_VOLO

INIT\$_NO_OVR_VOLO—Default

A Boolean item code that allows the caller to override processing of the owner identifier field of the ANSI volume label VOL1 on an ANSI magnetic tape.

To specify INIT\$_OVR_VOLO, the caller must either own the volume or have VOLPRO privilege.

INIT\$_OWNER

An input item code that specifies the UIC that will own the volume. The input buffer must contain a longword value, which is the UIC. The default is the UIC of the caller.

For magnetic tapes, no UIC is written unless protection on the magnetic tape is specified. If the INITS_VPROT item code is specified but the INITS_OWNER item code is not specified, the UIC of the caller is assigned ownership of the volume.

INIT\$_READCHECK

INIT\$_NO_READCHECK—Default

A Boolean item code that specifies whether data checking should be performed for all read operations on the volume. For more information about data checking, see the *OpenVMS I/O User's Reference Manual*.

The INIT\$_READCHECK item code applies only to disks.

INIT\$_SIZE

An input item code that specifies the number of blocks allocated for a RAM disk with a device type of DT\$_RAM_DISK. The input buffer must contain a longword value.

INIT\$_STRUCTURE_LEVEL_1 INIT\$_STRUCTURE_LEVEL_2—Default

Symbolic item codes that specify whether the volume should be formatted in Files-11 On-Disk Structure Level 1 or Structure Level 2. Structure Level 1 is incompatible with the following item codes:

- INIT\$_READCHECK
- INIT\$_WRITECHECK
- INIT\$_CLUSTERSIZE

The default protection for a Structure Level 1 disk is full access to system, owner, and group users, and read access to all other users.

The INIT\$_STRUCTURE_LEVEL_1 item code applies only to disks.

INIT\$_USER_NAME

An input item code that specifies the user name that is associated with the volume. The input buffer must contain a character string from 1 to 12 alphanumeric characters, which is the user name. The default is the user name of the caller.

INIT\$_VERIFIED INIT\$_NO_VERIFIED

A Boolean item code that indicates whether the disk contains bad block data. INIT\$_NO_VERIFIED indicates that any bad block data on the disk should be ignored. For disks with 4096 blocks or more, the default is INIT\$_VERIFIED.

INIT\$_NO_VERIFIED is the default for the following:

- Disks with fewer than 4096 blocks
- DIGITAL Storage Architecture (DSA) devices
- Disks that are not last-track devices

The INIT\$_VERIFIED item codes apply only to disks.

INIT\$_VPROT

An input item code that specifies the protection assigned to the volume. The input buffer must contain a longword protection mask that contains four 4-bit fields. Each field grants or denies read, write, create, and delete access to a category of users. Cleared bits grant access; set bits deny access.

The following diagram depicts the structure of the protection mask:

| World | | | Group | | | Owner | | | System | | | ۱ | | | |
|-------|----|----|-------|----|----|-------|---|---|--------|---|---|-----|------|------|-----|
| D | С | W | R | D | С | W | R | D | С | W | R | D | С | W | R |
| 15 | 14 | 13 | 12 | 11 | 10 | 9 | 8 | 7 | 6 | 5 | 4 | 3 | 2 | 1 | 0 |
| | | | | | | | | | | | | ZK- | -589 | 93A- | -GE |

The default is the default protection of the caller.

For magnetic tape, the protection code is written to a specific volume label. The system applies only read and write access restrictions; execute and delete access are ignored. Moreover, the system and the owner are always given read and write access to magnetic tapes, regardless of the protection mask specified.

When you specify a protection mask for a disk volume, access type E (execute) indicates create access.

For Files-11 On-Disk Structure Level 2 volumes, an initial security profile is created from the VOLUME.DEFAULT profile, with the owner and protection as currently defined for INITIALIZE.

You can use the \$SET_SECURITY service to modify the security profile after the volume is initialized and mounted.

The caller needs read, write, or control access to the device.

INIT\$_WINDOW

The INIT\$_WINDOW item code specifies the number of mapping pointers to be allocated for file windows. The input buffer must contain a longword value in the range 7 to 80. The default is 7.

When a file is opened, the file system uses the mapping pointers to access the data in the file.

The INIT^{\$_WINDOW} item code applies only to disks.

INIT\$_WRITECHECK

INIT\$_NO_WRITECHECK—Default

A Boolean item code that specifies whether data checking should be performed for all read operations on the volume. For more information about data checking, refer to the *OpenVMS I/O User's Reference Manual*.

The INIT\$_WRITECHECK item code applies only to disks.

Description

The Initialize Volume system service formats a disk or magnetic tape volume and writes a label on the volume. At the end of initialization, the disk is empty except for the system files containing the structure information. All former contents of the volume are lost.

A blank magnetic tape can sometimes cause unrecoverable errors when it is read. \$INIT_VOL attempts to read the volume unless the following three conditions are in effect:

- INIT\$_OVR_ACCESS Boolean item code is specified.
- INIT\$_OVR_EXP Boolean item code is specified.
- Caller has VOLPRO privilege.

If the caller has VOLPRO privilege, \$INIT_VOL initializes a disk without reading the ownership information; otherwise, the ownership of the volume is checked.

A blank disk or a diskette with an incorrect format can sometimes cause a fatal drive error. Such a diskette can be initialized successfully by specifying the INIT\$_DENSITY item code to format the diskette.

Required Access or Privileges

To initialize a particular volume, the caller must either have volume protection (VOLPRO) privilege or the volume must be one of the following:

- Blank disk or magnetic tape; that is, a volume that has never been written
- Disk that is owned by the caller's UIC or by the UIC [0,0]
- Magnetic tape that allows write access to the caller's UIC or that was not protected when it was initialized

Required Quota

None

Related Services

\$ALLOC, \$ASSIGN, \$BRKTHRU, \$BRKTHRUW, \$CANCEL, \$CREMBX, \$DALLOC, \$DASSGN, \$DELMBX, \$DEVICE_SCAN, \$DISMOU, \$GETDVI, \$GETDVIW, \$GETMSG, \$GETQUI, \$GETQUIW, \$MOUNT, \$PUTMSG, \$QIO, \$QIOW, \$SET_SECURITY, \$SNDERR, \$SNDJBC, \$SNDJBCW, \$SNDOPR

Condition Values Returned

| SS\$_NORMAL | The service completed successfully. |
|----------------|--|
| SS\$_ACCVIO | The item list or an address specified in the item list cannot be accessed. |
| SS\$_BADPARAM | A buffer length of 0 was specified with a nonzero item code or an illegal item code was specified. |
| SS\$_IVSSRQ | A concurrent call to SYS\$INIT_VOL is already active for the process. |
| SS\$_NOPRIV | The caller does not have sufficient privilege to initialize the volume. |
| SS\$_NOSUCHDEV | The specified device does not exist on the host system. |

The \$INIT_VOL service can also return the following condition values, which are specific to the Initialize Volume utility:

| INIT\$_ALLOCFAIL | Index file allocation failure. |
|-----------------------|---|
| INIT\$_BADACCESSED | Value for INITS_ACCESSED item code out of range. |
| INIT\$_BADBLOCKS | Invalid syntax in bad block list. |
| INIT\$_BADCLUSTER | Value for INIT\$_CLUSTER_SIZE item code out of range. |
| INIT\$_BADDENS | Invalid value for INIT\$_DENSITY item code. |
| INIT\$_BADDIRECTORIES | Value for INIT&DIRECTORIES item code out of range. |
| INIT\$_BADEXTENSION | Value for INIT\$_EXTENSION item code out of range. |
| INIT\$_BADHEADERS | Value for INIT\$_HEADER item code out of range. |
| INIT\$_BADMAXFILES | Value for INIT\$_MAXFILES item code out of range. |
| INIT\$_BADOWNID | Invalid value for owner ID. |
| INIT\$_BADRANGE | Bad block address not on volume. |
| INIT\$_BADVOL1 | Bad VOL1 ANSI label. |
| INIT\$_BADVOLACC | Invalid value for INIT\$_LABEL_ACCESS item code. |
| INIT\$_BADVOLLBL | Invalid value for ANSI tape volume label. |
| INIT\$_BADWINDOWS | Value for INIT\$_WINDOWS item code out of range. |
| INIT\$_BLKZERO | Block 0 is bad—volume not bootable. |
| INIT\$_CLUSTER | Unsuitable cluster factor. |
| INIT\$_CONFQUAL | Conflicting options were specified. |
| INIT\$_DIAGPACK | Disk is a diagnostic pack. |
| INIT\$_ERASEFAIL | Volume not completely erased. |
| INIT\$_FACTBAD | Cannot read factory bad block data. |
| INIT\$_ILLOPT | Item codes not appropriate for the device were specified. |
| INIT\$_INDEX | Invalid index file position. |
| INIT\$_LARGECNT | Disk too large to be supported. |
| INIT\$_MAXBAD | Bad block table overflow. |
| INIT\$_MTLBLLONG | Magnetic tape label specified is longer than 6 characters. |
| INIT\$_MTLBLNONA | Magnetic tape label specified contains non-ANSI "a" characters. |
| INIT\$_NOBADDATA | Bad block data not found on volume. |
| INIT\$_NONLOCAL | Device is not a local device. |
| INIT\$_NOTRAN | Logical name cannot be translated. |
| INIT\$_NOTSTRUC1 | Options not available with Files-11 On-Disk Structure Level 1. |
| INIT\$_UNKDEV | Unknown device type. |

\$IO_CLEANUP (Alpha Only) Clean Up Fast I/O

On Alpha systems, returns all resources allocated by \$IO_SETUP. This service accepts 64-bit addresses.

Format

SYS\$IO_CLEANUP fandle

C Prototype

int sys\$io_cleanup (unsigned __int64 fandl);

Arguments

| fandle | |
|----------------|---------------------------|
| OpenVMS usage: | fandle |
| type: | 64-bit integer (unsigned) |
| access: | read only |
| mechanism: | by value |

A fandle, passed by value, returned by a previous call to \$IO_SETUP.

Description

The Clean Up Fast I/O system service returns various internal resources allocated by the \$IO_SETUP system service. Buffer objects passed to \$IO_SETUP cannot be deleted until every \$IO_SETUP call has had a corresponding \$IO_CLEANUP call.

Image rundown executes any required \$IO_CLEANUP operations on behalf of the process.

Required Privileges None

Required Quota None

Related Services \$IO PERFORM(W), \$IO SETUP

| SS\$_NORMAL | The service completed successfully. |
|----------------|--|
| SS\$_BADFANDLE | Argument was not a valid fandle . |
| SS\$_BUSY | The fandle cannot be cleaned up because an I/O |
| | is in progress. Reissue the call to \$IO_CLEANUP |
| | after the I/O has finished. |

\$IO_FASTPATH (Alpha Only) Control Fast Path Devices

Provides the ability to control the set of Fast Path devices and their assignment to CPUs enabled for Fast Path use.

Format

SYS\$IO_FASTPATH efn ,cpu_mask ,function_code

C Prototype:

int sys\$io_fastpath (unsigned int efn, UINT32_PQ cpu_mask, unsigned int function_code);

Arguments

| OpenVMS usage: | integer |
|----------------|------------------------------|
| type: | longword bit mask (unsigned) |
| access: | read |
| mechanism: | by value |

Number of the event flag to be set when the $IO_FASTPATH(W)$ operation completes. The **efn** argument is a longword containing the number of the event flag.

cpu_mask

| OpenVMS usage: | integer |
|----------------|------------------------------|
| type: | longword bit mask (unsigned) |
| access: | read |
| mechanism: | by 32- or 64-bit reference |

The cpu_mask argument specifies a set of CPUs to be operated upon.

function_code

| OpenVMS usage: | integer |
|----------------|---------------------|
| type: | longword (unsigned) |
| access: | read |
| mechanism: | by value |

The **function_code** specifies the operation to be performed. Must be one of the following:

FP\$K_BALANCE_PORTS - Distribute Fast Path ports across CPUs.

Note that there is currently only one function code.

Description

The \$IO_FASTPATH system service performs operations on the set of Fast Path devices and CPUs enabled for Fast Path use. The \$IO_FASTPATHW system service completes synchronously. That is, it returns after the operation is complete.

The FP\$K_BALANCE_PORTS function code specifies that the system service is to distribute the set of system assignable Fast Path ports across the intersection of a caller-supplied set of candidate CPUs (**cpu_mask**) and the current set of usable CPUs. Usable CPUs are the intersection of the set of CPUs both enabled for Fast Path use by IO\$_PREFERRED_CPUS and whose current state is RUN.

The service does this by:

- 1. Eliminating all CPUs not in the set of usable CPUs from the set of candidate CPUs.
- 2. Restoring any user assigned ports that aren't currently on the user's preferred CPU to the user's preferred CPU, if that CPU is in the set of usable CPUs.
- 3. Spreading the system assignable Fast Path ports, and any Fast Path ports whose user preferred CPU is unavailable, evenly across the set of usable candidate CPUs.

If the primary CPU is in the set of usable candidate CPUs, the distribution will be biased against the primary CPU in that a port will only be assigned to the primary after ports have been assigned to each of the other usable candidate CPUs.

Required Access or Privileges PHYS_IO

Required Quota None.

Related Services \$GETDVI, \$QIO

Condition Values Returned

| SS\$_NORMAL | The service c |
|----------------|------------------|
| SS\$_BADPARAM | Unsupported |
| SS\$_ILLIOFUNC | Illegal function |

The service completed successfully. Unsupported value for cpu_mask. Illegal function code.

\$IO_FASTPATHW (Alpha Only) Control Fast Path Devices

Performs operations on the set of Fast Path devices and CPUs enabled for Fast Path use.

The \$IO_FASTPATHW system service is functionally equivalent to the \$IO_FASTPATH service except that it completes synchronously. That is, it returns after the operation is complete.

Format

SYS\$IO_FASTPATHW efn ,cpu_mask ,function_code

C Prototype:

int sys\$io_fastpathw (unsigned int efn, UINT32_PQ cpu_mask, unsigned int function_code);

\$IO_PERFORM (Alpha Only) Perform Fast I/O

On Alpha systems, starts the Fast I/O operation. The \$IO_PERFORM service completes asynchronously. For synchronous completion, use the Perform Fast I/O and Wait (\$IO_PERFORMW) service.

This service accepts 64-bit addresses.

Format

SYS\$IO_PERFORM fandle ,chan ,iosadr ,bufadr ,buflen ,devdata

C Prototype

int sys\$io_perform (unsigned __int64 fandl, unsigned short int chan, struct _iosa *iosadr, void *bufadr, unsigned __int64 buflen, unsigned __int64 devdata);

Arguments

fandle

| OpenVMS usage: | fandle | | | |
|----------------|---------------------------|--|--|--|
| type: | 64-bit integer (unsigned) | | | |
| access: | read only | | | |
| mechanism: | by value | | | |

A fandle returned by a previous call to \$IO_SETUP.

chan

OpenVMS usage:channeltype:word (unsigned)access:readmechanism:by value

Software I/O channel number.

iosadr

OpenVMS usage:addresstype:addressaccess:read onlymechanism:by value

Address of the I/O Status Area (IOSA). This value cannot be 0; that is, an IOSA is required. The **iosadr** must be aligned to a quadword boundary.

bufadr

| OpenVMS usage: | char_string |
|----------------|-------------|
| type: | address |
| access: | read only |
| mechanism: | by value |

The process buffer address. Must be aligned on a 512-byte boundary.

System Service Descriptions \$IO_PERFORM (Alpha Only)

| buflen | |
|----------------|----------------|
| OpenVMS usage: | byte count |
| type: | 64-bit integer |
| access: | read only |
| mechanism: | by value |

The byte count for the I/O. The **buflen** argument must be a multiple of 512 bytes. Drivers have further limitations on the maximum size of an I/O request.

devdata

| OpenVMS usage: | address |
|----------------|--------------------|
| type: | pointer or integer |
| access: | read only |
| mechanism: | by value |

A hardware integer passed unchanged to the driver. For disk devices, this is the media address for the transfer; that is, the virtual block number (VBN) for virtual I/O functions or the logical block number (LBN) for logical I/O functions. This argument is ignored for tape devices.

For drivers with complex parameters, **devdata** would be the address of a descriptor or buffer specific to the device and function and would be documented with the driver.

Description

The Perform Fast I/O system service initiates an I/O operation on the channel number specified by the **chan** argument. The bytes specified by the **buffen** argument are transferred between the location (**devdata**) on the device driver and the user's buffer starting at the process buffer address (**bufadr**). The byte count is read or written according to the function code previously specified in the \$IO_SETUP call associated with the **fandle** argument.

Upon completion, the I/O status is written to the IOSA starting at the location specified by **iosadr**, and an AST is delivered to the **astadr** address supplied in the \$IO_SETUP call associated with **fandle**. The IOSA address is passed to the AST as the AST parameter.

Required Privileges

None

Required Quota None

Related Services \$IO_CLEANUP, \$IO_SETUP, \$IO_PERFORMW

| SS\$_NORMAL | The service completed successfully. |
|----------------|---|
| SS\$_BADBUFADR | The data buffer does not reside within the bounds of the data buffer object for the fandle. |
| SS\$_BADIOSADR | The IOSA does not reside within the bounds of the IOSA buffer object for this fandle. |

| SS\$_FANDLEBUSY | The operation using this fandle is already in progress. |
|------------------|---|
| SS\$_IVCHAN | An invalid channel number was specified; that is, a channel number of 0 or a number larger than the number of channels available. |
| SS\$_UNALIGNED | The buffer specified by bufadr or iosadr is not properly aligned. |
| SS\$_WRONGACMODE | The request is invalid because the fandle was created from a more privileged access mode, or the channel was assigned from a more privileged access mode. |

Condition Values Returned in the I/O Status Block

The *OpenVMS I/O User's Reference Manual* lists these device-specific condition values for each device.

\$IO_PERFORMW (Alpha Only) Perform Fast I/O and Wait

On Alpha systems, starts a Fast I/O operation. The $IO_PERFORMW$ service completes synchronously; that is, it returns to the caller after performing the Fast I/O operation.

In all other respects, \$IO_PERFORMW is identical to \$IO_PERFORM. For all other information about the IO_PERFORMW service, refer to the description of \$IO_PERFORM in this manual.

Format

SYS\$IO_PERFORMW fandle ,chan ,iosadr ,bufadr ,buflen ,devdata

C Prototype

int sys\$io_performw (unsigned __int64 fandl, unsigned short int chan, struct _iosa *iosadr, void *bufadr, unsigned __int64 buflen, unsigned __int64 devdata);

\$IO_SETUP (Alpha Only) Set Up Fast I/O

On Alpha systems, allocates resources for Fast I/O.

This service accepts 64-bit addresses.

Format

SYS\$IO_SETUP func ,bufobj ,iosobj ,astadr ,flags ,return_fandle

C Prototype

int sys\$io_setup (unsigned int func, struct _generic_64 *bufobj, struct _generic_64 *iosobj, void (*astadr)(struct _iosa *), unsigned int flags, unsigned __int64 *return_fandle);

Arguments

| func | |
|----------------|---------------|
| OpenVMS usage: | function_code |
| type: | longword |
| access: | read only |
| mechanism: | by value |

I/O function code. Must be one of the following:

- IO\$_READVBLK
- IO\$_WRITEVBLK
- IO\$_READLBLK
- IO\$_WRITELBLK

Various function modifiers are supported, depending on the device and driver. Disk drivers support IO\$M_NOVCACHE and IO\$M_DATACHECK. Some tape devices support IO\$M_REVERSE. Illegal modifiers are detected by the \$IO_PERFORM(W) service.

bufobj

| OpenVMS usage: | buffer object |
|----------------|----------------------------|
| type: | quadword (unsigned) |
| access: | read only |
| mechanism: | by 32- or 64-bit reference |

Handle describing the buffer object that contains the user's buffer. This identifier cannot be 0.

iosobj

| OpenVMS usage: | object handle |
|----------------|----------------------------|
| type: | vector longword (unsigned) |
| access: | read only |
| mechanism: | by 32- or 64-bit reference |

Buffer object handle describing the buffer object that contains the I/O Status Area (IOSA). This might or might not be the same identifier as the **bufobj** argument. This identifier cannot be 0.

System Service Descriptions \$IO_SETUP (Alpha Only)

| astadr | |
|----------------|----------------------------|
| OpenVMS usage: | ast_procedure |
| type: | procedure value |
| access: | read only |
| mechanism: | by 32- or 64-bit reference |

Completion AST routine address (0, if none). There is no **AST parameter** argument. When the AST routine is called, the AST parameter will be the address of the IOSA for the operation. Applications can store data in the IOSA at offset IOSA\$IH_CONTEXT.

flags

| OpenVMS usage: | mask_longword |
|----------------|---------------------------|
| type: | 64-bit integer (unsigned) |
| access: | read only |
| mechanism: | by value |

Flag mask. The **flags** argument is a bit vector in which each bit corresponds to a flag. Flags are defined in the module IOSADEF.

The following table describes the flags that are valid for the \$IO_SETUP service:

| Flag | Description |
|------------------------|--|
| FIO\$M_EXPEDITE | This is a <i>high priority I/O</i> ; that is, it is to be given preferential treatment by the I/O subsystem. Use of this bit requires ALTPRI or PHY_IO privilege. |
| FIO\$M_AST_ NOFLOAT | The AST procedure does not use, or call any procedure that uses, any floating-point registers. This is a performance option. If set, AST delivery will neither save nor restore floating-point registers. Caution: Use of floating-point registers when FIO\$M_AST_ NOFLOAT has been specified can cause unpredictable, difficult to detect, error conditions. |

All other bits in the **flags** argument are reserved for future use by Compaq and should be specified as 0.

return_fandle

| OpenVMS usage: | fandle |
|----------------|----------------------------|
| type: | 64-bit integer (unsigned) |
| access: | write only |
| mechanism: | by 32- or 64-bit reference |

Address of an aligned quadword to receive the fandle for this I/O operation.

Description

The Set Up Fast I/O system service allocates and initializes a number of internal objects based on the parameters supplied. Because these objects are then ready for use when a subsequent \$IO_PERFORM or \$IO_PERFORMW is issued, the I/O operation will require less CPU time and fewer multiprocessor steps.

Required Privileges

If you use the **flags** argument FIO\$M_EXPEDITE, a process must have ALTPRI or PHY_IO privilege.

Required Quota

Byte count

Related Services \$IO_CLEANUP, \$IO_PERFORM(W)

| SS\$_NORMAL | The service completed successfully. |
|------------------|--|
| SS\$_ACCVIO | The fandle does not have 8 bytes of writability, or the two buffer objects do not have 8 bytes of readability each. |
| SS\$_INSFMEM | There is no pool available from which to create a fandle vector, or the fandle vector is already full and an attempted expansion failed. |
| SS\$_ILLIOFUNC | The function code is not valid. |
| SS\$_ILLMODIFIER | The I/O function modifier is not permitted. |
| SS\$_UNALIGNED | The I/O Status Area (IOSA) or data buffer is not aligned on a quadword boundary. |

\$LCKPAG Lock Pages in Memory

Locks a page or range of pages in memory. The specified virtual pages are forced into the working set and then locked in memory. A locked page is not swapped out of memory if the working set of the process is swapped out. These pages are not candidates for page replacement and in this sense are locked in the working set as well.

Format

SYS\$LCKPAG inadr ,[retadr] ,[acmode]

C Prototype

Arguments

inadr

| OpenVMS usage: | address_range |
|----------------|---------------------|
| type: | longword (unsigned) |
| access: | read only |
| mechanism: | by reference |

Starting and ending virtual addresses of the range of pages to be locked. The **inadr** argument is the address of a 2-longword array containing, in order, the starting and ending process virtual addresses. Only the virtual page number portion of each virtual address is used; the low-order byte-within-page bits are ignored.

On VAX systems, if the starting and ending virtual addresses are the same, a single page is locked.

retadr

| OpenVMS usage: | address_range |
|----------------|---------------------|
| type: | longword (unsigned) |
| access: | write only |
| mechanism: | by reference |

Starting and ending process virtual addresses of the pages that \$LCKPAG actually locked. The **retadr** argument is the address of a 2-longword array containing, in order, the starting and ending process virtual addresses.

acmode

| OpenVMS usage: | access_mode |
|----------------|---------------------|
| type: | longword (unsigned) |
| access: | read only |
| mechanism: | by value |

Access mode to be associated with the pages to be locked. The **acmode** argument is a longword containing the access mode. The \$PSLDEF macro defines the four access modes.

The most privileged access mode used is the access mode of the caller. For the SLCKPAG service to complete successfully, the resultant access mode must be equal to or more privileged than the access mode already associated with the pages to be locked.

Description

The Lock Pages in Memory service locks a page or range of pages in memory. The specified virtual pages are forced into the working set and then locked in memory. A locked page is not swapped out of memory if the working set of the process is swapped out. These pages are not candidates for page replacement and in this sense are locked in the working set as well.

If more than one page is being locked and you need to determine specifically which pages were previously locked, the pages should be locked one at a time.

If an error occurs while the LCKPAG service is locking pages, the return array, if requested, indicates the pages that were successfully locked before the error occurred. If no pages are locked, both longwords in the return address array contain the value -1.

On Alpha systems, if you are attempting to lock executable code, you should issue multiple \$LCKPAG calls: one to lock the code pages and others to lock the linkage section references into these pages.

Required Access or Privileges

The calling process must have PSWAPM privilege to lock pages into memory.

Required Quota

None

Related Services

You can unlock pages locked in memory with the Unlock Pages from Memory (\$ULKPAG) service. Locked pages are automatically unlocked at image exit.

For more information, refer to the chapter on memory management in the *OpenVMS Programming Concepts Manual*.

| SS\$_WASCLR | The service completed successfully. All of the specified pages were previously unlocked. |
|----------------|--|
| SS\$_WASSET | The service completed successfully. At least one of the specified pages was previously locked. |
| SS\$_ACCVIO | The input array cannot be read; the output array cannot be written; the page in the specified range is inaccessible or nonexistent; or an attempt to lock pages was made by a caller whose access mode is less privileged than the access mode associated with the pages. |
| SS\$_LCKPAGFUL | The system-defined maximum limit on the number of pages that can be locked in memory has been reached. |

| SS\$_LDWSETFUL | The locked working set is full. If any more pages are locked, not enough dynamic pages will be available to continue execution. |
|----------------|--|
| SS\$_NOPRIV | The process does not have the privilege to lock pages in memory. |
| SS\$_PAGOWNVIO | The pages could not be locked because the access mode associated with the call to \$LCKPAG was less privileged than the access mode associated with the pages that were to be locked. |

\$LCKPAG_64 (Alpha Only) Lock Pages in Memory

On Alpha systems, locks a range of pages in memory. The specified virtual pages are forced into the working set and then locked in memory. A locked page is not swapped out of memory if the working set of the process is swapped out. These pages are not candidates for page replacement and, in this sense, are locked in the working set as well.

This service accepts 64-bit addresses.

Format

SYS\$LCKPAG_64 start_va_64, length_64, acmode, return_va_64, return_length_64

C Prototype

int sys\$lckpag_64 (void *start_va_64, unsigned __int64 length_64, unsigned int acmode, void *(*(return_va_64)), unsigned __int64 *return_length_64);

Arguments

start_va_64OpenVMS usage:addresstype:quadword addressaccess:read onlymechanism:by value

The starting virtual address of the pages to be locked. The specified virtual address will be rounded down to a CPU-specific page boundary.

length_64

| OpenVMS usage: | byte count |
|----------------|---------------------|
| type: | quadword (unsigned) |
| access: | read only |
| mechanism: | by value |

Length of the virtual address space to be locked. The specified length will be rounded up to a CPU-specific page boundary so that it includes all CPU-specific pages in the requested range.

acmode

| OpenVMS usage: | access_mode |
|----------------|---------------------|
| type: | longword (unsigned) |
| access: | read only |
| mechanism: | by value |

Access mode associated with the pages to be locked. The **acmode** argument is a longword containing the access mode.

The \$PSLDEF macro in STARLET.MLB and the file PSLDEF.H in SYS\$STARLET_C.TLB define the following symbols and their values for the four access modes:

| Value | Symbolic Name | Access Mode | |
|-------|---------------|-------------|--|
| 0 | PSL\$C_KERNEL | Kernel | |
| 1 | PSL\$C_EXEC | Executive | |
| 2 | PSL\$C_SUPER | Supervisor | |
| 3 | PSL\$C_USER | User | |

The most privileged access mode used is the access mode of the caller. For the SLCKPAG_64 service to complete successfully, the resultant access mode must be equal to or more privileged than the access mode already associated with the pages to be locked.

return_va_64

| OpenVMS usage: | address |
|----------------|----------------------------|
| type: | quadword address |
| access: | write only |
| mechanism: | by 32- or 64-bit reference |

The lowest process virtual address of the pages locked in memory. The **return_va_64** argument is the 32- or 64-bit virtual address of a naturally aligned quadword into which the service returns the virtual address.

return_length_64

| OpenVMS usage: | byte count |
|----------------|----------------------------|
| type: | quadword (unsigned) |
| access: | write only |
| mechanism: | by 32- or 64-bit reference |

The 32- or 64-bit virtual address of a naturally aligned quadword into which the service returns the length of the virtual address range locked in bytes.

Description

The Lock Pages in Memory service locks a range of pages in memory. The specified virtual pages are forced into the working set and then locked in memory. A locked page is not swapped out of memory if the working set of the process is swapped out. These pages are not candidates for page replacement and, in this sense, are locked in the working set as well.

If the condition value SS\$_ACCVIO is returned by this service, a value *cannot* be returned in the memory locations pointed to by the **return_va_64** and **return_length_64** arguments. If a condition value other than SS\$_ACCVIO is returned, the returned address and returned length indicate the pages that were successfully locked before the error occurred. If no pages were locked, the **return_va_64** argument will contain the value -1, and a value *cannot* be returned in the memory location pointed to by the **return_length_64** argument.

Required Privileges

A process must have PSWAPM privilege to call the \$LCKPAG_64 service.

Required Quota

None

Related Services \$LCKPAG, \$ULKPAG, \$ULKPAG_64

System Service Descriptions \$LCKPAG_64 (Alpha Only)

| of the specified pages was previously locked in the working set.SS\$_ACCVIOThe return_va_64 argument or the return_length_64 argument cannot be written by the caller, or an attempt was made to lock pages by a caller whose access mode is less privileged than the access mode associated with the pages.SS\$_LCKPAGFULThe system-defined maximum limit on the number of pages that can be locked in memory has been reached.SS\$_LKWSETFULThe locked working set is full. If any more page are locked, not enough dynamic pages will be available to continue execution.SS\$_NOPSWAPMThe process does not have the privilege to lock pages in memory.SS\$_PAGOWNVIOThe pages could not be locked because the acces mode associated with the call to \$LCKPAG_64 was less privileged than the access mode | | |
|---|----------------|---|
| of the specified pages was previously locked in the working set.SS\$_ACCVIOThe return_va_64 argument or the return_length_64 argument cannot be written by the caller, or an attempt was made to lock pages by a caller whose access mode is less privileged than the access mode associated with the pages.SS\$_LCKPAGFULThe system-defined maximum limit on the number of pages that can be locked in memory has been reached.SS\$_LKWSETFULThe locked working set is full. If any more page are locked, not enough dynamic pages will be available to continue execution.SS\$_NOPSWAPMThe process does not have the privilege to lock pages in memory.SS\$_PAGOWNVIOThe pages could not be locked because the acces mode associated with the call to \$LCKPAG_64 was less privileged than the access mode | SS\$_WASCLR | |
| return_length_64argument cannot be written by the caller, or an attempt was made to lock pages by a caller whose access mode is less privileged than the access mode associated with the pages.SS\$_LCKPAGFULThe system-defined maximum limit on the number of pages that can be locked in memory has been reached.SS\$_LKWSETFULThe locked working set is full. If any more page are locked, not enough dynamic pages will be available to continue execution.SS\$_NOPSWAPMThe process does not have the privilege to lock pages in memory.SS\$_PAGOWNVIOThe pages could not be locked because the acces mode associated with the call to \$LCKPAG_64 was less privileged than the access mode | SS\$_WASSET | |
| number of pages that can be locked in memory has been reached.SS\$_LKWSETFULThe locked working set is full. If any more page are locked, not enough dynamic pages will be available to continue execution.SS\$_NOPSWAPMThe process does not have the privilege to lock pages in memory.SS\$_PAGOWNVIOThe pages could not be locked because the acces mode associated with the call to \$LCKPAG_64 was less privileged than the access mode | SS\$_ACCVIO | return_length_64 argument cannot be written by the caller, or an attempt was made to lock pages by a caller whose access mode is less privileged than the access mode associated with |
| are locked, not enough dynamic pages will be available to continue execution.SS\$_NOPSWAPMThe process does not have the privilege to lock pages in memory.SS\$_PAGOWNVIOThe pages could not be locked because the acces mode associated with the call to \$LCKPAG_64 was less privileged than the access mode | SS\$_LCKPAGFUL | number of pages that can be locked in memory |
| SS\$_PAGOWNVIOpages in memory.SS\$_PAGOWNVIOThe pages could not be locked because the acces mode associated with the call to \$LCKPAG_64 was less privileged than the access mode | SS\$_LKWSETFUL | |
| mode associated with the call to \$LCKPAG_64 was less privileged than the access mode | SS\$_NOPSWAPM | |
| associated with the pages that were to be locked | SS\$_PAGOWNVIO | |

\$LKWSET Lock Pages in Working Set

Locks a range of pages in the working set; if the pages are not already in the working set, it brings them in and locks them. A page locked in the working set does not become a candidate for replacement.

Format

SYS\$LKWSET inadr ,[retadr] ,[acmode]

C Prototype

int sys\$lkwset (struct _va_range *inadr, struct _va_range *retadr, unsigned int acmode);

Arguments

inadr

| OpenVMS usage: | address_range |
|----------------|---------------------|
| type: | longword (unsigned) |
| access: | read only |
| mechanism: | by reference |

Starting and ending virtual addresses of the range of pages to be locked in the working set. The **inadr** argument is the address of a 2-longword array containing, in order, the starting and ending process virtual addresses. Only the virtual page number portion of each virtual address is used; the low-order byte-within-page bits are ignored.

On VAX systems, if the starting and ending virtual addresses are the same, a single page is locked.

retadr

| OpenVMS usage: | address_range |
|----------------|---------------------|
| type: | longword (unsigned) |
| access: | write only |
| mechanism: | by reference |

Starting and ending process virtual addresses of the range of pages actually locked by \$LCKWSET. The **retadr** argument is the address of a 2-longword array containing, in order, the starting and ending process virtual addresses.

acmode

| OpenVMS usage: | access_mode |
|----------------|---------------------|
| type: | longword (unsigned) |
| access: | read only |
| mechanism: | by value |

Access mode to be associated with the pages to be locked. The **acmode** argument is a longword containing the access mode. The **\$PSLDEF** macro defines the four access modes.

The most privileged access mode used is the access mode of the caller. For the \$LKWSET service to complete successfully, the resultant access mode must be equal to or more privileged than the access mode already associated with the pages to be locked.

Description

The Lock Pages in Working Set service locks a range of pages in the working set; if the pages are not already in the working set, it brings them in and locks them. A page locked in the working set does not become a candidate for replacement.

If more than one page is being locked and you need to determine specifically which pages were previously locked, the pages should be locked one at a time.

If an error occurs while the LKWSET service is locking pages, the return array, if requested, indicates the pages that were successfully locked before the error occurred. If no pages are locked, both longwords in the return address array contain the value -1.

Global pages with write access cannot be locked into the working set.

On Alpha systems, if you are attempting to lock executable code, you should issue multiple \$LKWSET calls: one to lock the code pages and others to lock the linkage section references into these pages.

Required Access or Privileges

None

Required Quota

None

Related Services

You can unlock pages locked in the working set with the Unlock Page from Working Set (\$ULWSET) service.

For more information, refer to the chapter on memory management in the *OpenVMS Programming Concepts Manual*.

| SS\$_WASCLR | The service completed successfully. All of the specified pages were previously unlocked. |
|----------------|--|
| SS\$_WASSET | The service completed successfully. At least one of the specified pages was previously locked in the working set. |
| SS\$_ACCVIO | The input address array cannot be read; the output address array cannot be written; a page in the specified range is inaccessible or nonexistent; or an attempt was made to lock pages by a caller whose access mode is less privileged than the access mode associated with the pages. |
| SS\$_LKWSETFUL | The locked working set is full. If any more pages are locked, not enough dynamic pages will be available to continue execution. |

System Service Descriptions \$LKWSET

| SS\$_NOPRIV | A page in the specified range is in the system address space, or a global page with write access was specified. |
|----------------|--|
| SS\$_PAGOWNVIO | The pages could not be locked because the access mode associated with the call to \$LKWSET was less privileged than the access mode associated with the pages that were to be locked. |

\$LKWSET_64 (Alpha Only) Lock Pages in Working Set

On Alpha systems, locks a range of virtual addresses in the working set; if the pages are not already in the working set, the service brings them in and locks them. A page locked in the working set does not become a candidate for replacement.

This service accepts 64-bit addresses.

Format

SYS\$LKWSET_64 start_va_64 , length_64 , acmode , return_va_64 , return_length_64

C Prototype

int sys\$lkwset_64 (void *start_va_64, unsigned __int64 length_64, unsigned int acmode, void *(*(return_va_64)), unsigned __int64 *return_length_64);

Arguments

start_va_64OpenVMS usage:addresstype:quadword addressaccess:read onlymechanism:by value

The starting virtual address of the pages to be locked in the working set. The specified virtual address will be rounded down to a CPU-specific page boundary.

length_64

OpenVMS usage:byte counttype:quadword (unsigned)access:read onlymechanism:by value

Length of the virtual address space to be locked in the working set. The specified length will be rounded up to a CPU-specific page boundary so that it includes all CPU-specific pages in the requested range.

acmode

| OpenVMS usage: | access_mode |
|----------------|---------------------|
| type: | longword (unsigned) |
| access: | read only |
| mechanism: | by value |

Access mode associated with the pages to be locked. The **acmode** argument is a longword containing the access mode.

The \$PSLDEF macro in STARLET.MLB and the file PSLDEF.H in SYS\$STARLET_C.TLB define the following symbols and their values for the four access modes:

| Value | Symbolic Name | Access Mode | |
|-------|---------------|-------------|--|
| 0 | PSL\$C_KERNEL | Kernel | |
| 1 | PSL\$C_EXEC | Executive | |
| 2 | PSL\$C_SUPER | Supervisor | |
| 3 | PSL\$C_USER | User | |

The most privileged access mode used is the access mode of the caller. For the \$LKWSET_64 service to complete successfully, the resultant access mode must be equal to or more privileged than the access mode already associated with the pages to be locked.

return_va_64

| OpenVMS usage: | address |
|----------------|----------------------------|
| type: | quadword address |
| access: | write only |
| mechanism: | by 32- or 64-bit reference |

The lowest process virtual address of the pages locked in the working set. The **return_va_64** argument is the 32- or 64-bit virtual address of a naturally aligned quadword into which the service returns the virtual address.

return_length_64

| OpenVMS usage: | byte count |
|----------------|----------------------------|
| type: | quadword (unsigned) |
| access: | write only |
| mechanism: | by 32- or 64-bit reference |

The length of the virtual address range locked in the working set. The **return_length_64** argument is the 32- or 64-bit virtual address of a naturally aligned quadword into which the service returns the length of the virtual address range in bytes.

Description

The Lock Pages in Working Set service locks a range of pages in the working set; if the pages are not already in the working set, it brings them in and locks them. A page locked in the working set does not become a candidate for replacement.

If the condition value SS\$_ACCVIO is returned by this service, a value *cannot* be returned in the memory locations pointed to by the **return_va_64** and **return_length_64** arguments. If a condition value other than SS\$_ACCVIO is returned, the returned address and returned length indicate the pages that were successfully locked before the error occurred. If no pages were locked, the **return_va_64** argument will contain the value -1, and a value *cannot* be returned in the memory location pointed to by the **return_length_64** argument.

Global pages with write access cannot be locked into the working set.

Required Privileges None

Required Quota None

Related Services

\$LKWSET, \$ULWSET, \$ULWSET_64

System Service Descriptions \$LKWSET_64 (Alpha Only)

| SS\$_WASCLR | The service completed successfully. All of the specified pages were previously unlocked. |
|------------------|--|
| SS\$_WASSET | The service completed successfully. At least one of the specified pages was previously locked in the working set. |
| SS\$_ACCVIO | The return_va_64 or return_length_64 argument cannot be written by the caller, or an attempt was made to lock pages by a caller whose access mode is less privileged than the access mode associated with the pages. |
| SS\$_LKWSETFUL | The locked working set is full. If any more pages are locked, not enough dynamic pages will be available to continue execution. |
| SS\$_NOPRIV | No privilege; global pages with write access cannot be locked into the working set. |
| SS\$_PAGNOTINREG | A page in the specified range is not within the specified region. |
| SS\$_PAGOWNVIO | The pages could not be locked because the access mode associated with the call to \$LKWSET_64 was less privileged than the access mode associated with the pages that were to be locked. |

\$MGBLSC Map Global Section

Establishes a correspondence between pages (maps) in the virtual address space of the process and physical pages occupied by a global section.

Format

SYS\$MGBLSC inadr ,[retadr] ,[acmode] ,[flags] ,gsdnam ,[ident] ,[relpag]

C Prototype

int sys\$mgblsc (struct _va_range *inadr, struct _va_range *retadr, unsigned int acmode, unsigned int flags, void *gsdnam, struct _secid *ident, unsigned int relpag);

Arguments

inadr

| OpenVMS usage: | address_range |
|----------------|---------------------|
| type: | longword (unsigned) |
| access: | read only |
| mechanism: | by reference |

Starting and ending virtual addresses into which the section is to be mapped. The **inadr** argument is the address of a 2-longword array containing, in order, the starting and ending process virtual addresses. Only the virtual page number portion of each virtual address is used to specify which pages are to be mapped; the low-order byte-within-page bits are ignored for this purpose.

The interpretation of the **inadr** argument depends on the setting of SEC\$M_EXPREG in the **flags** argument and on whether you are using an Alpha or a VAX system. The two system types are discussed separately in this section.

Alpha System Usage

On Alpha systems, if you do *not* set the SEC\$M_EXPREG flag, the **inadr** argument specifies the starting and ending virtual addresses of the region to be mapped. Addresses in system space are not allowed. The addresses must be aligned on CPU-specific pages; no rounding to CPU-specific pages occurs. The lower address of the **inadr** argument must be on a CPU-specific page boundary and the higher address of the **inadr** argument must be 1 less than a CPU-specific boundary, thus forming a range, from lowest to highest, of address bytes. You can use the SYI\$_PAGE_SIZE item code in the \$GETSYI system service to set the **inadr** argument to the proper values. You do this to avoid programming errors that might arise because of incorrect programming assumptions about page sizes.

If, on the other hand, you *do* set the SEC\$M_EXPREG flag, indicating that the mapping should take place using the first available space in a particular region, the **inadr** argument is used only to indicate the desired region: the program region (P0) or the control region (P1).

Caution _

Mapping into the P1 region is generally discouraged, but, if done, must be executed with extreme care. Since the user stack is mapped in P1, it is possible that references to the user stack might inadvertently read or write the pages mapped with \$CRMPSC.

When the SEC\$M_EXPREG flag is set, the second **inadr** longword is ignored, while bit 30 (the second most significant bit) of the first **inadr** longword is used to determine the region of choice. If the bit is clear, P0 is chosen; if the bit is set, P1 is chosen. On Alpha systems, bit 31 (the most significant bit) of the first **inadr** longword *must be* 0. To ensure compatibility between VAX and Alpha systems when you choose a region, Compaq recommends that you specify, for the first **inadr** longword, any virtual address in the desired region.

VAX System Usage

On VAX systems, if you do *not* set the SEC\$M_EXPREG flag, the **inadr** argument specifies the starting and ending virtual addresses of the region to be mapped. Addresses in system space are not allowed. If the starting and ending virtual addresses are the same, a single page is mapped.

_____ Note _____

If the SEC\$M_EXPREG flag is not set, Compaq recommends that the **inadr** argument always specify the entire virtual address range, from starting byte address to ending byte address. This ensures compatibility between VAX and Alpha systems.

If, on the other hand, you *do* set the SEC\$M_EXPREG flag, indicating that the mapping should take place using the first available space in a particular region, the **inadr** argument is used only to indicate the desired region: the program region (P0) or the control region (P1).

_ Caution

Mapping into the P1 region is generally discouraged, but, if done, must be executed with extreme care. Since the user stack is mapped in P1, it is possible that references to the user stack might inadvertently read or write the pages mapped with \$CRMPSC.

When the SEC\$M_EXPREG flag is set, the second **inadr** longword is ignored, while bit 30 (the second most significant bit) of the first **inadr** longword is used to determine the region of choice. If the bit is clear, P0 is chosen; if the bit is set, P1 is chosen. On VAX systems, bit 31 (the most significant bit) of the first **inadr** longword *is ignored*. To ensure compatibility between VAX and Alpha systems when you choose a region, Compaq recommends that you specify, for the first **inadr** longword, any virtual address in the desired region.

retadr

| OpenVMS usage: | address_range |
|----------------|---------------------|
| type: | longword (unsigned) |
| access: | write only |
| mechanism: | by reference |

Starting and ending process virtual addresses into which the section was actually mapped by \$MGBLSC. The **retadr** argument is the address of a 2-longword array containing, in order, the starting and ending process virtual addresses.

On Alpha systems, the **retadr** argument returns the starting and ending addresses of the *usable* range of addresses. This might differ from the total amount mapped. The **retadr** argument is required when the **relpag** argument is specified. If the section being mapped does not completely fill the last page used to map the section, the **retadr** argument indicates the highest address that actually maps the section. If the **relpag** argument is used to specify an offset into the section, the **retadr** argument reflects the offset.

acmode

| OpenVMS usage: | access_mode |
|----------------|---------------------|
| type: | longword (unsigned) |
| access: | read only |
| mechanism: | by value |

Access mode to be associated with the pages mapped into the process virtual address space. The **acmode** argument is a longword containing the access mode. The \$PSLDEF macro defines symbols for the four access modes.

The most privileged access mode used is the access mode of the caller.

flags

| OpenVMS usage: | mask_longword |
|----------------|---------------------|
| type: | longword (unsigned) |
| access: | read only |
| mechanism: | by value |

Flag mask specifying options for the operation. The **flags** argument is a longword bit vector wherein a bit when set specifies the corresponding option.

The \$SECDEF macro defines symbolic names for the flag bits. You construct the **flags** argument by specifying the symbolic names of each desired option in a logical OR operation.

The following table describes each flag option:

| Flag Option | Description |
|---------------|---|
| SEC\$M_WRT | Map the section with read/write access. By default, the section is mapped with read-only access. If SEC\$M_WRT is specified and the section is not copy-on-reference, write access is required. |
| SEC\$M_SYSGBL | Map a system global section. By default, the section is a group global section. |
| SEC\$M_EXPREG | Map the section into the first available virtual address range. By default, the section is mapped into the range specified by the inadr argument. |
| | See the inadr argument description for a complete explanation of how to set the SEC\$M_EXPREG flag. |

gsdnam

| OpenVMS usage: | section_name |
|----------------|--|
| type: | character-coded text string |
| access: | read only |
| mechanism: | by descriptor-fixed-length string descriptor |

Name of the global section. The **gsdnam** argument is the address of a character string descriptor pointing to this name string.

For group global sections, the operating system interprets the group UIC as part of the global section name; thus, the names of global sections are unique to UIC groups. Further, all global section names are implicitly qualified by their identification fields.

You can specify any name from 1 to 43 characters. All processes mapping to the same global section must specify the same name. Note that the name is case sensitive.

Use of characters valid in logical names is strongly encouraged. Valid values include alphanumeric characters, the dollar sign (\$), and the underscore (_). If the name string begins with an underscore (_), the underscore is stripped and the resultant string is considered to be the actual name. Use of the colon (:) is not permitted.

Names are first subject to a logical name translation, after the application of the prefix GBL\$ to the name. If the result translates, it is used as the name of the section. If the resulting name does not translate, the name specified by the caller is used as the name of the section.

Additional information on logical name translations and on section name processing is available in the *OpenVMS Programming Concepts Manual*.

ident

| OpenVMS usage: | section_id |
|----------------|---------------------|
| type: | quadword (unsigned) |
| access: | read only |
| mechanism: | by reference |

Identification value specifying the version number of a global section and, for processes mapping to an existing global section, the criteria for matching the identification. The **ident** argument is the address of a quadword structure containing three fields.

The first longword specifies, in the low-order two bits, the matching criteria. Their valid values, the symbolic names by which they can be specified, and their meanings are as follows:

| Value/Name | Match Criteria |
|-----------------|--|
| 0 SEC\$K_MATALL | Match all versions of the section. |
| 1 SEC\$K_MATEQU | Match only if major and minor identifications match. |
| 2 SEC\$K_MATLEQ | Match if the major identifications are equal and the minor identification of the mapper is less than or equal to the minor identification of the global section. |

The version number is in the second longword and contains two fields: a minor identification in the low-order 24 bits and a major identification in the high-order 8 bits.

If you do not specify **ident** or specify it as the value 0 (the default), the version number and match control fields default to the value 0.

| relpag | |
|----------------|---------------------|
| OpenVMS usage: | longword_unsigned |
| type: | longword (unsigned) |
| access: | read only |
| mechanism: | by value |

Relative page number within the section of the first page to be mapped. The **relpag** argument is a longword containing this number.

On Alpha systems, the **relpag** argument is interpreted as an index into the section file, measured in pagelets for a file-backed section or CPU-specific pages for a PFN-mapped section.

On Alpha and VAX systems, if you do not specify **relpag** or specify it as the value 0 (the default), the global section is mapped beginning with the first virtual block in a file-backed section or the first CPU-specific page in a PFN-mapped section.

Description

The Map Global Section service establishes a correspondence between pages (maps) in the virtual address space of the process and physical pages occupied by a global section. The protection mask specified at the time the global section is created determines the type of access (for example, read/write or read only) that a particular process has to the section.

When \$MGBLSC maps a global section, it adds pages to the virtual address space of the process. The section is mapped from a low address to a high address, whether the section is mapped in the program or control region.

If an error occurs during the mapping of a global section, the return address array, if specified, indicates the pages that were successfully mapped when the error occurred. If no pages were mapped, both longwords of the return address array contain the value -1.

Required Access or Privileges

Read access is required. If the SEC M_WRT flag is specified, write access is required.

Required Quota

The working set quota (WSQUOTA) of the process must be sufficient to accommodate the increased size of the virtual address space when the \$MGBLSC service maps a section.

If the section pages are copy-on-reference, the process must also have sufficient paging file quota (PGFLQUOTA).

This system service causes the working set of the calling process to be adjusted to the size specified by the working set quota (WSQUOTA). If the working set size of the process is less than quota, the working set size is increased; if the working set size of the process is greater than quota, the working set size is decreased.

Related Services

\$ADJSTK, \$ADJWSL, \$CRETVA, \$CRMPSC, \$DELTVA, \$DGBLSC, \$EXPREG, \$LCKPAG, \$LKWSET, \$PURGWS, \$SETPRT, \$SETSTK, \$SETSWM, \$ULKPAG, \$ULWSET, \$UPDSEC, \$UPDSECW

For more information, refer to the chapter on memory management in the *OpenVMS Programming Concepts Manual*.

| SS\$_NORMAL | The service completed successfully. |
|------------------|---|
| SS\$_ACCVIO | The input address array, the global section name or name descriptor, or the section identification field cannot be read by the caller; or the return address array cannot be written by the caller. |
| SS\$_ENDOFFILE | The starting virtual block number specified is beyond the logical end-of-file. |
| SS\$_EXQUOTA | The process exceeded its paging file quota, creating copy-on-reference pages. |
| SS\$_INSFWSL | The working set limit of the process is not large enough to accommodate the increased virtual address space. |
| SS\$_INVARG | Invalid argument specified to service. Common sources are the incorrect specification of relpag or the values in the inadr array. |
| SS\$_IVLOGNAM | The global section name has a length of 0 or has more than 43 characters. |
| SS\$_IVSECFLG | You set a reserved flag. |
| SS\$_IVSECIDCTL | The match control field of the global section identification is invalid. |
| SS\$_NOPRIV | The file protection mask specified when the global section was created prohibits the type of access requested by the caller; or a page in the input address range is in the system address space. |
| SS\$_NOSHPTS | The region ID of a shared page-table region was specified. |
| SS\$_NOSUCHSEC | The specified global section does not exist. |
| SS\$_PAGOWNVIO | A page in the specified input address range is owned by a more privileged access mode. |
| SS\$_SECREFOVF | The maximum number of references for a global section has been reached (2,147,483,647). |
| SS\$_TOOMANYLNAM | Logical name translation of the gsdnam string exceeded the allowed depth. |
| SS\$_VA_IN_USE | The existing underlying page cannot be deleted because it is associated with a buffer object. |
| SS\$_VASFULL | The virtual address space of the process is full; no space is available in the page tables for the pages created to contain the mapped global section. |

\$MGBLSC_64 (Alpha Only) Map to Global Section

On Alpha systems, establishes a correspondence between pages in the virtual address space of the process and the pages occupied by a global disk file, page file, or demand-zero section and can map to a demand-zero section with shared page tables.

This service accepts 64-bit addresses.

Format

SYS\$MGBLSC_64 gs_name_64 ,ident_64 ,region_id_64 ,section_offset_64 ,length_64 ,acmode ,flags ,return_va_64 ,return_length_64 [,start_va_64]

C Prototype

| int sys\$mgblsc_64 | <pre>(void *gsdnam_64, struct _secid *ident_64, struct _generic_64</pre> |
|--------------------|--|
| | *region_id_64, unsignedint64 section_offset_64, unsigned |
| | int64 length_64, unsigned int acmode, unsigned int flags, void |
| | *(*(return_va_64)), unsignedint64 *return_length_64,); |

Arguments

gs_name_64

| OpenVMS usage: | section_name |
|----------------|--|
| type: | character-coded text string |
| access: | read only |
| mechanism: | by 32- or 64-bit descriptor-fixed-length string descriptor |

Name of the global section. The **gs_name_64** argument is the 32- or 64-bit virtual address of a naturally aligned 32-bit or 64-bit string descriptor pointing to this name string.

You can specify any name from 1 to 43 characters. All processes mapping to the same global section must specify the same name. Note that the name is case sensitive.

Use of characters valid in logical names is strongly encouraged. Valid values include alphanumeric characters, the dollar sign (\$), and the underscore (_). If the name string begins with an underscore (_), the underscore is stripped and the resultant string is considered to be the actual name. Use of the colon (:) is not permitted.

Names are first subject to a logical name translation, after the application of the prefix GBL\$ to the name. If the result translates, it is used as the name of the section. If the resulting name does not translate, the name specified by the caller is used as the name of the section.

Additional information on logical name translations and on section name processing is available in the *OpenVMS Programming Concepts Manual*.

ident_64

OpenVMS usage:section_idtype:quadword (unsigned)access:read only

mechanism: by 32- or 64-bit reference

Identification value specifying the version number of a global section. The **ident_64** argument is a quadword containing three fields. The **ident_64** argument is the 32- or 64-bit virtual address of a naturally aligned quadword that contains the identification value.

The first longword specifies the matching criteria in its low-order two bits.

The valid values, symbolic names by which they can be specified, and their meanings are as follows:

| Value | Symbolic Name | Match Criteria |
|-------|---------------|---|
| 0 | SEC\$K_MATALL | Match all versions of the section. |
| 1 | SEC\$K_MATEQU | Match only if major and minor identifications match. |
| 2 | SEC\$K_MATLEQ | Match if the major identifications are equal and the minor identification of the mapper is less than or equal to the minor identification of the global section. |

If you specify the **ident_64** argument as 0, the version number and match control fields default to 0.

The version number is in the second longword. The version number contains two fields: a minor identification in the low-order 24 bits and a major identification in the high-order 8 bits. You can assign values for these fields by installation convention to differentiate versions of global sections. If no version number is specified when a section is created, processes that specify a version number when mapping cannot access the global section.

region_id_64

| OpenVMS usage: | region identifier |
|----------------|----------------------------|
| type: | quadword (unsigned) |
| access: | read only |
| mechanism: | by 32- or 64-bit reference |

The region ID associated with the region to map the global section. The file VADEF.H in SYS\$STARLET_C.TLB and the \$VADEF macro in STARLET.MLB define a symbolic name for each of the three default regions in P0, P1, and P2 space.

The following region IDs are defined:

| Symbol | Region |
|----------|-----------------------|
| VA\$C_P0 | Program region |
| VA\$C_P1 | Control region |
| VA\$C_P2 | 64-bit program region |

Other region IDs, as returned by the \$CREATE_REGION_64 service, can be specified.

section_offset_64

| OpenVMS usage: | byte offset |
|----------------|---------------------|
| type: | quadword (unsigned) |
| access: | read only |
| mechanism: | by value |

Offset into the global section at which to start mapping into the process's virtual address space.

If a map to a global disk file section is being requested, the **section_offset_64** argument specifies an even multiple of disk blocks. If a map to a global page file or demand-zero section is being requested, the **section_offset_64** argument specifies an even multiple of CPU-specific pages. If zero is specified, the global section is mapped beginning with the first page of the section.

If the **region_id_64** argument specifies a shared page table region, **section_offset_64** must be an even multiple of pages mapped by a page table page.

length_64

| OpenVMS usage: | byte count |
|----------------|---------------------|
| type: | quadword (unsigned) |
| access: | read only |
| mechanism: | by value |

Length, in bytes, of the desired mapping of the global disk file section.

If a map to a global section is being requested, the **length_64** argument must specify an even multiple of disk blocks. If a map to a global page file or demand-zero section is being requested, the **length_64** argument must specify an even multiple of CPU-specific pages. If zero is specified, the size of the disk file is used.

If a shared page-table region is specified by the **region_id_64** argument, **length_64** must be an even multiple of the number of bytes that can be mapped by a CPU-specific page-table page or must include the last page within the memory-resident global section.

acmode

| OpenVMS usage: | access_mode |
|----------------|---------------------|
| type: | longword (unsigned) |
| access: | read only |
| mechanism: | by value |

Access mode that is to be the owner of the pages created during the mapping. This is also the read access mode and, if the SEC\$M_WRT flag is specified, the write access mode. The **acmode** argument is a longword containing the access mode.

The \$PSLDEF macro in STARLET.MLB and the file PSLDEF.H in SYS\$STARLET_C.TLB define the following symbols and their values for the four access modes:

| Value | Symbolic Name | Access Mode | |
|-------|---------------|-------------|--|
| 0 | PSL\$C_KERNEL | Kernel | |
| 1 | PSL\$C_EXEC | Executive | |
| 2 | PSL\$C_SUPER | Supervisor | |

| Value | Symbolic Name | Access Mode | |
|-------|---------------|-------------|--|
| 3 | PSL\$C_USER | User | |

The most privileged access mode used is the access mode of the caller. Address space cannot be created within a region that has a create mode associated with it that is more privileged than the caller's mode. The condition value SS\$_IVACMODE is returned if the caller is less privileged than the create mode for the region.

flags

| OpenVMS usage: | mask_longword |
|----------------|---------------------|
| type: | longword (unsigned) |
| access: | read only |
| mechanism: | by value |

Flag mask specifying options for the operation. The **flags** argument is a longword bit vector in which each bit corresponds to a flag. The SSECDEF macro and the SECDEF.H file define a symbolic name for each flag. You construct the **flags** argument by performing a logical OR operation on the symbol names for all desired flags.

The following table describes each flag that is valid for the \$MGBLSC_64 service:

| Flag | Description |
|-----------------------|---|
| SEC\$M_EXPREG | Pages are mapped into the first available space at the current end of the specified region. |
| | If /ALLOCATE was specified when the memory-resident global section was registered in the Reserved Memory Registry, virtually aligned addresses after the first available space are chosen for the mapping. |
| | It the region_id_64 argument specifies a shared page- table region, the first available space is round up to the beginning of the next CPU-specific page-table page. |
| SEC\$M_GBL | Pages form a global section. By default, this flag is always present in this service and cannot be disabled. |
| SEC\$M_NO_ OVERMAP | Pages cannot overmap existing address space. |
| SEC\$M_SHMGS | On OpenVMS Galaxy systems, create a shared-memory global section. |
| SEC\$M_SYSGBL | The global section map is a system global section. By default, the section is a group global section. |
| SEC\$M_WRT | Map the section with read/write access. |

All other bits in the flags argument are reserved for future use by Compaq and should be specified as 0. The condition value SS\$_IVSECFLG is returned if any undefined bits are set or if an attempt is made to use the SEC\$M_PAGFIL flag, which applies only to the creation of a page-file backed section.

return_va_64OpenVMS usage:addresstype:quadword addressaccess:write only

mechanism: by 32- or 64-bit reference

The process virtual address into which the global disk or page file section was mapped. The **return_va_64** argument is the 32- or 64-bit virtual address of a naturally aligned quadword into which the service returns the virtual address.

Upon successful completion of this service, if the **section_offset_64** argument was specified, the virtual address returned in the **return_va_64** argument reflects the offset into the global section mapped such that the virtual address returned cannot be aligned on a CPU-specific page boundary. The virtual address returned will always be on an even virtual disk block boundary.

return_length_64

| OpenVMS usage: | byte count |
|----------------|----------------------------|
| type: | quadword (unsigned) |
| access: | write only |
| mechanism: | by 32- or 64-bit reference |

The length of the usable virtual address range mapped. The **return_length_64** argument is the 32- or 64-bit virtual address of a naturally aligned quadword into which the service returns the length of the virtual address range mapped in bytes.

Upon successful completion of this service, the value in the **return_length_64** argument might differ from the total amount of virtual address space mapped. The value in the **return_va_64** argument plus the value in the **return_length_64** argument indicates the address of the first byte beyond the end of the mapping of the global disk file section.

If the value in the **section_offset_64** argument plus the value in the **length_64** argument did not specify to map the entire global section, this byte can be located at an even virtual disk block boundary within the last page of the mapping.

If the section being mapped does not completely fill the last page used to represent the global disk file section, this byte can be mapped into your address space; however, it is not backed up by the disk file.

start_va_64

| OpenVMS usage: | address |
|----------------|------------------|
| type: | quadword address |
| access: | read only |
| mechanism: | by value |

The starting virtual address to which to map the global section. The specified virtual address must be a CPU-specific page-aligned address. If the flag SEC\$M_EXPREG is specified, the **start_va_64** argument must not be specified or must be specified as 0. If SEC\$M_EXPREG is set and the **start_va_64** argument is nonzero, the condition value SS\$_IVSECFLG is returned.

If the **region_id_64** argument specifies a shared page-table region, **start_va_64** must be aligned to a CPU-specific page-table page boundary.

Description

The Map to Global Section service establishes a correspondence between pages in the virtual address space of the process and pages occupied by a global disk file, page file, or memory-resident demand-zero section. This service adds pages to the virtual address space of the process.

If a global disk file or page file backed section is being mapped, invalid page table entries are placed in the process page table.

If a memory-resident global section is being mapped, global pages are not charged against the process's working set quota when the virtual memory is referenced and the global pages are not charged against the process's pagefile quota.

If the memory-resident global section was not registered in the Reserved Memory Registry or /NOALLOCATE was specified when the global section was registered, invalid page table entries are placed in the process page table.

If the memory-resident global section was registered in the Reserved Memory Registry and /ALLOCATE was specified when the memory-resident global section was registered, valid page table entries are placed in the process page tables.

If a global disk file or page file backed section is being mapped, and the flag SEC\$M_EXPREG is set, the first free virtual address within the specified region is used to start mapping to the global section.

To use the shared page tables associated with a memory-resident global section, you must first create a shared page table region (with SYS\$CREATE_REGION_ 64). To map to the memory-resident global section using the shared page tables you must do the following:

- Specify a shared page table region in the **region_id_64** argument.
- Specify SEC\$M_WRT in the **flags** argument.
- Set the flag SEC\$M_EXPREG or provide a CPU-specific page-table pagealigned virtual address in the **start_va_64** argument.
- Specify a CPU-specific page-table page-aligned value for the **section_offset_64** argument or zero.
- Specify a value for the **map_length_64** argument that is an even multiple of bytes mapped by a CPU-specific page-table page, or include the last page of the section or zero.

See the description of \$CREATE_REGION_64 for information about calculating virtual addresses that are aligned to a CPU-specific page table page boundary.

A memory-resident global section can be mapped with shared page tables or private page tables. The following table lists the factors associated with determining whether the mapping occurs with shared page tables or private page tables:

| Global Section Created with Shared Page Tables | Shared Page-Table Region Specified by region_id_64 | Type of Page Tables Used in Mapping |
|---|--|--|
| No | No | Private |
| No | Yes | Private |

| Global Section Created with Shared Page Tables | Shared Page-Table Region Specified by region_id_64 | Type of Page Tables Used in Mapping |
|---|--|--|
| Yes | No | Private |
| Yes | Yes | Shared |

In general, if the flag SEC\$M_EXPREG is set, the first free virtual address within the specified region is used to map to the global section.

If the flag SEC\$M_EXPREG is set, a memory-resident global section is being mapped and the **region_id_64** argument indicates a shared page-table region, the first free virtual address within the specified region is rounded up to a CPU-specific page-table page boundary and used to map to the global section.

If the flag SEC\$M_EXPREG is set and the /ALLOCATE qualifier was specified with the SYSMAN command RESERVED_MEMORY ADD for the memoryresident global section, the first free virtual address within the specified region is rounded up to the same virtual alignment as the physical alignment of the preallocated pages and used to map to the global section. Granularity hints are set appropriately for each process private page-table entry (PTE).

In general, if the flag SEC\$M_EXPREG is clear, the virtual address in the **start_va_64** argument is used to map to the global section.

If the flag SEC\$M_EXPREG is clear and a memory-resident global section is being mapped, the value specified in the **start_va_64** argument can determine if the mapping is possible and if granularity hints are used in the private page tables. If a shared page-table region is specified by the **region_id_64** argument, the virtual address specified by the **start_va_64** argument must be on an even CPU-specific page-table page boundary or an error is returned by this service. If the **region_id_64** argument does not specify a shared page-table region and the /ALLOCATE qualifier was specified with the SYSMAN command RESERVED_ MEMORY ADD for this global section, granularity hints are used only if the virtual alignment of **start_va_64** is appropriate for the use of granularity hints (either 8-page, 64-page or 512-page alignment).

Whenever granularity hints are being used within the mapping of a memoryresident global section, if the **length_64** argument is not an exact multiple of the alignment factor, lower granularity hints factors are used as appropriate at the higher addressed portion of the global section. If the **section_offset_64** argument is specified, a lower granularity hint factor can be used throughout the mapping of the global section to match the physical alignment of the first page mapped.

If the condition value SS\$_ACCVIO is returned by this service, a value *cannot* be returned in the memory locations pointed to by the **return_va_64** and **return_length_64** arguments.

If a condition value other than SS \ACCVIO is returned, the returned address and returned length indicate the pages that were successfully mapped before the error occurred. If no pages were mapped, the **return_va_64** argument contains the value -1.

Required Privileges

Required Quota

If private page tables are used to map to the global section, the working set limit quota (WSQUOTA) of the process must be sufficient to accommodate the increased size of the process page tables required by the increase in virtual address space when the section is mapped.

If private page tables are used to map to a memory-resident global section, the pagefile quota (PGFLQUOTA) of the process must be sufficient to accommodate the increased size of the process page tables required by the increase in virtual address space.

If the process is mapping to a global copy-on-reference section, the pagefile quota (PGFLQUOTA) of the process must be sufficient to accommodate the increased size of the virtual address space.

Related Services

\$CREATE_GDZRO, \$CREATE_GFILE, \$CREATE_GPFILE, \$CREATE_REGION_ 64, \$CRMPSC_GDZRO_64, \$CRMPSC_GFILE_64, \$CRMPSC_GPFILE_64, \$DELETE_REGION_64, \$DELTVA_64, \$LCKPAG_64, \$LKWSET_64, \$MGBLSC, \$MGBLSC_GPFN_64, \$PURGE_WS, \$ULKPAG_64, \$ULWSET_64, \$UPDSEC_ 64, \$UPDSEC_64W

Condition Values Returned

| SS\$_NORMAL | The service completed successfully. |
|----------------------|---|
| SS\$_ACCVIO | The gs_name_64 argument cannot be read by the caller, or the return_va_64 argument or the return_length_64 argument cannot be written by the caller. |
| SS\$_EXPGFLQUOTA | The process's page file quota is not large enough to accommodate the increased virtual address space. |
| SS\$_GBLSEC_MISMATCH | Global section type mismatch. The specified global section was found; however, it is not a global disk-file, page-file, or demand-zero section. |
| SS\$_INSFWSL | The process's working set limit is not large enough to accommodate the increased virtual address space. |
| SS\$_IVACMODE | The specified access mode is greater than PSL\$_ USER or the caller's mode is less privileged than the create mode associated with the region. Or, if a shared page table region is specified by the region_id_64 argument, the acmode argument does not match the access mode of the shared PTEs. |
| SS\$_IVLOGNAM | The specified global section name has a length of 0 or has more than 43 characters. |
| SS\$_IVREGID | An invalid region ID was specified. |
| SS\$_IVSECFLG | An invalid flag, a reserved flag, or an invalid combination of flags was specified. |

| SS\$_IVSECIDCTL | The match control field of the global section identification is invalid. |
|---------------------|--|
| SS\$_LEN_NOTBLKMULT | The length_64 argument is not a multiple of virtual disk blocks if a map to a global section was requested (SEC\$M_PAGFIL is clear in the flags argument). |
| SS\$_LEN_NOTPAGMULT | The length_64 argument is not a multiple of CPU-specific pages and a map to a global page file section was requested. |
| SS\$_NOSHPTS | The region ID of a shared page-table region was specified, and a gobal section was specified that is not a memory-resident demand-zero section. |
| SS\$_NOSHPTS | The region ID of a shared page table region was specified. |
| SS\$_NOSUCHSEC | The specified global section does not exist. |
| SS\$_OFF_NOTPAGALGN | The section_offset_64 argument is not CPU- specific page aligned if a map to a global page-file or demand-zero section is requested. Or, if a shared page table region is specified by the region_id_64 argument, the section_offset_64 argument is not CPU-specific page-table page aligned. |
| SS\$_OFFSET_TOO_BIG | The section_offset_64 argument specified is beyond the logical end-of-file. |
| SS\$_PAGNOTINREG | A page in the specified input address range is not within the specified region. |
| SS\$_PAGOWNVIO | A page in the specified input address range already exists and cannot be deleted because it is owned by a more privileged access mode. |
| SS\$_PROTVIO | The file protection mask specified when the global section was created prohibits the type of access requested by the caller. |
| SS\$_REGISFULL | The specified virtual region is full; no space is available in the region for the pages created to contain the mapped section. |
| SS\$_SECREFOVF | The maximum number of references for a global section has been reached (2,147,483,647). |
| SS\$_SECTBLFUL | There are no entries available in the system global section table. |
| SS\$_TOOMANYLNAM | The logical name translation of the gs_name_64 argument exceeded the allowed depth of 10. |
| SS\$_VA_IN_USE | A page in the specified input address range is already mapped and the flag SEC\$M_NO_ OVERMAP is set, or a page in the specified input address range is in another region, in system space, or inaccessible; or, the existing underlying page cannot be deleted because it is associated with a buffer object. |

System Service Descriptions \$MGBLSC_64 (Alpha Only)

| SS\$_VA_NOTPAGALGN | The start_va_64 argument is not CPU-specific page aligned. Or, if a shared page table region is specified by the region_id_64 argument, the start_va_64 argument is not CPU-specific page-table page aligned. |
|--------------------|--|
| SS\$_NOWRTACC | The specified global section is not copy-on- reference and does not allow write access. |

\$MGBLSC_GPFN_64 (Alpha Only) Map Global Page Frame Section

On Alpha systems, establishes a correspondence between pages in the virtual address space of the process and the pages occupied by a global page frame section.

This service accepts 64-bit addresses.

Format

SYS\$MGBLSC_GPFN_64 gs_name_64 ,ident_64 ,region_id_64 ,relative_page ,page_count ,acmode ,flags ,return_va_64 ,return_length_64 [,start_va_64]

C Prototype

| int sys\$mgblsc_gpfn_64 | (void *gsdnam_64, struct _secid *ident_64, struct _generic_64 *region_id_64, unsigned int relative_page, unsigned int page_count, unsigned int acmode, unsigned |
|-------------------------|---|
| | <pre>int flags, void *(*(return_va_64)), unsignedint64 *return_length_64,);</pre> |

Arguments

gs_name_64

| OpenVMS usage: | section_name |
|----------------|--|
| type: | character-coded text string |
| access: | read only |
| mechanism: | by 32- or 64-bit descriptor-fixed-length string descriptor |

Name of the global section. The **gs_name** argument is the 32- or 64-bit virtual address of a naturally aligned 32-bit or 64-bit descriptor pointing to this name string.

You can specify any name from 1 to 43 characters. All processes mapping to the same global section must specify the same name. Note that the name is case sensitive.

Use of characters valid in logical names is strongly encouraged. Valid values include alphanumeric characters, the dollar sign (\$), and the underscore (_). If the name string begins with an underscore (_), the underscore is stripped and the resultant string is considered to be the actual name. Use of the colon (:) is not permitted.

Names are first subject to a logical name translation, after the application of the prefix GBL\$ to the name. If the result translates, it is used as the name of the section. If the resulting name does not translate, the name specified by the caller is used as the name of the section.

Additional information on logical name translations and on section name processing is available in the *OpenVMS Programming Concepts Manual*.

ident_64OpenVMS usage:section_idtype:quadword (unsigned)access:read only

mechanism: by 32- o

by 32- or 64-bit reference

Identification value specifying the version number of a global section. The **ident_64** argument is a quadword containing three fields. The **ident_64** argument is the 32- or 64-bit virtual address of a naturally aligned quadword that contains the identification value.

The first longword specifies the matching criteria in its low-order two bits. The valid values, symbolic names by which they can be specified, and their meanings are as follows:

| Value | Symbolic Name | Match Criteria |
|-------|---------------|---|
| 0 | SEC\$K_MATALL | Match all versions of the section. |
| 1 | SEC\$K_MATEQU | Match only if major and minor identifications match. |
| 2 | SEC\$K_MATLEQ | Match if the major identifications are equal and the minor identification of the mapper is less than or equal to the minor identification of the global section. |

If you specify the **ident_64** argument as 0, the version number and match control fields default to 0.

The version number is in the second longword. The version number contains two fields: a minor identification in the low-order 24 bits and a major identification in the high-order 8 bits. You can assign values for these fields by installation convention to differentiate versions of global sections. If no version number is specified when a section is created, processes that specify a version number when mapping cannot access the global section.

region_id_64

| OpenVMS usage: | region identifier |
|----------------|----------------------------|
| type: | quadword (unsigned) |
| access: | read only |
| mechanism: | by 32- or 64-bit reference |

The region ID associated with the region to map the private page frame section. The file VADEF.H in SYS\$STARLET_C.TLB and the \$VADEF macro in STARLET.MLB define a symbolic name for each of the three default regions in P0, P1, and P2 space.

The following region IDs are defined:

| Symbol | Region |
|----------|-----------------------|
| VA\$C_P0 | Program region |
| VA\$C_P1 | Control region |
| VA\$C_P2 | 64-bit program region |

Other region IDs, as returned by the \$CREATE_REGION_64 service, can be specified.

System Service Descriptions \$MGBLSC_GPFN_64 (Alpha Only)

relative_page

| OpenVMS usage: | CPU-specific page count |
|----------------|-------------------------|
| type: | longword (unsigned) |
| access: | read only |
| mechanism: | by value |

Relative CPU-specific page number within the global section to start mapping.

page_count

| OpenVMS usage: | CPU-specific page count |
|----------------|-------------------------|
| type: | longword (unsigned) |
| access: | read only |
| mechanism: | by value |

Length of mapping in CPU-specific pages. If zero is specified, the global page frame section is mapped to the end of the section.

acmode

| OpenVMS usage: | access-mode |
|----------------|---------------------|
| type: | longword (unsigned) |
| access: | read only |
| mechanism: | by value |

Access mode to be associated with the pages mapped into the process virtual address space. The **acmode** argument is a longword containing the access mode. The \$PSLDEF macro defines symbols for the four access modes.

The most privileged access mode used is the access mode of the caller. Address space cannot be created within a region that has a create mode associated with it that is more privileged than the caller's mode. The condition value SS\$_IVACMODE is returned if the caller is less privileged than the create mode for the region.

flags

| OpenVMS usage: | mask_longword |
|----------------|---------------------|
| type: | longword (unsigned) |
| access: | read only |
| mechanism: | by value |

Flag mask specifying options for the operation. The **flags** argument is a longword bit vector in which each bit corresponds to a flag. The \$SECDEF macro and the SECDEF.H file define a symbolic name for each flag. You construct the **flags** argument by performing a logical OR operation on the symbol names for all desired flags.

The following table describes each flag that is valid for the \$MGBLSC_GPFN_64 service:

| Flag | Description |
|---------------|--|
| SEC\$M_GBL | Pages form a global section. By default, this flag is always present in this service and cannot be disabled. |
| SEC\$M_EXPREG | Map the section into the first available space at the current end of the specified region. If this flag is specified, the start_va_64 argument is not used. |

| Flag | Description |
|---------------|--|
| SEC\$M_PERM | Pages are permanent. By default, this flag is always present in this service and cannot be disabled. |
| SEC\$M_PFNMAP | Pages form a page frame section. By default, this flag is always present in this service and cannot be disabled. |
| SEC\$M_PAGFIL | Pages form a global page-file section. SEC\$M_PAGFIL also implies SEC\$M_WRT and SEC\$M_DZRO. |
| SEC\$M_SYSGBL | Map a system global section. By default, the section is a group global section. |
| SEC\$M_WRT | Map the section with read/write access. By default, the section is mapped with read-only access. If SEC\$M_WRT is specified, write access is required. |

All other bits in the **flags** argument are reserved for future use by Compaq and should be specified as 0. The condition value SS\$_IVSECFLG is returned if any undefined bits are set or if an illegal combination of flags is set.

return_va_64

| OpenVMS usage: | address |
|----------------|----------------------------|
| type: | quadword address |
| access: | write only |
| mechanism: | by 32- or 64-bit reference |

The lowest process virtual address into which the global page frame section was mapped. The **return_va_64** argument is the 32- or 64-bit virtual address of a naturally aligned quadword that contains the virtual address.

return_length_64

| OpenVMS usage: | byte count |
|----------------|----------------------------|
| type: | quadword (unsigned) |
| access: | write only |
| mechanism: | by 32- or 64-bit reference |

The 32- or 64-bit virtual address of a naturally aligned quadword into which the \$MGBLSC_GPFN_64 service returns the length of the virtual address range in bytes.

start_va_64

| OpenVMS usage: | address |
|----------------|------------------|
| type: | quadword address |
| access: | read only |
| mechanism: | by value |

The starting virtual address to map the global section. The specified virtual address must be a CPU-specified page-aligned address. If the flag SEC\$M_EXPREG is specified, the **start_va_64** argument must not be specified or must be specified as 0. If SEC\$M_EXPREG is set and the **start_va_64** argument is nonzero, the condition value SS\$_IVSECFLG is returned.

Always refer to the **return_va_64** and **return_length_64** arguments to determine the range of virtual addresses mapped.

Description

The Map Global Page Frame Section service establishes a correspondence between pages in the virtual address space of the process and pages occupied by a global page frame section. It adds pages to the virtual address space of the process.

Pages mapped to a global page frame section are not included in or charged against the process's working set; they are always valid. Do not lock these pages in the working set by using \$LKWSET; this can result in a machine check if they are in I/O space.

If the condition value SS\$_ACCVIO is returned by this service, a value *cannot* be returned in the memory locations pointed to by the **return_va_64** and **return_length_64** arguments.

If a condition value other than SS\$_ACCVIO is returned, the returned address and returned length indicate the pages that were successfully mapped before the error occurred. If no pages were mapped, the **return_va_64** argument will contain the value -1, and a value *cannot* be returned in the memory location pointed to by the **return_length_64** argument.

Required Privileges

Read access is required. If the SEC M_WRT flag is specified, write access is required.

Required Quota

The working set quota (WSQUOTA) of the process must be sufficient to accommodate the increased length of the process page table required by the increase in virtual address space.

The page file quota (PAGFLQUOTA) of the process must be sufficient to accommodate the increased number of process page tables required by the increase in virtual address space. (Note that this service can return the SS\$_ EXPGFLQUOTA.)

Related Services

\$CREATE_GPFN, \$CREATE_REGION_64, \$CRMPSC_GPFN_64, \$DELETE_ REGION_64, \$DELTVA_64, \$MGBLSC, \$MGBLSC_64

Condition Values Returned

| SS\$_NORMAL | The service completed successfully. |
|----------------------|---|
| SS\$_ACCVIO | The gs_name_64 argument cannot be read by the caller, or the return_va_64 or return_length_64 argument cannot be written by the caller. |
| SS\$_GBLSEC_MISMATCH | Global section type mismatch. The specified global section was found; however, it is not a global page frame section. |
| SS\$_ILLRELPAG | The specified relative page argument is either larger than the highest page number within the section or is not a valid 32-bit physical page frame number. |

System Service Descriptions \$MGBLSC_GPFN_64 (Alpha Only)

| SS\$_INSFWSL | The working set limit of the process is not large enough to accommodate the increased virtual address space. |
|--------------------|--|
| SS\$_IVACMODE | The caller's mode is less privileged than the create mode associated with the region. |
| SS\$_IVLOGNAM | The specified global section name has a length of 0 or has more than 43 characters. |
| SS\$_IVREGID | Invalid region ID specified. |
| SS\$_IVSECFLG | An invalid flag, a reserved flag, or an invalid combination of flags was specified. |
| SS\$_IVSECIDCTL | The match control field of the global section identification is invalid. |
| SS\$_NOSUCHSEC | The specified global section does not exist. |
| SS\$_NOWRTACC | The specified global section is not copy-on- reference and does not allow write access. |
| SS\$_PROTVIO | The file protection mask specified when the global section was created prohibits the type of access requested by the caller. |
| SS\$_PAGNOTINREG | A page in the specified range is not within the specified region. |
| SS\$_PAGOWNVIO | A page in the specified range already exists and cannot be deleted because it is owned by a more privileged access mode than that of the caller. |
| SS\$_REGISFULL | The specified virtual region is full; no space is available in the region for the pages created to contain the mapped global section. |
| SS\$_TOOMANYLNAM | The logical name translation of the gs_name_64 argument exceeded the allowed depth of 10. |
| SS\$_VA_IN_USE | The existing underlying page cannot be deleted because it is associated with a buffer object. |
| SS\$_VA_NOTPAGALGN | The start_va_64 argument is not CPU-specific page aligned. |

\$MOD_HOLDER Modify Holder Record in Rights Database

Modifies the specified holder record of the target identifier in the rights database.

Format

SYS\$MOD_HOLDER id ,holder ,[set_attrib] ,[clr_attrib]

C Prototype

int sys\$mod_holder (unsigned int id, struct _generic_64 *holder, unsigned int set_attrib, unsigned int clr_attrib);

Arguments

id

| OpenVMS usage: | rights_id |
|----------------|---------------------|
| type: | longword (unsigned) |
| access: | read only |
| mechanism: | by value |

Binary value of target identifier whose holder record is modified when \$MOD_HOLDER completes execution. The **id** argument is a longword containing the identifier value.

holder

| OpenVMS usage: | rights_holder |
|----------------|---------------------|
| type: | quadword (unsigned) |
| access: | read only |
| mechanism: | by reference |

Identifier of holder being modified when \$MOD_HOLDER completes execution. The **holder** argument is the address of a quadword containing the UIC identifier of the holder in the first longword and the value of 0 in the second longword.

set_attrib

OpenVMS usage:mask_longwordtype:longword (unsigned)access:read onlymechanism:by value

Bit mask of attributes to be enabled for the identifier when \$MOD_HOLDER completes execution. The **set_attrib** argument is a longword containing the attribute mask.

The attributes actually enabled are the intersection of those specified and the attributes of the identifier. If you specify the same attribute in **set_attrib** and **clr_attrib**, the attribute is enabled.

Symbol values are offsets to the bits within the longword. You can also obtain the values as masks with the appropriate bit set using the prefix KGB\$M rather than KGB\$V. The following symbols for each bit position are defined in the system macro library (\$KGBDEF):

| Bit Position | Meaning When Set |
|------------------|---|
| KGB\$V_DYNAMIC | Allows holders of the identifier to remove it from or add it to the process rights list by using the DCL command SET RIGHTS_LIST. |
| KGB\$V_NOACCESS | Makes any access rights of the identifier null and void. This attribute is intended as a modifier for a resource identifier or the Subsystem attribute. |
| KGB\$V_RESOURCE | Allows the holder to charge resources, such as disk blocks, to the identifier. |
| KGB\$V_SUBSYSTEM | Allows holders of the identifier to create and maintain protected subsystems by assigning the Subsystem ACE to the application images in the subsystem. |

clr_attrib

| OpenVMS usage: | mask_longword |
|----------------|---------------------|
| type: | longword (unsigned) |
| access: | read only |
| mechanism: | by value |

Bit mask of attributes to be disabled for the identifier when \$MOD_HOLDER completes execution. The **clr_attrib** argument is a longword containing the attribute mask.

If you specify the same attribute in **set_attrib** and **clr_attrib**, the attribute is enabled.

Symbol values are offsets to the bits within the longword. You can also obtain the values as masks with the appropriate bit set using the prefix KGB\$M rather than KGB\$V. The following symbols for each bit position are defined in the system macro library (\$KGBDEF):

| Bit Position | Meaning When Set |
|------------------|---|
| KGB\$V_DYNAMIC | Allows holders of the identifier to remove it from or add it to the process rights list by using the DCL command SET RIGHTS_LIST. |
| KGB\$V_NOACCESS | Makes any access rights of the identifier null and void. This attribute is intended as a modifier for a resource identifier or the Subsystem attribute. |
| KGB\$V_RESOURCE | Allows the holder to charge resources, such as disk blocks, to the identifier. |
| KGB\$V_SUBSYSTEM | Allows holders of the identifier to create and maintain protected subsystems by assigning the Subsystem ACE to the application images in the subsystem. |

Description

The Modify Holder Record in Rights Database service modifies the specified holder record in the rights database. Identifier attributes can be added or removed.

When you specify both the **set_attrib** and **clr_attrib** arguments, the attribute is cleared first. Thus, if you specify the same attribute bit with each argument, the result is that the bit is set.

Required Access or Privileges

Write access to the rights database is required.

Required Quota

None

Related Services

\$ADD_HOLDER, \$ADD_IDENT, \$ASCTOID, \$CREATE_RDB, \$FIND_HELD, \$FIND_HOLDER, \$FINISH_RDB, \$GET_SECURITY, \$GRANTID, \$IDTOASC, \$MOD_IDENT, \$REM_HOLDER, \$REM_IDENT, \$REVOKID, \$SET_SECURITY

Condition Values Returned

| SS\$_NORMAL | The service completed successfully. |
|---------------|---|
| SS\$_ACCVIO | The holder argument cannot be read by the caller. |
| SS\$_BADPARAM | The specified attributes contain invalid attribute flags. |
| SS\$_INSFMEM | The process dynamic memory is insufficient for opening the rights database. |
| SS\$_IVIDENT | The specified identifier or holder identifier is of invalid format. |
| SS\$_NOSUCHID | The specified identifier does not exist in the rights database, or the specified holder identifier does not exist in the rights database. |
| RMS\$_PRV | The user does not have write access to the rights database. |

Because the rights database is an indexed file accessed with OpenVMS RMS, this service can also return RMS status codes associated with operations on indexed files. For descriptions of these status codes, refer to the *OpenVMS Record Management Services Reference Manual*.

\$MOD_IDENT Modify Identifier in Rights Database

Modifies the specified identifier record in the rights database.

Format

SYS\$MOD_IDENT id ,[set_attrib] ,[clr_attrib] ,[new_name] ,[new_value]

C Prototype

int sys\$mod_ident (unsigned int id, unsigned int set_attrib, unsigned int clr_attrib, void *new_name, unsigned int new_value);

Arguments

| id | |
|----------------|---------------------|
| OpenVMS usage: | rights_id |
| type: | longword (unsigned) |
| access: | read only |
| mechanism: | by value |

Binary value of identifier whose identifier record is modified when \$MOD_IDENT completes execution. The **id** argument is a longword containing the identifier value.

set_attrib

| OpenVMS usage: | mask_longword |
|----------------|---------------------|
| type: | longword (unsigned) |
| access: | read only |
| mechanism: | by value |

Bit mask of attributes to be enabled for the identifier when \$MOD_IDENT completes execution. The **set_attrib** argument is a longword containing the attribute mask.

The attributes actually enabled are the intersection of those specified and the attributes of the identifier. If you specify the same attribute in **set_attrib** and **clr_attrib**, the attribute is enabled.

Symbol values are offsets to the bits within the longword. You can also obtain the values as masks with the appropriate bit set using the prefix KGB\$M rather than KGB\$V. The following symbols for each bit position are defined in the system macro library (\$KGBDEF):

| Bit Position | Meaning When Set |
|----------------------|---|
| KGB\$V_DYNAMIC | Allows holders of the identifier to remove it from or add it to the process rights list by using the DCL command SET_ RIGHTS_LIST. |
| KGB\$V_HOLDER_HIDDEN | Prevents someone from getting a list of users who hold an identifier, unless they own the identifier themselves. |

| Bit Position | Meaning When Set |
|--------------------|---|
| KGB\$V_NAME_HIDDEN | Allows holders of an identifier to have it translated—either from binary to ASCII or vice versa—but prevents unauthorized users from translating the identifier. |
| KGB\$V_NOACCESS | Makes any access rights of the identifier null and void. This attribute is intended as a modifier for a resource identifier or the Subsystem attribute. |
| KGB\$V_RESOURCE | Allows holders of an identifier to charge disk space to the identifier. It is used only for file objects. |
| KGB\$V_SUBSYSTEM | Allows holders of the identifier to create and maintain protected subsystems by assigning the Subsystem ACE to the application images in the subsystem. |

clr_attrib

| OpenVMS usage: | mask_longword |
|----------------|---------------------|
| type: | longword (unsigned) |
| access: | read only |
| mechanism: | by value |

Bit mask of attributes to be disabled for the identifier when \$MOD_IDENT completes execution. The **clr_attrib** argument is a longword containing the attribute mask.

If you specify the same attribute in **set_attrib** and **clr_attrib**, the attribute is enabled.

Symbol values are offsets to the bits within the longword. You can also obtain the values as masks with the appropriate bit set using the prefix KGB\$M rather than KGB\$V. The following symbols for each bit position are defined in the system macro library (\$KGBDEF):

| Bit Position | Meaning When Set |
|----------------------|---|
| KGB\$V_DYNAMIC | Allows holders of the identifier to remove it from or add it to the process rights list by using the DCL command SET_ RIGHTS_LIST. |
| KGB\$V_HOLDER_HIDDEN | Prevents someone from getting a list of users who hold an identifier, unless they own the identifier themselves. |
| KGB\$V_NAME_HIDDEN | Allows holders of an identifier to have it translated—either from binary to ASCII or vice versa—but prevents unauthorized users from translating the identifier. |

| Bit Position | Meaning When Set |
|------------------|--|
| KGB\$V_NOACCESS | Makes any access rights of the identifier null and void. This attribute is intended as a modifier for a resource identifier or the Subsystem attribute. |
| KGB\$V_RESOURCE | Allows holders of an identifier to charge disk space to the identifier. It is used only for file objects. |
| KGB\$V_SUBSYSTEM | Allows holders of the identifier to create and maintain protected subsystems by assigning the Subsystem ACE to the application images in the subsystem. |

new_name

| OpenVMS usage: | char_string |
|----------------|--|
| type: | character-coded text string |
| access: | read only |
| mechanism: | by descriptor-fixed-length string descriptor |

New name to be given to the specified identifier. The **new_name** argument is the address of the descriptor pointing to the identifier name string.

An identifier name consists of 1 to 31 alphanumeric characters, including dollar signs (\$) and underscores (_), and must contain at least one nonnumeric character. Any lowercase characters specified are automatically converted to uppercase.

new_value

| OpenVMS usage: | rights_id |
|----------------|---------------------|
| type: | longword (unsigned) |
| access: | read only |
| mechanism: | by value |

New value to be assigned to the specified identifier. The **new_value** argument is a longword containing the binary value of the specified identifier. When the identifier value is changed, \$MOD_IDENT also changes the value of the identifier in all of the holder records in which the specified identifier appears.

Description

The Modify Identifier in Rights Database service modifies the specified identifier record in the rights database. Identifier attributes can be added or removed. The identifier name or value can be changed. When you specify both the **set_attrib** and **clr_attrib** arguments, the attribute is cleared first. Thus, if you specify the same attribute bit with each argument, the result is that the bit is set.

Required Access or Privileges

Write access to the rights database is required.

Required Quota

None

Related Services

\$ADD_HOLDER, \$ADD_IDENT, \$ASCTOID, \$CREATE_RDB, \$FIND_HELD, \$FIND_HOLDER, \$FINISH_RDB, \$GRANTID, \$IDTOASC, \$MOD_HOLDER, \$REM_HOLDER, \$REM_IDENT, \$REVOKID

Condition Values Returned

| SS\$_NORMAL | The service completed successfully. |
|---------------|---|
| SS\$_NOSUCHID | The specified identifier does not exist in the rights database. |
| SS\$_BADPARAM | The specified attributes contain invalid attribute flags. |
| SS\$_DUPIDENT | The specified identifier value already exists. |
| SS\$_DUPLNAM | The specified identifier name already exists in the rights database. |
| SS\$_INSFMEM | The process dynamic memory is insufficient for opening the rights database. |
| SS\$_IVIDENT | The specified identifier is of invalid format. |
| RMS\$_PRV | The user does not have write access to the rights database. |

Because the rights database is an indexed file accessed with OpenVMS RMS, this service can also return RMS status codes associated with operations on indexed files. For descriptions of these status codes, refer to the *OpenVMS Record Management Services Reference Manual*.

\$MOUNT Mount Volume

Mounts a tape, disk volume, or volume set and specifies options for the mount operation.

Format

SYS\$MOUNT itmlst

C Prototype

int sys\$mount (void *itmlst);

Argument

| itmlst | |
|----------------|---------------------|
| OpenVMS usage: | item_list_3 |
| type: | longword (unsigned) |
| access: | read only |
| mechanism: | by reference |

Item list specifying options for the mount operation. The **itmlst** argument is the address of a list of item descriptors, each of which specifies an option and provides the information needed to perform the operation.

The item list must include at least one device item descriptor and is terminated by a longword value of 0.

The following diagram depicts the format of a single item descriptor:

| 31 | 15 | |
|-----------------------|---------------|--|
| Item code | Buffer length | |
| Buffer address | | |
| Return length address | | |

ZK-5186A-GE

The following table defines the item descriptor fields:

| Descriptor Field | Definition |
|------------------|---|
| Buffer length | A word specifying the length (in bytes) of the buffer that supplies the information \$MOUNT needs to process the specified item code. The required length of the buffer depends on the item code specified in the item code field of the item descriptor. If the value of the buffer length is too small, \$MOUNT truncates the data. |
| Item code | A word containing a user-supplied symbolic code that specifies an option for the MOUNT operation. The \$MNTDEF macro defines these codes. |

| Descriptor Field | Definition |
|-----------------------|---|
| Buffer address | A longword containing the address of the buffer that supplies information to \$MOUNT. |
| Return length address | This field is not used. |

Item Codes

MNT\$_ACCESSED

Specifies the number of directories that will be in use, concurrently, on the volume. The buffer must contain a longword integer value in the range 0 to 255. This value overrides the number of directories specified when the volume was initialized. To specify MNT\$_ACCESSED, the caller must have OPER privilege. The MNT\$_ACCESSED item code applies only to disks.

MNT\$_BLOCKSIZE

Specifies the default block size for tape volumes. The buffer must contain a longword integer value in the range 20 to 65,532 bytes for OpenVMS RMS operations or 10 to 65,534 bytes for operations that do not use RMS. The MNT\$_____BLOCKSIZE item code applies only to tapes.

If you do not specify MNT\$_BLOCKSIZE, the default block size is 2048 bytes for Files-11 tape volumes and 512 bytes for foreign and unlabeled tapes.

You must specify MNT\$_BLOCKSIZE when mounting (1) tapes that do not have ANSI HDR2 labels, (2) tapes to which data will be written from compatibility mode, and (3) tapes that are to contain records whose size is larger than the default value.

MNT\$_COMMENT

Specifies text to be associated with an operator request. The buffer must contain a character string of no more than 78 characters. This text will be printed on the operator's console if an operator request is issued for the device being mounted.

MNT\$_DENSITY

Specifies the density at which data is to be written to a foreign or unlabeled tape. The buffer must contain a longword value that specifies one of the following legal densities: 800, 1600, or 6250 bpi. The MNT\$_DENSITY item code applies only to tapes.

The specified density will be used only if (1) the tape is foreign or unlabeled and (2) the first operation is a write.

MNT\$_DEVNAM

Specifies the name of the device to be mounted. The buffer must contain a character string of from 1 to 64 characters, which is the device name. The device name can be a physical device name or a logical name; if it is a logical name, it must translate to a physical device name.

The MNT\$_DEVNAM item code must appear at least once in an item list, and it can appear more than once. It appears more than once when a volume set is being mounted, because, in this case, one device is being mounted for each volume in the volume set.

MNT\$_EXTENSION

Specifies the number of blocks by which files will be extended. The buffer must contain a longword value in the range 0 to 65,535. The MNTS_EXTENSION item code applies only to disks.

MNT\$_EXTENT

Specifies the size of the extent cache in units of extent pointers. The buffer must contain a longword value, which specifies this size. To specify MNT\$_EXTENT, you need OPER privilege. The value 0 (the default) disables caching. The MNT\$_ EXTENT item code applies only to disks.

MNT\$_FILEID

Specifies the size of the file-ID cache in units of file numbers. The buffer must contain a longword value, which specifies this size. To specify MNT\$_FILEID, you need OPER privilege. The value 1 disables caching. The MNT\$_FILEID item code applies only to disks.

MNT\$_FLAGS

Specifies a 2-longword bit vector wherein each bit specifies an option for the mount operation. The buffer must contain a quadword, which is the bit vector.

The \$MNTDEF macro defines symbolic names for each option (bit) in the bit vector. You construct the bit vector by specifying the symbolic names for the desired options in a logical OR operation. In the first longword you logically OR the MNT\$M_ mask bits, and in the second longword you logically OR the MNT2\$M_ mask bits. The following table describes the symbolic names for each option. The MNT2\$M_ options are at the end of the table.

| Option | Description |
|----------------|--|
| MNT\$M_CLUSTER | The volume is to be mounted for clusterwide access; that is, every OpenVMS Cluster node can access the volume. \$MOUNT mounts the volume first on the caller's node and then on every other node in the existing cluster. |
| | Only system or group volumes can be mounted clusterwide. If you do not specify MNT\$M_GROUP or MNT\$M_SYSTEM, \$MOUNT mounts the volume as a system volume, provided the caller has SYSNAM privilege. To mount a group volume clusterwide, the caller must have GRPNAM privilege. To mount a system volume clusterwide, the caller must have SYSNAM privilege. MNT\$M_CLUSTER has no effect if the system is not a member of a cluster. MNT\$M_CLUSTER applies only to disks. |
| MNT\$M_FOREIGN | The volume is to be mounted as a foreign volume; a foreign volume is not Files-11 structured. If you specify MNT\$M_FOREIGN, the following item codes can each appear in the item list only once: the caller must either own the volume or have VOLPRO privilege. |
| MNT\$M_GROUP | The logical name for the volume to be mounted is entered in the group logical name table, and the volume is made accessible to other users with the same UIC group number as that of the calling process. To specify MNT\$M_GROUP, the caller must have GRPNAM privilege. MNT\$M_GROUP applies only to disks. |

System Service Descriptions \$MOUNT

| Option | Description |
|------------------------------|--|
| MNT\$M_INCLUDE | Automatically reconstructs a shadow set to the state it was in before the shadow set was dissolved (due to dismounting or system failure). Use this option to mount a shadow set or a volume set of shadow sets. You must specify the exact name of the original virtual unit and the device name of at least one of the shadow set members. The shadowing software reads the shadow set membership information from the named device to determine the membership of the original shadow set. You can include the MNT\$M_INCLUDE option in executable images to have a shadow set reconstructed. Using MNT\$M_INCLUDE prevents your having to manually reinstate shadow sets after they have been dismounted. |
| | If you do not select this option, \$MOUNT does not automatically reconstruct the former shadow set. |
| MNT\$M_INIT_CONT | Additional volumes in the volume set are to be initialized without operator intervention. \$MOUNT initializes new volumes with the protections specified for the first magnetic tape of the volume set and creates unique volume label names for up to 99 volumes in a volume set. |
| | If MNT\$M_INIT_CONT is specified, you must allocate multiple magnetic tape drives to the volume set. If \$MOUNT switches to a drive that has no magnetic tape loaded or has the wrong magnetic tape loaded or if \$MOUNT tries to read a magnetic tape that is not loaded, it notifies the operator to load the correct magnetic tape. \$MOUNT will dismount and unload volumes as soon as they have been read or written. The operator can load the next volume in the volume set before the current reel of the volume set reaches the end of the magnetic tape. |
| | If writing to the volume set, SMOUNT automatically (1) switches to the next magnetic tape drive, (2) initializes that magnetic tape with the same volume name and protection as specified in the volume labels of the first volume in the set, and (3) notifies the operator that the switch has occurred. If reading the volume set, SMOUNT generates the label for the next volume in the volume set and reads that volume. |
| | The label name that \$MOUNT generates for each additional volume in the volume set consists of six characters: the first four characters are the same as the first four characters of the label name of the previous volume; the fifth and sixth characters represent the number of the volume in the volume set. MNT\$M_INIT_CONT applies only to magnetic tapes. |
| MNT\$M_MESSAGE | Messages will be sent to the caller's SYS\$OUTPUT device. |
| MNT\$M_MINICOPY_ OPTIONAL | \$MOUNT fails if minicopy has not been enabled on the disk. |
| MNT\$M_MINICOPY_ REQUIRED | \$MOUNT continues even if minicopy has not been enabled on the disk. |

| Option | Description |
|------------------|--|
| MNT\$M_MULTI_VOL | Specifies, for foreign or unlabeled magnetic tapes, that subsequent volumes can be processed by overriding MOUNT's access checks. You can use this option when a utility that supports multivolume magnetic tape sets needs to process subsequent volumes, and these volumes do not contain labels that MOUNT can interpret. You need VOLPRO privilege to specify the MNT\$M_MULTI_VOL option. MNT\$M_MULTI_VOL can only be used with the MNT\$M_ FOREIGN option. |
| | Compaq recommends the use of this qualifier only when it is not possible to alter the utility to explicitly perform MOUNT and DISMOUNT operations on each reel in the set. |
| MNT\$M_NOASSIST | \$MOUNT does not request operator assistance if errors are encountered during the mount operation. If not specified, \$MOUNT requests operator assistance to recover from some error conditions. |
| MNT\$M_NOAUTO | Automatic volume labeling (AVL) and automatic volume recognition (AVR) are to be disabled. If MNT\$M_NOAUTO is specified, the operator must enter commands from the console to process each additional volume in a volume set. When a volume is finished processing, the operator specifies the drive on which the next volume is loaded and the label name of the next volume. You might want to use MNT\$M_NOAUTO to disable AVL and AVR when not reading a volume set sequentially. |
| | You can enable AVL and AVR by specifying MNT\$M_INIT_CONT. MNT\$M_NOAUTO applies only to magnetic tapes. |
| MNT\$M_NOCACHE | All caching associated with the volume is turned off. Specifying MNT\$M_NOCACHE is equivalent to (1) specifying MNT\$M_ WRITETHRU, (2) specifying a value of 1 for the item descriptor MNT\$_FILEID, and (3) specifying a value of 0 for the item descriptors MNT\$M_EXTENT and MNT\$M_QUOTA. |
| MNT\$M_NOCOPY | Disables full copy operations on all physical devices being mounted or added to a shadow set. This option provides you with the opportunity to confirm the states of all of the devices or members of a shadow set before proceeding with any full copy operation. This prevents any accidental loss of data that could occur if an unintended device is added to the shadow set. If you do not select this option, \$MOUNT automatically overwrites the data on shadow set members that are not current. When you select this option, a \$MOUNT operation fails if any of the specified potential shadow set members require full copy operations. |
| MNT\$M_NODISKQ | potential shadow set members require full copy operations. Disk quotas are not to be enforced for the volume to be mounted. If not specified, disk quotas are enforced. To specify MNT\$M_ NODISKQ, the caller must either own the volume or have VOLPRO privilege. MNT\$M_NODISKQ applies only to disks. |

System Service Descriptions \$MOUNT

| Option | Description |
|------------------|--|
| MNT\$M_NOHDR3 | ANSI HDR3 and HDR4 labels are not to be written to magnetic tapes as they are mounted. If not specified, ANSI HDR3 and HDR4 labels are written to all tapes. |
| | Use MNT\$M_NOHDR3 when writing to volumes that will be read by a system, such as the RT-11 system, which does not process HDR3 and HDR4 labels correctly. MNT\$M_NOHDR3 applies only to tapes. |
| MNT\$M_NOLABEL | The volume is to be mounted as a foreign volume; a foreign volume is not Files-11 structured. If you specify MNT\$M_NOLABEL, the following item codes can each appear in the item list only once: MNT\$_DEVNAM, MNT\$_VOLNAM, and MNT\$_LOGNAM. To specify MNT\$M_NOLABEL, the caller must either own the volume or have VOLPRO privilege. |
| MNT\$M_NOMNTVER | The volume is not marked as a candidate for automatic mount verification. If not specified, the volume is marked as a candidate for mount verification. |
| MNT\$M_NOREBUILD | The volume to be mounted should be returned to active use immediately, without performing a rebuild operation. This flag defers the disk rebuild operation, so that the volume to be mounted is returned to active use immediately. A rebuild operation can consume a considerable amount of time, depending on the number of files on the volume and on the number of different file owners (if quotas are in use). The volume can be rebuilt later with the DCL command SET VOLUME/REBUILD to recover the free space; for more information, refer to the <i>OpenVMS DCL Dictionary</i>. If a disk volume is improperly dismounted, for example, during a system failure, it must be rebuilt to recover any caching limits that were enabled on the volume at the time of the dismount. By default, \$MOUNT attempts to rebuild. When mounting a volume set, you must mount all members of the set to reclaim all available free space. |
| MNT\$M_NOUNLOAD | MNT\$M_NOREBUILD applies only to disks. The volume to be mounted is not to be unloaded when it is dismounted. Specifying MNT\$M_NOUNLOAD causes the volume to remain loaded when it is dismounted unless the dismount explicitly requests that the volume be unloaded. |
| MNT\$M_NOWRITE | The volume to be mounted is software write locked. If not specified, the volume is assumed to have read and write access. |

| Option | Description |
|-------------------|---|
| MNT\$M_OVR_ACCESS | If the installation allows, this option overrides any character in the accessibility field of the volume. The necessity of this option is defined by the installation. That is, each installation has the option of specifying a routine that the magnetic tape file system will use to process this field. By default, the operating system provides a routine that checks this field in the following manner: |
| | • If the magnetic tape was created on a version of the operating system that conforms to Version 3 of ANSI, then you must use this option to override any character other than an ASCII space. |
| | • If a protection is specified and that magnetic tape conforms to an ANSI standard that is higher than Version 3, then you must use this option to override any character other than an ASCII 1. |
| | To specify MNT\$M_OVR_ACCESS, the caller must either own the volume or have VOLPRO privilege. MNT\$M_OVR_ACCESS applies only to tapes. |
| MNT\$M_OVR_EXP | A tape that has not yet reached its expiration date can be overwritten. To specify MNT\$M_OVR_EXP, the caller must own the volume or have VOLPRO privilege. |
| MNT\$M_OVR_IDENT | You can mount the volume without specifying the volume name (by using the MNT\$_VOLNAM item code). If specified, the following options must not be specified: MNT\$M_CLUSTER, MNT\$M_ GROUP, MNT\$M_SHARE, and MNT\$M_SYSTEM. |
| MNT\$M_OVR_LOCK | The software write lock that occurs when a volume has a corrupted storage bit mask can be overridden. |
| MNT\$M_OVR_SETID | Checks on the volume set identification are not to be performed when subsequent reels in the volume set are mounted. MNT\$M_ OVR_SETID applies only to tapes. |
| MNT\$M_OVR_SHAMEM | Allows you to mount former shadow set members outside of the shadow set. If you do not specify this option, SMOUNT automatically mounts the volume write-locked to prevent accidental deletion of data. To specify this option, you must either own the volume or have VOLPRO privilege. When you use this option, the shadow set generation number is erased from the volume. If you then remount the volume in the former shadow set, \$MOUNT considers it an unrelated volume and marks it for a full copy operation. |

System Service Descriptions \$MOUNT

| Option | Description |
|----------------------------|---|
| MNT\$M_OVR_VOLO | The volume label's owner identifier field is not to be processed. \$MOUNT reads volume owner and protection information from the volume owner field of the volume labels. |
| | The operating system requires that you specify MNT\$M_OVR_ VOLO to process magnetic tapes when all of the following conditions exist: (1) the volume was created on an operating system other than OpenVMS; (2) the volume was initialized with a protection specified; and (3) the volume conforms to the Version 3 ANSI label standard. |
| | To specify MNT\$M_OVR_VOLO, the caller must either have VOLPRO privilege or own the volume. MNT\$M_OVR_VOLO applies only to tapes. |
| MNT\$M_READCHECK | Read checks are to be performed following all read operations. |
| MNT\$M_REQUIRE_ MEMBERS | Controls whether every physical device specified with the /SHADOW qualifier must be accessible when the MOUNT command is issued in order for the \$MOUNT system service to take effect. |
| MNT\$M_SHARE | Volume is to be mounted shared and is therefore accessible to other users. MNT\$M_SHARE applies only to disks. |
| | If the volume was previously mounted shared by another user and MNT\$M_SHARE is specified in the current call, all other options specified in the current call are ignored. |
| | If the caller allocated the device and specified MNT\$M_SHARE in the call to \$MOUNT, \$MOUNT will deallocate the device so that other users can access the volume. |
| MNT\$M_SYSTEM | The logical name for the volume to be mounted is entered in the system logical name table, and the volume is made accessible to all other users, provided that UIC-based protection allows access to the volume. To specify MNT\$M_SYSTEM, the caller must have SYSNAM privilege. MNT\$M_SYSTEM applies only to disks. |
| MNT\$M_TAPE_DATA_ WRITE | Enables the tape controller's write cache for this device. Enabling the write cache improves data throughput for write operations. By default, the tape controller's write cache is disabled for the device. |
| MNT\$M_VERIFY_LABEL | This option applies only to tape systems that support a write cache. Requires that any member to be added to the shadow set have a volume label of SCRATCH_DISK. This helps ensure that the wrong disk is not added to a shadow set. If you plan to use VERIFY_ LABEL, you must first assign the disk to a label. You can do this either by initializing the disk to be added to the set with the label SCRATCH_DISK, or by specifying the label for the disk with the SET VOLUME/LABEL command. |
| MNT\$M_WRITECHECK | Write checks are to be performed after all write operations. |
| MNT\$M_WRITETHRU | Disables the deferred write feature for file headers. By default this feature is enabled, which improves the performance of the applications, such as PATHWORKS, that use it. The deferred write feature is not available on Files-11 ODS-1 volumes. |
| MNT2\$M_CDROM | Mounts a volume assuming the media to be ISO 9660 (or High Sierra) formatted. |

| Option | Description |
|-------------------------------|---|
| MNT2\$M_COMPACTION | Enables data compaction for those magnetic tapes that support data compaction (TA90, TA91, and others). |
| MNT2\$M_DISKQ | Controls whether quotas are to be enforced on the specified disk volume. |
| MNT2\$_DSI | Enables XAR permissions Owner and Group for XARs containing DIGITAL System Identifiers (DSI). For more information, refer to the <i>OpenVMS Record Management Services Reference Manual</i> . |
| MNT2\$_INCLUDE | Automatically reconstructs a former shadow set to the way it was before the shadow set was dissolved. Applicable only if you have the volume shadowing option. For more information, refer to <i>Volume Shadowing for OpenVMS</i> . |
| MNT2\$M_ NOCOMPACTION | Forces the density to no compaction for those magnetic tapes that support data compaction (TA90, TA91, and others). |
| MNT2\$_OVR_LIMITED_ SEARCH | For disk type devices that do not provide for bad-block revectoring, it is possible that the Files-11 homeblock has been placed numerous I/Os from the start of the volume. To decrease the failover time when accessing media which does not contain a valid Files-11 homeblock, a limited-search algorithm was implemented. This switch overrides the limited-search algorithm so that the entire volume will be searched for a valid Files-11 homeblock. |
| MNT2\$M_OVR_NOFE | This bit mask is set to override those SCSI devices that do not support forced error functionality. By overriding those SCSI devices not supporting forced error capabilities, MNT2\$M_OVR_NOFE enables those devices to be mounted; otherwise, the shadowing code would report to \$MOUNT that the device does not support forced error, and the device would not be mounted. |
| MNT2\$_OVR_SECURITY | Enables you to continue mounting a volume if an error is returned because the volume has an invalid SECURITY.SYS file. You must have the VOLPRO privilege or own the volume to use this keyword. |
| MNT2\$M_SUBSYSTEM | Enables the processing of protected subsystem identifiers on the volume. By default, subsystem identifiers are ignored on all but the system disk. Requires SECURITY privilege. |
| MNT2\$M_XAR | Enables enforcement of the extended record attribute (XAR) access controls. For more information about XAR, refer to the <i>OpenVMS</i> <i>System Manager's Manual</i> . |

MNT\$_LIMIT

Specifies the maximum amount of free space in the extent cache. The buffer must contain a longword value, which specifies the amount of free space in units of tenths of a percent of the disk's total free space. The MNT\$_LIMIT item code applies only to disks.

MNT\$_LOGNAM

Specifies a logical name for the volume; this logical name is equated to the device name specified by the first MNTS_DEVNAM item code. The buffer must contain a character string from 1 to 64 characters, which is the logical name.

Unless you specify MNT\$M_GROUP or MNT\$M_SYSTEM, the logical name is entered in the process logical name table.

MNT\$_OWNER

Specifies the UIC to be assigned ownership of the volume. The buffer must contain a longword octal value, which is the UIC. If the volume is Files-11 structured, the specified value overrides the ownership recorded on the volume. You need either VOLPRO privilege or ownership of the volume to assign a UIC to a Files-11 structured volume.

MNT\$_PROCESSOR

For magnetic tapes and Files-11 On-Disk Structure Level 1 disks, MNT\$_ PROCESSOR specifies the name of the ancillary control process (ACP) that is to process the volume. The specified ACP overrides the default ACP associated with the device.

For Files-11 On-Disk Structure Level 2 disks, MNT§_PROCESSOR controls block cache allocation.

To specify MNT\$_PROCESSOR, the caller must have OPER privilege.

The buffer must contain a character string specifying either the string UNIQUE, a device name, or a file specification. Following is a description of the action taken for each of these cases:

| String | Description | | | | | |
|----------|--|--|--|--|--|--|
| UNIQUE | For magnetic tapes and Files-11 Structure Level 1 disks, UNIQUE specifies that \$MOUNT create a new process to execute a copy of the default ACP image associated with the device specified by the MNT\$_DEVNAM item code. For Files-11 Structure Level 2 disks, UNIQUE allocates a separate block cache. | | | | | |
| ddcu | For magnetic tapes and Files-11 Structure Level 1 disks, <i>ddcu</i> specifies that \$MOUNT use the ACP process currently being used by the device <i>ddcu</i> . The device specified must be in the format <i>ddcu</i> , for example, DRA3. | | | | | |
| | For Files-11 Structure Level 1 disks, <i>ddcu</i> specifies that \$MOUNT take the block allocation from the specified device. | | | | | |
| filespec | Specifies that \$MOUNT create a new process to execute the ACP image with the file specification <i>filespec</i> . Wildcard characters are not allowed in the file specification. The file must be in the disk and directory specified by the logical name SYS\$SYSTEM. This operation requires CMKRNL privilege. | | | | | |

MNT\$_QUOTA

Specifies the size of the quota record cache in units of quota records. The buffer must contain a longword value, which is this size. To specify MNT\$_QUOTA, you need OPER privilege. The value 0 disables caching. The MNT\$_QUOTA item code applies only to disks.

MNT\$_RECORDSIZ

Specifies the number of characters in each record and is used with MNT\$_____BLOCKSIZE to specify the data formats for foreign volumes. The buffer must contain a longword value less than or equal to the block size. The MNT\$_____RECORDSIZ item code applies only to tapes.

If you do not specify MNT\$_RECORDSIZ, the record size is assumed to be equal to the block size.

MNT\$_SHAMEM

Specifies the name of a physical device to be mounted into a shadow set. The MNT\$_SHAMEM descriptor is a 1- to 64-character string containing the device name. The string can be a physical device name or a logical name; if it is a logical name, it must translate to a physical device name. An item list must contain at least one item descriptor specifying a member; this item descriptor must appear after the MNT\$_SHANAM item descriptor.

Volume Shadowing for OpenVMS automatically performs a copy or a merge operation, if necessary, when it mounts the disk into the shadow set.

MNT\$_SHANAM

Specifies the name of the virtual unit to be mounted. The buffer is a 1- to 64character string containing the device name. The virtual unit name can be a logical name; if it is a logical name, it must translate to a virtual unit name.

Because every shadow set is represented by a virtual unit, you must include at least one MNT\$_SHANAM item descriptor in the item list that you pass to \$MOUNT to create and mount the shadow set. If you are mounting a volume set containing more than one shadow set, you must include one MNT\$_SHANAM item descriptor for each virtual unit included in the volume set.

The relative position of the item descriptors in the item list determines the membership of the shadow set. That is, it indicates which members should be bound to a specific virtual unit to form the shadow set. You must first specify the virtual unit by using the MNT\$_SHANAM item code. Then, you can specify any number of members that are to be represented by that virtual unit by using one of the following item codes: MNT\$_SHAMEM, MNT\$_SHAMEM_COPY, or MNT\$_SHAMEM_MGCOPY. If you specify one shadow set and want to specify a second, specify a second virtual unit item descriptor. The members you specify subsequently are bound to the shadow set represented by the virtual unit specified in the second virtual unit item descriptor.

MNT\$_UCS

Specifies a descriptor containing a Universal Character Sequence (UCS) defined by ISO 2022 and used when mounting an ISO 9660 CD-ROM. For more information, refer to the *OpenVMS System Manager's Manual*.

MNT\$_UNDEFINED_FAT

Specifies the default file attributes to be used for the records on ISO 9660 media for which no record format has been specified.

The buffer contains a 32-bit structure that defines a file's record format, record attributes, and maximum record size.

The following diagram depicts the structure of the Undefined File Attributes buffer:

| 31 | 24 | 23 16 | 15 0 |
|-------------|----|--------------|--------------|
| UNFAT\$B_RF | M | UNFAT\$B_RAT | UNFAT\$W_MRS |
| | | | ZK-6644A-GE |

The following table defines the buffer fields:

| Buffer Field | Definition |
|--------------|---|
| UNFAT\$W_MRS | Maximum record size; specifies the maximum record size for all records in a file: 0 to 32767. Applies only to FIXED or STREAM formats. |
| UNFAT\$B_RAT | Record attributes; specifies the attributes for all records in a file: NONE, CR, FTN, PRN, NOBKS. Applies only to non-STREAM record formats. |
| UNFAT\$B_RFM | Record format; specifies the format for all records in a file: FIXED, VARIABLE, STREAM, STREAM_ LF, STREAM_CR, LSB_VARIABLE, or MST_ VARIABLE. |

MNT\$_VOLNAM

Specifies the name of the volume to be mounted on the device. The number of characters allowed in a volume name depends on the type of device, as follows:

| Device Type | Number of Characters in Label | | | | |
|---------------|-------------------------------|--|--|--|--|
| Magnetic tape | 0-6 | | | | |
| Files-11 disk | 1–12 | | | | |
| ISO 9660 disk | 1-32 | | | | |

The operating system requires disk volume labels to be unique in the first 12 characters within a given domain.

The MNT\$_VOLNAM item code can appear more than once in an item list; it appears more than once when a volume set is being mounted because, in this case, one volume name is given to each volume in the volume set.

When a disk volume set is being mounted, you must specify MNT\$_DEVNAM and MNT\$_VOLNAM once for each volume of the volume set. The \$MOUNT service mounts the volume specified by the first MNT\$_VOLNAM item code on the device specified by the first MNT\$_DEVNAM item code in the item list; it mounts the volume specified by the second MNT\$_VOLNAM code on the device specified by the second MNT\$_DEVNAM code, and so on for all specified volumes and devices. Thus, there must be an equal number of these two item codes in the item list.

When a tape volume set is being mounted, the number of MNT\$_DEVNAM item codes specified need not be equal to the number of MNT\$_VOLNAM item codes specified, because more than one volume can be mounted on the same device.

MNT\$_VOLSET

Specifies the name of a volume set. The buffer must contain a character string from 1 to 12 alphanumeric characters, which is the volume set name.

An ISO 9660 volume set name can be from 1 to 128 characters in length.

Volume set names must be unique in the first 12 characters. In addition, if the first 12 characters of the volume set name are the same as the first 12 characters of any volume label, a lock manager deadlock will occur. To avoid this problem, you must override either the volume label (by using the MNT\$_VOLNAM item code) or the volume set name (by using the MNT\$_VOLSET item code).

When you specify MNT\$_VOLSET, volumes specified by the MNT\$_VOLNAM item code are bound into a new volume set or added to an existing volume set, depending on whether the name specified by MNT\$_VOLSET is a new or already existing name.

When you specify MNT\$_VOLSET to add volumes to an existing volume set, the root volume (RVN1) must either (1) already be mounted or (2) be specified first (by the MNT\$_DEVNAM and MNT\$_VOLNAM item codes) in the item list.

When you specify MNT\$_VOLSET to create a new volume set, the first volume specified (by the MNT\$_DEVNAM and MNT\$_VOLNAM item codes) in the item list becomes the root volume.

MNT\$_VPROT

Specifies the protection to be assigned to the volume. The buffer must contain a longword protection mask, which specifies the four types of access allowed to the four categories of user.

The protection mask consists of four 4-bit fields. Each field grants or denies read, write, logical, and physical access to a category of users. Cleared bits grant access; set bits deny access. The following diagram depicts the structure of the protection mask:

| | Wc | orld | | Grou | | | | Owner | | | | System | | | |
|----|----|------|----|------|----|---|---|-------|---|---|---|--------|---|---|---|
| Ρ | L | w | R | Ρ | L | W | R | Р | L | W | R | Ρ | L | W | R |
| 15 | 14 | 13 | 12 | 11 | 10 | 9 | 8 | 7 | 6 | 5 | 4 | 3 | 2 | 1 | 0 |

If you do not specify MNT\$_VPROT or specify it as the value 0, the volume receives the protection that it was assigned when it was initialized. To specify MNT\$_VPROT for a Files-11 structured volume, the caller must either own the volume or have VOLPRO privilege.

MNT\$_WINDOW

Specifies the number of mapping pointers to be allocated for file windows. The buffer must contain a longword value in the range 7 to 80. This value overrides the default value that was applied when the volume was initialized. The MNT\$_WINDOW item code applies only to disks.

When a file is opened, the file system uses the mapping pointers to access the data in the file. To specify MNT\$_WINDOW, you need OPER privilege.

Description

The Mount Volume service mounts a tape, disk volume, or volume set and specifies options for the mount operation.

When a subprocess mounts a private volume without explicitly allocating the device, the master process of the job becomes the owner of this device. This provision is necessary because the subprocess can be deleted and the volume should remain privately mounted for this job.

When a subprocess explicitly allocates a device and then mounts a private volume on this device, this subprocess retains the device ownership. In this case, only subprocesses of the device owner, and processes with SHARE privilege, have access to the device. The \$MOUNT service uses the following system resources to mount volumes with group or systemwide access allowed:

- Nonpaged pool
- Paged pool

When \$MOUNT mounts a disk volume, the logical name DISK\$volume-label is always created. If you specify a logical name in the mount request that is different from DISK\$volume-label, there will be two logical names associated with the device.

If the logical name of a volume is in a process-private table, then the name is not deleted when the volume is dismounted.

Required Access or Privileges

To mount a volume on a device, you must have read or control access to that device.

To mount a particular volume, the caller must either own or have privilege to access the specified volume or volumes. The privileges required depend on the operation and are listed with the item codes that specify the operation.

The calling process must have TMPMBX or PRMMBX privilege to perform an operator-assisted mount. SECURITY privilege is required to enable protected subsystems.

Required Quota

None

Related Services

\$ALLOC, \$ASSIGN, \$BRKTHRU, \$BRKTHRUW, \$CANCEL, \$CREMBX, \$DALLOC, \$DASSGN, \$DELMBX, \$DEVICE_SCAN, \$DISMOU, \$GETDVI, \$GETDVIW, \$GETMSG, \$GETQUI, \$GETQUIW, \$INIT_VOL, \$PUTMSG, \$QIO, \$QIOW, \$SNDERR, \$SNDJBC, \$SNDJBCW, \$SNDOPR

Condition Values Returned

| SS\$_NORMAL | The service completed successfully. |
|----------------|--|
| SS\$_ACCVIO | The item list or an address specified in the item list cannot be accessed. |
| SS\$_BADPARAM | A buffer length of 0 was specified with a nonzero item code; an illegal item code was specified; or no device was specified. |
| SS\$_NOGRPNAM | The caller does not have GRPNAM privilege. |
| SS\$_NOHOMEBLK | Files-11 home block not found on volume. |
| SS\$_NOOPER | The caller does not have the required OPER privilege. |
| SS\$_NOPRIV | The caller does not have sufficient privilege to access a specified volume. |
| SS\$_NOSUCHDEV | The specified device does not exist on the host system. |
| SS\$_NOSYSNAM | The caller does not have SYSNAM privilege. |

The \$MOUNT service can also return a condition value that is specific to the Mount utility. The symbolic definition macro \$MOUNDEF defines these condition values.

\$MTACCESS Magnetic Tape Accessibility

Allows installations to provide their own routine to interpret and output the accessibility field in the VOL1 and HDR1 labels of an ANSI labeled magnetic tape.

Format

SYS\$MTACCESS lblnam ,[uic] ,[std_version] ,[access_char] ,[access_spec] ,type

C Prototype

int sys\$mtaccess (unsigned int *lblnam, unsigned int uic, unsigned int std_version, unsigned int access_char, unsigned int access_spec, unsigned int type);

Arguments

IblnamOpenVMS usage:addresstype:longword (unsigned)access:read onlymechanism:by reference

ANSI label to be processed. The **lblnam** argument is the address of a longword containing the label. On input, the label passed is either the VOL1 or HDR1 label read from the magnetic tape; on output of labels, the value of this field is 0. The type of label passed is determined by **type**.

uic

| OpenVMS usage: | uic |
|----------------|---------------------|
| type: | longword (unsigned) |
| access: | read only |
| mechanism: | by value |

UIC of the user performing the operation. The **uic** argument is a longword containing the UIC.

std_version

| OpenVMS usage: | longword_unsigned |
|----------------|---------------------|
| type: | longword (unsigned) |
| access: | read only |
| mechanism: | by value |

Decimal equivalent of the ANSI standard version read from the VOL1 label. The **std_version** argument is a longword containing the standard version number.

access_char

| OpenVMS usage: | longword_unsigned |
|----------------|---------------------|
| type: | longword (unsigned) |
| access: | read only |
| mechanism: | by value |

Accessibility character specified by the user. The **access_char** argument is a byte containing the accessibility character used for the output of labels.

access_spec

| OpenVMS usage: | longword_unsigned |
|----------------|---------------------|
| type: | longword (unsigned) |
| access: | read only |
| mechanism: | by value |

Value specifying whether the accessibility character passed in **access_char** was specified by the user.

The **access_spec** argument is a byte containing one of the following values:

| Value | Meaning |
|------------------|---------|
| MTA\$K_CHARVALID | Yes |
| MTA\$K_NOCHAR | No |

This argument is used only for the output of labels.

type

| OpenVMS usage: | longword_unsigned |
|----------------|---------------------|
| type: | longword (unsigned) |
| access: | read only |
| mechanism: | by value |

Type of accessibility field to process.

The **type** argument is a byte containing one of the following values:

| Value | Meaning |
|----------------|---------------------|
| MTA\$K_INVOL1 | Input a VOL1 label |
| MTA\$K_INHDR1 | Input a HDR1 label |
| MTA\$K_OUTVOL1 | Output a VOL1 label |
| MTA\$K_OUTHDR1 | Output a HDR1 label |

Description

The Magnetic Tape Accessibility service allows installations to provide their own routine to interpret and output the accessibility field in the VOL1 and HDR1 labels of ANSI labeled magnetic tapes. The installation can override the default routine by providing an MTACCESS.EXE executive loaded image.

The default installation routine first checks the ANSI standard version of the label. For magnetic tapes with a version number of 3 or less, the routine outputs either a blank or the character you specified. On input of these magnetic tapes, the routine checks for a blank and returns the value SS\$_FILACCERR if the field is not blank.

For magnetic tapes with a version number greater than 3, the routine outputs either the character specified by the **access_char** argument or an ASCII 1 if no character was specified. On input of these magnetic tapes, the routine checks for a blank. If the field is blank, R0 is set to 0. In that case, you are given full access and protection is not checked. If the field contains an ASCII 1, and the VOL1 Implementation Identifier field contains the system code, R0 is set to SS\$_NORMAL. In that case, the protection is checked. If the field is not blank and does not contain an ASCII 1, R0 is set to SS\$_FILACCERR, which forces you to override accessibility checking and allows the magnetic tape file system to check protection.

The following table summarizes the results of label input check:

| Contents of R0 | Result |
|----------------|---|
| SS\$_NORMAL | Check the protection on the magnetic tape. |
| 0 | Give the user full access. Protection is not checked. |
| SS\$_FILACCERR | Check for explicit override, then check protection. |

Note that the default accessibility routine does not output SS\$_NOVOLACC or SS\$_NOFILACC. These statuses are included for the installation's use, and the magnetic tape file system handles these cases.

The magnetic tape file system calls \$MTACCESS to process the accessibility field in the VOL1 and HDR1 labels. After a call to the system service, the magnetic tape file system checks that the installation did not move the magnetic tape. If the magnetic tape was moved, the magnetic tape file system completes the current operation with an SS\$_TAPEPOSLOST error. Finally, it processes the remainder of the label according to the status returned by \$MTACCESS.

Required Access or Privileges

Because accessibility is an installation-provided routine, the operating system cannot determine which users have the authority to override the processing of this field. However, the magnetic tape file system allows only operator class users to deal with blank magnetic tapes so that a user must have both OPER and VOLPRO privileges to initialize or mount blank magnetic tapes.

Required Quota

None

Related Services

\$ADD_HOLDER, \$ADD_IDENT, \$ASCTOID, \$CHECK_ACCESS, \$CHKPRO, \$CREATE_RDB, \$ERAPAT, \$FIND_HELD, \$FIND_HOLDER, \$FINISH_RDB, \$FORMAT_ACL, \$FORMAT_AUDIT, \$GET_SECURITY, \$GRANTID, \$HASH_ PASSWORD, \$IDTOASC, \$MOD_HOLDER, \$MOD_IDENT, \$PARSE_ACL, \$REM_HOLDER, \$REM_IDENT, \$REVOKID, \$SET_SECURITY

| SS\$_NORMAL | The service completed successfully. |
|----------------|--|
| SS\$_FILACCERR | The accessibility characteristic in the HDR1 label is not blank and you cannot access the file without overriding the field. |
| SS\$_NOFILACC | The user has no access to the file. |
| SS\$_NOVOLACC | The user has no access to the volume. |

\$NUMTIM Convert Binary Time to Numeric Time

Converts an absolute or delta time from 64-bit system time format to binary integer date and time values.

On Alpha systems, this service accepts 64-bit addresses.

Format

SYS\$NUMTIM timbuf ,[timadr]

C Prototype

int sys\$numtim (unsigned short int timbuf [7], struct _generic_64 *timadr);

Arguments

| timbuf | |
|----------------|------------------------------------|
| OpenVMS usage: | vector_word_unsigned |
| type: | word (unsigned) |
| access: | write only |
| mechanism: | by 32- or 64-bit reference (Alpha) |
| | by 32-bit reference (VAX) |

Buffer into which \$NUMTIM writes the converted date and time. The **timbuf** argument is the 32-bit address (on VAX systems) or the 32- or 64-bit address (on Alpha systems) of a 7-word structure.

The following diagram depicts the fields in this structure:

| 31 | 15 0 |
|------------------|----------------------|
| Month of year | Year since 0 |
| Hour of day | Day of month |
| Second of minute | Minute of hour |
| | Hundredths of second |

ZK-1716-GE

If the **timadr** argument specifies a delta time, \$NUMTIM returns the value 0 in the year since 0 and month of year fields. It returns in the day of month field the number of days specified by the delta time.

timadr

| OpenVMS usage: | date_time |
|----------------|------------------------------------|
| type: | quadword |
| access: | read only |
| mechanism: | by 32- or 64-bit reference (Alpha) |
| | by 32-bit reference (VAX) |

The 64-bit time value to be converted. The **timadr** argument is the 32-bit address (on VAX systems) or the 32- or 64-bit address (on Alpha systems) of a quadword containing this time. A positive-time value represents an absolute time, while a negative time value indicates a delta time.

If you do not specify timadr, \$NUMTIM returns the current system time.

If **timadr** specifies the value 0, \$NUMTIM returns the base date (November 17, 1858).

| SS\$_NORMAL | The service completed successfully. |
|-------------|--|
| SS\$_ACCVIO | The 64-bit time value cannot be read by the caller, or the buffer cannot be written by the caller. |
| SS\$_IVTIME | The specified delta time is equal to or greater than 10,000 days. |

\$NUMUTC Convert UTC Time to Numeric Components

Converts an absolute 128-bit binary time into its numeric components. The numeric components are returned in local time.

On Alpha systems, this service accepts 64-bit addresses.

Format

SYS\$NUMUTC timbuf ,[utcadr]

C Prototype

int sys\$numutc (unsigned short int timbuf [13], unsigned int *utcadr [4]);

Arguments

| type: access: | vector_word_unsigned word write only by 32- or 64-bit reference (Alpha) |
|------------------|--|
| mechanism: | by 32- or 64-bit reference (Alpha) by 32-bit reference (VAX) |

Buffer into which \$NUMUTC writes the converted date and time. The **timbuf** argument is the 32-bit address (on VAX systems) or the 32- or 64-bit address (on Alpha systems) of a 13-word structure containing time, inaccuracy of time, and time differential factor. The time differential factor encoded in the 128-bit buffer is used to convert the UTC to its numerical components. Negative values in the inaccuracy field indicate an infinite inaccuracy.

The following diagram depicts the fields in this structure:

| 31 | 15 0 |
|----------------------------|----------------------|
| Month of year | Year since 0 |
| Hour of day | Day of month |
| Second of minute | Minute of hour |
| Inacc days | Hundredths of second |
| Inacc minutes | Inacc hours |
| Inacc hundredths of second | Inacc seconds |
| | TDF in minutes |

ZK-4631A-GE

utcadr

| OpenVMS usage: | coordinated universal time |
|----------------|------------------------------------|
| type: | utc_date_time |
| access: | read only |
| mechanism: | by 32- or 64-bit reference (Alpha) |
| | by 32-bit reference (VAX) |

The 128-bit UTC time value to be converted.

The **utcadr** argument is optional; if it is not used, \$NUMUTC will use the current time.

| SS\$_NORMAL | The service completed successfully. |
|--------------|-------------------------------------|
| SS\$_INVTIME | The 128-bit UTC time is not valid. |

\$PARSE_ACL Parse Access Control List Entry

Parses the specified text string and converts it to the binary representation for an access control entry (ACE).

Format

SYS\$PARSE_ACL aclstr ,aclent ,[errpos] ,[accnam] ,[nullarg]

C Prototype

int sys\$parse_acl (void *aclstr, void *aclent, unsigned short int *errpos, void *accnam, int (*routin)(void));

Arguments

| aclstr | |
|----------------|--|
| OpenVMS usage: | char_string |
| type: | character-coded text string |
| access: | read only |
| mechanism: | by descriptor-fixed-length string descriptor |

Formatted ACE that is parsed when \$PARSE_ACL completes execution. The **aclstr** argument is the address of a string descriptor pointing to the text string to be parsed.

aclent

| OpenVMS usage: | char_string |
|----------------|--|
| type: | character-coded text string |
| access: | write only |
| mechanism: | by descriptor-fixed-length string descriptor |

Description of the ACE that is parsed when \$PARSE_ACL completes execution. The **aclent** argument is the address of a descriptor pointing to the buffer in which the ACE is written. The first byte of the buffer contains the length of the ACE; the second byte contains a value that identifies the type of ACE, which in turn defines the format of the ACE.

For information about the ACE types and their associated formats, see \$FORMAT_ACL system service documentation.

errpos

| OpenVMS usage: | word_unsigned |
|----------------|-----------------|
| type: | word (unsigned) |
| access: | write only |
| mechanism: | by reference |

Number of characters from **aclstr** processed by \$PARSE_ACL. The **errpos** argument is the address of a word that receives the number of characters actually processed by the service. If the service fails, this count points to the failing point in the string.

| accnam | |
|----------------|---------------------|
| OpenVMS usage: | access_bit_names |
| type: | longword (unsigned) |
| access: | read only |
| mechanism: | by reference |

Names of the bits in the access mask when \$PARSE_ACL is executing. The **accnam** argument is the address of an array of 32 quadword descriptors that define the names of the bits in the access mask. Each element points to the name of a bit. The first element names bit 0, the second element names bit 1, and so on.

You can call LIB\$GET_ACCNAM to retrieve the access name table for the class of object whose ACL is to be formatted. If you omit **accnam**, the following names are used:

| Bit | Name |
|--------|---------|
| Bit 0 | READ |
| Bit 1 | WRITE |
| Bit 2 | EXECUTE |
| Bit 3 | DELETE |
| Bit 4 | CONTROL |
| Bit 5 | BIT_5 |
| Bit 6 | BIT_6 |
| | |
| • | |
| | |
| Bit 31 | BIT_31 |

nullarg

OpenVMS usage:null_argtype:longword (unsigned)access:read onlymechanism:by value

Placeholding argument reserved to Compaq.

Description

The Parse Access Control List Entry service parses the specified text string and converts it to the binary representation for an access control entry (ACE).

Required Access or Privileges

None

Required Quota

None

Related Services

\$ADD_HOLDER, \$ADD_IDENT, \$ASCTOID, \$CHECK_ACCESS, \$CHKPRO, \$CREATE_RDB, \$ERAPAT, \$FIND_HELD, \$FIND_HOLDER, \$FINISH_RDB, \$FORMAT_ACL, \$FORMAT_AUDIT, \$GET_SECURITY, \$GRANTID, \$HASH_ PASSWORD, \$IDTOASC, \$MOD_HOLDER, \$MOD_IDENT, \$MTACCESS, \$REM_HOLDER, \$REM_IDENT, \$REVOKID, \$SET_SECURITY

System Service Descriptions \$PARSE_ACL

| SS\$_NORMAL | The service completed successfully. |
|---------------|---|
| SS\$_ACCVIO | The string or its descriptor cannot be read by the caller; the buffer descriptor cannot be read by the caller; the buffer cannot be written by the caller; or the buffer is too small to hold the ACL entry. |
| SS\$_IVACL | The format of the access control list entry is not valid. |
| SS\$_NOSUCHID | The specified identifier does not exist in the rights database. |

\$PERM_DIS_ALIGN_FAULT_REPORT (Alpha Only) Disable Alignment Fault Reporting

On Alpha systems, disables user process alignment fault reporting.

Format

SYS\$PERM_DIS_ALIGN_FAULT_REPORT

C Prototype

int sys\$perm_dis_align_fault_report (void);

Arguments

None.

Description

The Disable Alignment Fault Reporting service disables user process alignment fault reporting.

See the description of the \$PERM_REPORT_ALIGN_FAULT service for an example of a program that can be used to enable and disable user process alignment fault reporting.

Required Access or Privileges

None

Required Quota

None

Related Services

\$GET_ALIGN_FAULT_DATA, \$GET_SYS_ALIGN_FAULT_DATA, \$INIT_SYS_ ALIGN_FAULT_REPORT, \$PERM_REPORT_ALIGN_FAULT, \$START_ALIGN_ FAULT_REPORT, \$STOP_ALIGN_FAULT_REPORT, \$STOP_SYS_ALIGN_ FAULT_REPORT

Condition Values Returned

SS\$_NORMAL

The service completed successfully.

\$PERM_REPORT_ALIGN_FAULT (Alpha Only) Report Alignment Fault

On Alpha systems, initializes user process alignment fault reporting.

Format

SYS\$PERM_REPORT_ALIGN_FAULT

C Prototype

int sys\$perm_report_align_fault (void);

Arguments

None.

Description

The Report Alignment Fault service allows the user to permanently enable user process alignment fault reporting for all subsequent images.

This service reports alignment faults only in exception mode. For more information about reporting modes, see the \$START_ALIGN_FAULT_REPORT service.

Image alignment fault reporting takes precedence over process alignment fault reporting; that is, if both image and process alignment fault reporting are enabled, faults are reported to the image first.

Required Access or Privileges

None

Required Quota

None

Related Services

\$GET_ALIGN_FAULT_DATA, \$GET_SYS_ALIGN_FAULT_DATA, \$INIT_SYS_ ALIGN_FAULT_REPORT, \$PERM_DIS_ALIGN_FAULT_REPORT, \$START_ ALIGN_FAULT_REPORT, \$STOP_ALIGN_FAULT_REPORT, \$STOP_SYS_ ALIGN_FAULT_REPORT

Condition Values Returned

SS\$_NORMAL

The service completed successfully.

Example

```
/*
                                                                  */
/* SET_ALIGN_REPORT.C
                                                                   */
/*
                                                                   */
/*
                                                                   */
   This program can be used to permanently turn on and off
/*
                                                                  */
   alignment fault reporting for a process. After creating the
                                                                   */
/*
   executable, do:
/*
                                                                  */
                                                                  */
/*
         $ align :== $dir:set align report.exe
                                                                   */
/*
         $ align on
/*
         $ run program
                             ! will generate align faults on screen */
/*
                                                                   */
         $ align off
/*
         $ run program
                            ! will not generate align faults
                                                                  */
/*
                                                                  */
#include <stdio>
#include <ctype>
#include <ssdef>
/*
                                                                  */
                 alignment fault reporting system services
              sys$perm_report_align_fault(),
extern
              sys$perm_dis_align_fault_report();
main(argc, argv)
 int
                    argc;
  char
                    *argv[];
  int
                    status;
  /* check arguments */
 if (argc < 2) {
   printf ("Insufficient arguments\n");
   return (40);
  }
  /* check if the argument is on or off */
  if ((strcmp ("ON", argv[1]) == 0) || (strcmp ("on", argv[1]) == 0))
   /* on, turn alignment fault reporting on for this process */
   status = sys$perm_report_align_fault ();
  else if ((strcmp ("OFF", argv[1]) == 0) || (strcmp ("off", argv[1]) == 0))
    /* off, turn alignment fault reporting off for this process */
    status = sys$perm_dis_align_fault_report ();
  else
   return (SS$_BADPARAM);
  /* return status */
 return (status);
}
```

This example shows a program that can be used to enable and disable alignment fault reporting for a process.

\$PERSONA_ASSUME (VAX Only) Assume Persona

Modifies the context of the current process to match the context of a given persona. The \$PERSONA_ASSUME service allows an OpenVMS process to assume the identity of another user or to discard a persona to return the process to its original state.

Format

SYS\$PERSONA_ASSUME persona ,[flags]

C Prototype

int sys\$persona_assume (unsigned int *persona, unsigned int flags);

Arguments

persona

| OpenVMS usage: | integer |
|----------------|---------------------|
| type: | longword (unsigned) |
| access: | read |
| mechanism: | by reference |

Address of a longword in which the persona handle is expected.

If the value of the context passed is 1, then the current persona is discarded, and the state of the calling process is returned to the state that existed prior to the first call to \$PERSONA_CREATE.

flags

| OpenVMS usage: | mask_longword |
|----------------|---------------------|
| type: | longword (unsigned) |
| access: | read only |
| mechanism: | by value |

Flag mask specifying which Persona services options are to be employed when the persona is assumed. This argument is ignored when a persona is being discarded.

The following table describes each flag:

| Flag | Description |
|------------------------|---|
| IMP\$M_ASSUME_SECURITY | Assume access rights, UIC, authorized privileges, user name, and security audit flag. |
| IMP\$M_ASSUME_ACCOUNT | Assume OpenVMS account. |
| IMP\$M_ASSUME_JOB_WIDE | Assume the new persona, even in a multiprocess job. |

Description

When assuming a persona using the IMP\$M_ASSUME_SECURITY option, any previously enabled image privileges will be disabled. The caller's process will have only the privileges of the impersonated user enabled. These privileges are enabled in the Current, Process, and Authorized privilege masks.

When using IMP\$M_ASSUME_SECURITY, access to the job logical name table might no longer be possible because the table is protected by the UIC of the user on whose behalf the current process was created. Also, a new access to the process' controlling terminal might fail, and the process might be in a different default resource domain for locking.

Any persona is automatically discarded and deleted upon image exit. Hence, it is not possible to permanently change the persona of a process using \$PERSONA_ASSUME.

The arguments are read in caller's mode, so an invalid argument can cause an access violation to be signaled.

Required Access or Privileges

None

Required Quota None

Related Services \$PERSONA_CREATE, \$PERSONA_DELETE

| SS\$_NORMAL | The service completed successfully; the desired access is granted. |
|---------------------------|--|
| IMP\$_NOCHJIB | The Job Information Block cannot be modified. |
| IMP\$_ PERSONANONGRATA | Invalid persona argument. |

\$PERSONA_ASSUME (Alpha Only) Assume Persona

Allows an OpenVMS thread to assume the identity of another persona.

Format

SYS\$PERSONA_ASSUME persona ,[flags], [previous], [acmode]

C Prototype

int sys\$persona_assume (unsigned int *persona, unsigned int flags, unsigned int *previous, unsigned int acmode);

Arguments

| persona | |
|----------------|---------------------|
| OpenVMS usage: | persona |
| type: | longword (unsigned) |
| access: | read only |
| mechanism: | by reference |

Address of a longword in which the persona identification handle is expected.

If the value passed is ISS\$C_ID_NATURAL, then the state of the calling thread is returned to the natural persona.

flags

| OpenVMS usage: | mask_longword |
|----------------|---------------------|
| type: | longword (unsigned) |
| access: | read only |
| mechanism: | by value |

Ignored.

previous

| OpenVMS usage: | persona |
|----------------|---------------------|
| type: | longword (unsigned) |
| access: | write only |
| mechanism: | by reference |

Address of a longword into which the persona identification handle of the currently active persona being replaced is written.

acmode

| OpenVMS usage: | access_mode |
|----------------|---------------------|
| type: | longword (unsigned) |
| access: | read only |
| mechanism: | by value |

Access mode to be considered when assuming a persona. The **acmode** argument is a longword containing the access mode.

The most privileged access mode used is the access mode of the caller. Only equal or more privileged access modes can use this persona.

Description

This service establishes the specified persona as the active security profile and returns the persona identification handle of the persona that was active at the point in which the call to this service was made.

On image exit, the natural persona is assumed and all nonpermanent personae are deleted.

The arguments are validated against the caller's mode, so an invalid argument can cause an access violation to be signaled.

Required Access or Privileges

None

Required Quota

None

Related Services

\$PERSONA_CLONE, \$PERSONA_CREATE, \$PERSONA_CREATE_ EXTENSION, \$PERSONA_DELETE_EXTENSION, \$PERSONA_DELEGATE, \$PERSONA_DELETE, \$PERSONA_EXTENSION_LOOKUP, \$PERSONA_FIND, \$PERSONA_MODIFY, \$PERSONA_QUERY, \$PERSONA_RESERVE

| SS\$_NORMAL | The service completed successfully; the desired access is granted. |
|----------------------|---|
| SS\$_ACCVIO | Access violation. |
| SS\$_INSFARG | Certain required arguments were not specified. |
| SS\$_IVMODE | The caller cannot create a persona that is more privileged than the caller. |
| SS\$_NOPRIV | The operation requires IMPERSONATE privilege. |
| SS\$_PERSONANONGRATA | Invalid persona argument. |

\$PERSONA_CLONE (Alpha Only) Clone Persona

Creates a copy of an existing persona within the context of the current process. The service returns the assigned persona identification for the new persona in the **persona** argument. This persona can be assumed using the \$PERSONA_ASSUME service.

Format

SYS\$PERSONA_CLONE persona ,[input]

C Prototype

int sys\$persona_clone (unsigned int *persona, unsigned int *input);

Arguments

| OpenVMS usage: | persona |
|----------------|---------------------|
| type: | longword (unsigned) |
| access: | write only |
| mechanism: | by reference |

Address of a longword into which the persona identification handle is written.

input

| OpenVMS usage: | persona |
|----------------|---------------------|
| type: | longword (unsigned) |
| access: | write only |
| mechanism: | by reference |

Address of a longword containing the persona identification of the persona to be cloned. If this argument is 0, null, or absent, the currently active persona is cloned.

Description

The Clone Persona service creates a copy of an existing persona within the context of the current process. The service returns the assigned persona identification for the new persona in the **persona** argument. This persona can be assumed using the \$PERSONA_ASSUME service.

On image exit, the natural persona is assumed and all nonpermanent personae are deleted.

Required Access or Privileges None

Required Quota BYTLM

Related Services

\$PERSONA_ASSUME, \$PERSONA_CREATE, \$PERSONA_CREATE_ EXTENSION, \$PERSONA_DELETE_EXTENSION, \$PERSONA_DELEGATE, \$PERSONA_DELETE, \$PERSONA_EXTENSION_LOOKUP, \$PERSONA_FIND, \$PERSONA_MODIFY, \$PERSONA_QUERY, \$PERSONA_RESERVE

System Service Descriptions \$PERSONA_CLONE (Alpha Only)

| SS\$_NORMAL | The service completed successfully. |
|----------------------|---|
| SS\$_ACCVIO | Access violation. |
| SS\$_EXQUOTA | The caller lacks sufficient quota to allocate a new persona. |
| SS\$_INSFMEM | Insufficient memory. |
| SS\$_IVMODE | The caller cannot create a persona that is more privileged than the caller. |
| SS\$_PERSONANONGRATA | The persona ID supplied was invalid. |

\$PERSONA_CREATE (VAX Only) Create Persona

Creates a persona that can be assumed using the \$PERSONA_ASSUME service.

Format

SYS\$PERSONA_CREATE persona ,usrnam ,flags

C Prototype

int sys\$persona_create (unsigned int *persona, void *usrnam, unsigned int flags);

Arguments

persona

| integer |
|---------------------|
| longword (unsigned) |
| write |
| by reference |
| |

Address of a longword into which the persona handle is written.

usrnam

| OpenVMS usage: | char_string |
|----------------|---|
| type: | character coded text string |
| access: | read only |
| mechanism: | by descriptor - fixed-length descriptor |

Name of the user to be impersonated. The **usrnam** argument is the address of a descriptor pointing to a character string containing the user name. The string can contain a maximum of 12 alphanumeric characters.

flags

| OpenVMS usage: | mask_longword |
|----------------|---------------------|
| type: | longword (unsigned) |
| access: | read only |
| mechanism: | by value |

Flag mask specifying which Persona services options are to be employed when the persona is created.

The following table describes each flag:

| Flag | Description |
|------------------------|--|
| IMP\$M_ASSUME_DEFPRIV | Create a persona with only default privileges. |
| IMP\$M_ASSUME_DEFCLASS | Create a persona with default classification. |

Description

On calling the Create Persona service, the required information concerning the OpenVMS user specified by the **usrnam** argument is read from the User Authorization File and Rights database and is stored in system memory. A handle to refer to the created persona is returned in the **persona** argument.

System Service Descriptions \$PERSONA_CREATE (VAX Only)

It is not possible to create a persona for a username which has been disabled.

No changes are made to the caller's process as a result of calling \$PERSONA_CREATE.

Some of the \$PERSONA_CREATE service executes in the caller's access mode (assumed to be user mode). An improper use of the **usernam** argument can cause an access violation to be signaled.

Required Access or Privileges

All calls to \$PERSONA_CREATE require DETACH privilege and access to the system authorization database.

Required Quota None

Related Services \$PERSONA_ASSUME, \$PERSONA_DELETE

Condition Values Returned

| SS\$_NORMAL | The service completed successfully. |
|--------------------|--|
| SS\$_ACCVIO | The persona argument cannot be written by the caller. |
| SS\$_NODETACH | Operation requires DETACH privilege. |
| SS\$_INSFMEM | Insufficient memory. |
| IMP\$_USERDISABLED | User name disabled. |

Any condition value returned by the \$LKWSET, \$GETUAI, or, \$FIND_HELD can also be returned.

\$PERSONA_CREATE (Alpha Only) Create Persona

Creates a persona that can be assumed using the \$PERSONA_ASSUME service.

Format

SYS\$PERSONA_CREATE persona ,[usrnam] ,[flags], [usrpro], [itmlst]

C Prototype

| int sys\$persona_create | (unsigned int *persona, void *usrnam, unsigned int flags, |
|-------------------------|---|
| | unsigned int *usrpro, unsigned int *itmlst); |

Arguments

| persona | |
|----------------|---------------------|
| OpenVMS usage: | persona |
| type: | longword (unsigned) |
| access: | write only |
| mechanism: | by reference |

Address of a longword into which the persona identification handle is written.

usrnam

| OpenVMS usage: | char_string |
|----------------|---------------------------------------|
| type: | character-coded text string |
| access: | read only |
| mechanism: | by descriptor-fixed-length descriptor |

Name of the user to be impersonated. The **usrnam** argument is the address of a descriptor pointing to a character string containing the user name. The string can contain a maximum of 32 alphanumeric characters.

flags

| OpenVMS usage: | mask_longword |
|----------------|---------------------|
| type: | longword (unsigned) |
| access: | read only |
| mechanism: | by value |

The \$ISSDEF macro defines these codes:

- ISS\$V_CREATE_AUTHPRIV This bit is used to create a persona with the privilege fields set to the authorized privileges of the specified user.
- ISS\$V_CREATE_DEFPRIV This bit is used for backward compatibility with the previous implementation of personae. This bit is accepted but not processed, as it describes the default behavior of the service.
- ISS\$V_NOACCESS Tells \$PERSONA_CREATE not to access the SYSUAF file. Only valid in exec or kernel mode.

usrpro

| OpenVMS usage: | char_string |
|----------------|--------------------|
| type: | opaque byte stream |
| access: | read only |
| mechanism: | by descriptor |

Buffer containing an encoded security profile. The **usrpro** argument is the address of a descriptor pointing to a buffer that contains encoded security profile data. This profile can be created by calling the SYS\$CREATE_USER_PROFILE system service.

itmlst

| OpenVMS usage: | item_list_3 |
|----------------|--------------|
| type: | longword |
| access: | read only |
| mechanism: | by reference |

Attributes describing modifications to the security profile. The **itmlst** argument is the address of an item_list defining changes to be made to the specified user profile.

This section lists the ISS\$ item codes and definitions.

Item Codes

ISS\$_WORKPRIV

\$PERSONA_CREATE sets the working privileges for the new persona as a quadword value.

ISS\$_MODE

\$PERSONA_CREATE sets the access mode of the new persona as a longword value. The mode cannot be more privileged than that of the caller.

ISS\$_FLAGS

\$PERSONA_CREATE sets the flags field of the new persona as a longword bit mask. The following bits are currently defined for this field:

- ISS\$V_PERMANENT Mark this persona as permanent. It will survive image activations/deactivations.
- ISS\$V_SECAUDIT Always audit this persona's operations.
- ISS\$V_DEBIT Debit and credit the process BYTLM/BYTCNT for this persona. (This flag is always set for user mode persona.)

ISS\$_RIGHTS_INDEX

The index indicates into which rights chain the rights are placed. Values for the index are: ISS\$M_ENABLED_PERSONA, ISS\$M_ENABLED_SYSTEM, ISS\$M_ENABLED_INSTALLED, ISS\$M_ENABLED_SUBSYSTEM, and ISS\$M_ ENABLED_TEMPORARY. All subsequent rights item packets use the index until a new ISS\$_RIGHTS_INDEX item changes the index. If a rights index is not specified, the rights item packets will use the PERSONA chain as the default. Rights item packets include: ISS\$_AUTHRIGHTS, ISS\$_RIGHTS, ISS\$_ADD_ AUTHRIGHTS, and ISS\$_ADD_RIGHTS.

ISS\$_AUTHRIGHTS (Reserved for use by Compaq.)

\$PERSONA_CREATE sets the user authorized rights of the new persona as a list of quadword values. Any existing authorized rights will be overwritten. By default, the rights will be placed in the PERSONA rights chain. See ISS\$_ RIGHTS_INDEX for more information on specifying different indexes.

ISS\$_RIGHTS

\$PERSONA_CREATE sets the user rights of the new persona as a list of quadword (paired longword) values. Any existing authorized rights will be overwritten. By default, the rights will be placed in the PERSONA rights chain. See ISS\$_RIGHTS_INDEX for more information on specifying different indexes. The format of the list is the same as ISS\$_AUTHRIGHTS.

The format of the list is as follows:

| ld value | |
|----------|---|
| ld flags | |
| ld value | |
| ld flags | |
| ld value | |
| ld flags | |
| ÷ | 1 |
| ld value | |
| ld flags | |
| | Id flags Id value Id flags Id value Id flags Id flags Id value Id flags Id value Id flags |

VM-0468A-AI

ISS\$_USERNAME

\$PERSONA_CREATE sets the user name of the new persona as a 32-byte character string.

ISS\$_ACCOUNT

\$PERSONA_CREATE sets the account of the new persona as a 32-byte character string.

ISS\$_NOAUDIT

\$PERSONA_CREATE sets the No Audit field of the new persona as a longword value.

ISS\$_UIC

\$PERSONA_CREATE sets the UIC of the new persona as a longword value.

ISS\$_AUTHPRIV

\$PERSONA_CREATE sets the authorized privileges for the new persona as a quadword value.

ISS\$_PERMPRIV

\$PERSONA_CREATE sets the permanent privileges for the new persona as a quadword value.

ISS\$_IMAGE_WORKPRIV

\$PERSONA_CREATE sets the image working privileges for the new persona as a quadword value.

ISS\$_ENABLED

\$PERSONA_CREATE sets the Rights Enable field of the new persona as a longword bit mask. These bits correspond to the indices of the different rights chains. By setting the bit in the ENABLED field, the corresponding rightslist chain will be enabled, and its rights will be included in all rights checks. Valid bits are: ISS\$V_ENABLED_PERSONA, ISS\$V_ENABLED_SUBSYSTEM, ISS\$V_ENABLED_IMAGE, ISS\$V_ENABLED_SYSTEM, and ISS\$V_ENABLED_ TEMPORARY.

ISS\$_ADD_AUTHRIGHTS

\$PERSONA_CREATE adds the rights to the current list of authorized rights. \$PERSONA_CREATE expects the same format as that outlined in ISS\$_ AUTHRIGHTS. By default, the rights will be placed in the PERSONA rights chain. See ISS\$_RIGHTS_INDEX for more information on specifying different indexes.

ISS\$_ADD_RIGHTS

\$PERSONA_CREATE adds the rights to the current list of rights. \$PERSONA_ CREATE expects the same format as that outlined in ISS\$_AUTHRIGHTS. By default, the rights will be placed in the PERSONA rights chain. See ISS\$_ RIGHTS_INDEX for more information on specifying different indexes.

Description

When you call this service, you can specify either the **usrnam** or **usrpro** argument, but not both. The required information specifying the OpenVMS user is read from either the User Authorization File (UAF) and rights database or the **usrpro** buffer and is stored in system memory. Any modifications specified in the **itmlst** are then applied to complete the new persona. A persona identification handle that refers to the created persona is returned in the persona argument. This service creates a default VMS extension for the persona.

It is possible to call \$PERSONA_CREATE in any mode. To call \$PERSONA_ CREATE in kernel mode, the calling sequence is different. Only the **usrpro** argument is valid (**usrnam** cannot be used because kernel mode access to the SYSUAF file is not allowed), and it is necessary to set the PSB\$M_NOACESS value in the **flags**.

No changes are made to the caller's thread as a result of calling \$PERSONA_CREATE.

The arguments are validated against the caller's mode, so an invalid argument can cause an access violation to be signaled.

Required Access or Privileges

All calls to \$PERSONA_CREATE require IMPERSONATE privilege and read access to the system authorization database.

Required Quota

BYTLM

Related Services

\$PERSONA_ASSUME, \$PERSONA_CLONE, \$PERSONA_CREATE_ EXTENSION, \$PERSONA_DELETE_EXTENSION, \$PERSONA_DELEGATE, \$PERSONA_DELETE, \$PERSONA_EXTENSION_LOOKUP, \$PERSONA_FIND, \$PERSONA_MODIFY, \$PERSONA_QUERY, \$PERSONA_RESERVE

System Service Descriptions \$PERSONA_CREATE (Alpha Only)

Condition Values Returned

| SS\$_NORMAL | The service completed successfully. |
|---|--|
| SS\$_ACCVIO | The persona argument cannot be written by the caller. |
| SS\$_NOPRIV | The operation requires IMPERSONATE privilege. |
| SS\$_INSFMEM | Insufficient memory. |
| SS\$_USERDISABLED | User name disabled. |
| SS\$_IVMODE | The caller cannot create a persona that is more privileged than the caller. |
| SS\$_INSFARG | Certain required arguments were not specified. |
| SS\$_BADPARAM | The value of at least one of the arguments is incorrect. |
| SS\$_BADCHECKSUM | The buffer specified by usrpro is not valid. |
| SS\$_BADBUFLEN | The buffer length for data within the usrpro or itmlst was invalid. |
| SS\$_BADITMCOD | At least one argument in the item code is invalid. |
| SS\$_INVARG | An incorrect combination of arguments was specified. |
| SS\$_INVSECDOMAIN | The buffer specified by usrpro contains data that originated outside the local security domain. |
| Any condition value neturned by the SLKWSET SCETIAL on SEIND HELD | |

Any condition value returned by the \$LKWSET, \$GETUAI, or \$FIND_HELD service can also be returned.

\$PERSONA_CREATE_EXTENSION (Alpha Only) Create Persona Extension

Creates an extension on the current persona. A persona extension is a mechanism to attach support for additional security credentials.

Format

SYS\$PERSONA_CREATE_EXTENSION persona ,extensionID ,buffer ,length ,flags

C Prototype

int sys\$persona_create_extension (unsigned int *persona, unsigned int *extensionID, void *buffer, unsigned int *length, unsigned int *flags);

Arguments

persona

| OpenVMS usage: | persona |
|----------------|---------------------|
| type: | longword (unsigned) |
| access: | read only |
| mechanism: | by reference |

Address of a longword containing the persona identification to which \$PERSONA_ CREATE_EXTENSION attaches a new persona extension.

Two special values for **persona** are also permitted: 0, which means the current persona, and -1, which means the process' natural persona is used.

extensionID

OpenVMS usage:extension_IDtype:longword (unsigned)access:read onlymechanism:by reference

Address of a longword containing the extension identification (EID) for which the registered CREATE routine will be called to create a new persona extension block.

buffer

| OpenVMS usage: | address |
|----------------|---------------------|
| type: | longword (unsigned) |
| access: | read only |
| mechanism: | by reference |

Address of a buffer containing data to be used in creating the persona extension data structure. The interpretation of the data within this buffer is the responsibility of the extension create routine. For example, this data could be a Type-Length-Value (TLV) structure containing fields in the extension data structure. Specifying this buffer is optional; a caller who does not want to supply a buffer should specify an address of zero (0).

System Service Descriptions \$PERSONA_CREATE_EXTENSION (Alpha Only)

| length | |
|----------------|---------------------|
| OpenVMS usage: | size |
| type: | longword (unsigned) |
| access: | read only |
| mechanism: | by reference |

Address of a longword containing the size, in bytes, of the **buffer** argument. Specifying **length** is optional; a caller who does not want to supply a length should specify an address of zero (0). Specifying a buffer without a length is the same as not specifying a buffer.

flags

| OpenVMS usage: | flags |
|----------------|---------------------|
| type: | longword (unsigned) |
| access: | read only |
| mechanism: | by reference |

Flag mask specifying the options to be employed when the persona extension is created. Specifying flags is optional; a caller who does not want to supply flags should specify an address of zero (0).

| Flag | Description |
|----------------------------------|--|
| PXB\$V_ PRIMARY_ EXTENSION | This extension is recorded as the persona's primary extension. If a persona already has a primary extension, the error SS\$_ UNSUPPORTED is returned and the extension is not created. The primary extension is returned when the persona is queried for its "Primary Extension." There is no other meaning for this value. |

Description

This service creates an extension by calling the registered Extension Create routine for the specified extension and by attaching it to the persona represented by the persona argument.

When a return fails, no persona extension is created.

A VMS extension is already associated with every persona. An attempt to create a VMS extension using this service returns SS\$_DUPLNAM.

Required Access or Privileges

This service requires that the caller have the IMPERSONATE privilege enabled or be in exec or kernel mode.

Required Quota BYTLM

Related Services

\$PERSONA_ASSUME, \$PERSONA_CLONE, \$PERSONA_CREATE, \$PERSONA_DELETE_EXTENSION, \$PERSONA_DELEGATE, \$PERSONA_ DELETE, \$PERSONA_EXTENSION_LOOKUP, \$PERSONA_FIND, \$PERSONA_ MODIFY, \$PERSONA_QUERY, \$PERSONA_RESERVE

System Service Descriptions \$PERSONA_CREATE_EXTENSION (Alpha Only)

| SS\$_NORMAL | The service completed successfully. |
|----------------------|---|
| SS\$_ACCVIO | A buffer or return address specified in the item list cannot be read. |
| SS\$_BADITMCOD | The item list contains an invalid identifier code. |
| SS\$_BADPARAM | An invalid parameter was specified. |
| SS\$_DUPLNAM | The persona already has an extension of this type. |
| SS\$_EXQUOTA | The caller lacks sufficient quota to allocate a new persona. |
| SS\$_NOIMPERSONATE | The caller does not have the privilege to extend its original identity/persona. |
| SS\$_NOSUCHEXT | The extension requested does not exist on the system. |
| SS\$_PERSONANONGRATA | The persona ID supplied was invalid. |
| SS\$_UNSUPPORTED | An unsupported request was made; check the PRIMARY_EXTENSION flags bit. |

\$PERSONA_DELEGATE (Alpha Only) Delegate Persona to a Server Process

Delegates or assigns the currently active persona to another process.

Format

SYS\$PERSONA_DELEGATE serverPID ,persona ,input

C Prototype

int sys\$persona_delegate (unsigned int *serverPID, unsigned int *persona, unsigned int *input);

Arguments

serverPID

| OpenVMS usage: | process_ID |
|----------------|---------------------|
| type: | longword (unsigned) |
| access: | read only |
| mechanism: | by reference |

Address of a longword containing the extended process identification (PID) of the server process to which \$PERSONA_DELEGATE grants the current persona.

persona

| OpenVMS usage: | persona |
|----------------|---------------------|
| type: | longword (unsigned) |
| access: | read only |
| mechanism: | by reference |

Address of a longword containing the persona identification that this service reserved in the server's process for this client's persona.

input

| OpenVMS usage: | persona |
|----------------|---------------------|
| type: | longword (unsigned) |
| access: | read only |
| mechanism: | by reference |

Address of a longword containing the persona identification that describes which persona is delegated to the server. If the **input** argument is zero (0) or null, or if the input value is zero (0), the current persona is delegated. If the input value is -1, then the natural persona of the process is delegated.

Description

This service delegates or assigns either the specified persona or the currently active persona to another process. The server process must have reserved a persona slot for the current process to use by calling \$PERSONA_RESERVE before calling this service.

The delegation of persona is only supported for processes residing on the same node in the cluster. When a return fails, the persona is not delegated. Required Access or Privileges None

Required Quota BYTLM

Related Services

\$PERSONA_ASSUME, \$PERSONA_CLONE, \$PERSONA_CREATE, \$PERSONA_CREATE_EXTENSION, \$PERSONA_DELETE_EXTENSION, \$PERSONA_DELETE, \$PERSONA_EXTENSION_LOOKUP, \$PERSONA_FIND, \$PERSONA_MODIFY, \$PERSONA_QUERY, \$PERSONA_RESERVE

| SS\$_NORMAL | The service completed successfully. |
|----------------------|---|
| SS\$_ACCVIO | The arguments cannot be read by the service. |
| SS\$_BADPARAM | An invalid parameter was specified. |
| SS\$_EXQUOTA | The caller lacks sufficient quota to allocate a new |
| | persona. |
| SS\$_NONEXPR | The process specified does not exist. |
| SS\$_PERSONANONGRATA | The persona ID supplied was invalid. |

\$PERSONA_DELETE Delete Persona

Deletes a persona created using the \$PERSONA_CREATE, the \$PERSONA_ CLONE, or the \$PERSONA_RESERVE service.

Format

SYS\$PERSONA_DELETE persona

C Prototype

int sys\$persona_delete (unsigned int *persona);

Arguments

| persona | |
|----------------|---------------------|
| OpenVMS usage: | persona |
| type: | longword (unsigned) |
| access: | read only |
| mechanism: | by reference |

Address of a longword in which the persona identification handle is expected.

Description

The PERSONA_DELETE service frees the resources used by the persona. No changes to the caller's process are made as a result of calling \$PERSONA_DELETE.

The **persona** argument is validated against the caller's mode, so an invalid argument can cause an access violation to be signaled.

Required Access or Privileges None

Required Quota BYTLM

Related Services

\$PERSONA_ASSUME, \$PERSONA_CLONE, \$PERSONA_CREATE, \$PERSONA_CREATE_EXTENSION, \$PERSONA_DELETE_EXTENSION, \$PERSONA_DELEGATE, \$PERSONA_EXTENSION_LOOKUP, \$PERSONA_ FIND, \$PERSONA_MODIFY, \$PERSONA_QUERY, \$PERSONA_RESERVE

| The service completed successfully. |
|---|
| Access violation. |
| Persona is in use; delete pending on release. |
| Permanent personae cannot be deleted. |
| |

\$PERSONA_DELETE_EXTENSION (Alpha Only) Delete Persona Extension

Deletes an extension attached to a persona.

Format

SYS\$PERSONA_DELETE_EXTENSION persona ,extensionID

C Prototype

int sys\$persona_delete_extension (unsigned int *persona, unsigned int *extensionID);

Arguments

| persona | |
|----------------|---------------------|
| OpenVMS usage: | persona |
| type: | longword (unsigned) |
| access: | read only |
| mechanism: | by reference |

Address of a longword containing the persona identification for which \$PERSONA_DELETE_EXTENSION calls the registered Extension Delete function.

extensionID

| OpenVMS usage: | extension_ID |
|----------------|---------------------|
| type: | longword (unsigned) |
| access: | read only |
| mechanism: | by reference |

Address of a longword containing the extension identification (EID) for which the registered DELETE routine is called in order to delete a persona extension block from the specified persona.

Description

This service deletes an extension data structure by calling the registered Extension Delete routine for the specified extension.

When a return fails, the persona extension is not deleted.

The VMS extension associated with each persona cannot be deleted. An attempt to delete that extension returns SS\$_UNSUPPORTED.

Required Access or Privileges

This service requires that the caller have the IMPERSONATE privilege enabled or be in exec or kernel mode.

Required Quota

BYTLM

Related Services

\$PERSONA_ASSUME, \$PERSONA_CLONE, \$PERSONA_CREATE, \$PERSONA_CREATE_EXTENSION, \$PERSONA_DELEGATE, \$PERSONA_ DELETE, \$PERSONA_EXTENSION_LOOKUP, \$PERSONA_FIND, \$PERSONA_ MODIFY, \$PERSONA_QUERY, \$PERSONA_RESERVE

| service completed successfully. |
|---|
| nvalid parameter was specified. |
| caller does not have the privilege to delete as of the thread's original identity/persona. |
| extension specified does not exist in the ona. |
| persona ID supplied was invalid. specified extension cannot be deleted. |
| |

\$PERSONA_EXTENSION_LOOKUP (Alpha Only) Translates an Extension Name

Translates a text name of an extension (for example, VMS or NT) into an extension identification (EID) that can be used in other persona-related system services.

Format

SYS\$PERSONA_EXTENSION_LOOKUP extensionName ,extensionID

C Prototype

int sys\$persona_extension_lookup (void *extensionName, unsigned int *extensionID);

Arguments

extensionName

| OpenVMS usage: | extension_name |
|----------------|---------------------------------------|
| type: | character-coded text string |
| access: | read only |
| mechanism: | by descriptor-fixed-length descriptor |

Address of a character string descriptor pointing to the name of the extension being looked up.

extensionID

OpenVMS usage:extension_IDtype:longword (unsigned)access:write onlymechanism:by reference

Address of a longword into which the value of the extension identification (EID) returned by the service is written.

Description

This service translates a text name of an extension into an extension identification (EID) that can be used in other persona-related system services.

There are currently two extension names: VMS and NT.

Required Access or Privileges

None

Required Quota

None

Related Services

\$PERSONA_ASSUME, \$PERSONA_CLONE, \$PERSONA_CREATE, \$PERSONA_CREATE_EXTENSION, \$PERSONA_DELETE_EXTENSION, \$PERSONA_DELEGATE, \$PERSONA_DELETE, \$PERSONA_FIND, \$PERSONA_MODIFY, \$PERSONA_QUERY, \$PERSONA_RESERVE

System Service Descriptions \$PERSONA_EXTENSION_LOOKUP (Alpha Only)

| SS\$_NORMAL | The service completed successfully. |
|-----------------|---|
| SS\$_ACCVIO | The string descriptor supplied in the extensionName argument cannot be read by the service. |
| SS\$_BADPARAM | An invalid argument was specified. |
| SS\$_NOSUCHTEXT | The supplied extensionName does not exist on this system. |

\$PERSONA_FIND (Alpha Only) Find Persona with Characteristics

Enables the caller to find the personae within a process that have certain attributes or settings.

Format

SYS\$PERSONA_FIND persona ,itmlst ,contxt

C Prototype

int sys\$persona_find (unsigned int *persona, void *itmlst, unsigned int *contxt);

Arguments

| persona | |
|----------------|---------------------|
| OpenVMS usage: | persona |
| type: | longword (unsigned) |
| access: | write only |
| mechanism: | by reference |

Address of a longword into which the persona identification that matches all of the items present in the item list is written.

itmlst

| OpenVMS usage: | item_list_3 |
|----------------|---------------------|
| type: | longword (unsigned) |
| access: | read only |
| mechanism: | by reference |

Attributes specifying which information about the persona is to be compared. The **itmlst** argument is the address of a list of item descriptors, each describing an item of information or an item list processing directive. The list of item descriptors is terminated by a longword value of 0.

The following diagram shows the format of a single item descriptor:

| 31 | 15 0 |
|-----------------------|---------------|
| Item code | Buffer length |
| Buffer address | |
| Return length address | |

ZK-5186A-GE

The following table lists the item descriptor fields and their definitions:

System Service Descriptions \$PERSONA_FIND (Alpha Only)

| Field | Description |
|--------------------------|---|
| Buffer length | A word containing a user-supplied integer specifying the length (in bytes) of the buffer in which \$PERSONA_FIND is to locate the information. The length of the buffer depends on the item code specified in the item code field of the item descriptor. If the value of buffer length is too small, \$PERSONA_FIND fails the comparison. |
| Item code | A word containing a user-supplied symbolic code specifying the item of information \$PERSONA_FIND is to test, or specifying a directive for processing subsequent items. The \$ISSDEF macro defines these codes. Each item code is described in the Description section. |
| Buffer address | A longword containing the user-supplied address of the buffer in which \$PERSONA_FIND locates the information used for the comparison. |
| Return length address | An unused longword containing the user-supplied address of a word into which the system service writes the length in bytes of the information it returned. This longword is unused for PERSONA FIND. |

contxt

| OpenVMS usage: | context |
|----------------|---------------------|
| type: | longword (unsigned) |
| access: | modify |
| mechanism: | by reference |

Context value used when repeatedly calling \$PERSONA_FIND. The **contxt** argument is the address of a longword used while \$PERSONA_FIND searches for all personae that match the criteria. The context value must be initialized to zero, and the resulting context of each call to \$PERSONA_FIND must be presented to each subsequent call. After **contxt** is passed to \$PERSONA_FIND, you must not modify its value.

Description

This service enables the caller to find the personae within a process that have certain attributes or settings.

A persona identification is returned only if all the items specified in the item list match those in the persona and its extensions.

The item list cannot be changed between context-saved calls. Results are unpredictable if the item list is changed between calls.

Repeated calls to \$PERSONA_FIND return subsequent matching personae. When the service returns SS\$_NOMOREPROC, there are no more personae to examine.

OpenVMS Persona Item Codes

The following table contains the item codes specific to the OpenVMS persona extension data:

| Item Code | Use† | Size (bytes) | Description |
|----------------------|--------------|-----------------|--|
| ISS\$_USERNAME | Q,M,F | 32 | OpenVMS user name as text string |
| ISS\$_ACCOUNT | Q,M,F | 32 | OpenVMS account name as text string |
| ISS\$_DOMAIN | Q,F | 32 | OpenVMS SCSNODE as text string as obtained from \$GETJPI's nodename |
| ISS\$_PRINCIPAL | Q,F | 64 | OpenVMS user name as text string |
| ISS\$_EXTENSION | Q,F | 32 | The text string VMS |
| ISS\$_WORKPRIV | Q,M | 8 | Working privilege mask |
| ISS\$_WORKCLASS | Q,M | Varying | Working classification |
| ISS\$_RIGHTS | Q | Varying | Enabled list of rights identifiers |
| ISS\$_NOAUDIT | Q,M | 4 | No audit counter—0 means audits disabled |
| ISS\$_UIC | Q,M,F | 4 | Current UIC |
| ISS\$_AUTHPRIV | Q,M | 8 | Authorized privilege mask |
| ISS\$_PERMPRIV | Q,M | 8 | Permanent privilege mask |
| ISS\$_IMAGE_WORKPRIV | Q,M | 8 | Image working privilege mask |
| ISS\$_ENABLED | Q | 4 | Mask of enabled rights chains |
| ISS\$_AUTHRIGHTS | Q | Varying | Authorized list of rights identifiers |
| ISS\$_MINCLASS | \mathbf{Q} | Varying | Minimum classification |
| ISS\$_MAXCLASS | \mathbf{Q} | Varying | Maximum classification |

†Use descriptions are: Query, Modify, and Find.

Required Access or Privileges

The caller may require extension-specific privileges to search on some data items. The Persona Item Codes section lists the privileges that are needed.

Required Quota

None

Related Services

\$PERSONA_ASSUME, \$PERSONA_CLONE, \$PERSONA_CREATE, \$PERSONA_CREATE_EXTENSION, \$PERSONA_DELETE_EXTENSION, \$PERSONA_DELEGATE, \$PERSONA_DELETE, \$PERSONA_EXTENSION_ LOOKUP, \$PERSONA_MODIFY, \$PERSONA_QUERY, \$PERSONA_RESERVE

System Service Descriptions \$PERSONA_FIND (Alpha Only)

Condition Values Returned

| SS\$_NORMAL | The service completed successfully. |
|--------------------|--|
| SS\$_ACCVIO | The item list cannot be read by the caller. |
| SS\$_BADPARAM | An invalid parameter was specified. |
| SS\$_BADITMCOD | The item list contains an invalid item code. |
| SS\$_IVCONTEXT | The context value is invalid. |
| SS\$_NOIMPERSONATE | The caller does not have the privilege to obtain information about the specified personae. |
| SS\$_NOMOREPROC | There are no more personae to check. |
| SS\$_NOSUCHEXT | The extension requested does not exist on the system. |

\$PERSONA_MODIFY (Alpha Only) Modify Persona Data

Sets attribute values for a persona.

Format

SYS\$PERSONA_MODIFY persona ,itmlst

C Prototype

int sys\$persona_modify (unsigned int *persona, void *itmlst);

Arguments

| persona | |
|----------------|---------------------|
| OpenVMS usage: | persona |
| type: | longword (unsigned) |
| access: | read only |
| mechanism: | by reference |

Address of a longword containing the persona identification for which this service is to set information.

itmlst

| OpenVMS usage: | item_list_3 |
|----------------|---------------------|
| type: | longword (unsigned) |
| access: | read only |
| mechanism: | by reference |

Attributes specifying which information in the persona is to be modified. The **itmlst** argument is the address of a list of item descriptors, each describing an item of information or an item list processing directive. The list of item descriptors is terminated by a longword value of 0.

The following diagram shows the format of a single item descriptor:

| 31 | 15 0 |
|-----------------------|---------------|
| Item code | Buffer length |
| Buffer address | |
| Return length address | |

ZK-5186A-GE

The following table lists the item descriptor fields and their definitions:

| Field | Description |
|---------------|--|
| Buffer length | A word containing a user-supplied integer specifying the length (in bytes) of the buffer from which \$PERSONA_ MODIFY is to get information. |

System Service Descriptions \$PERSONA_MODIFY (Alpha Only)

| Field | Description |
|--------------------------|--|
| Item code | A word containing a user-supplied symbolic code specifying the item of information \$PERSONA_MODIFY is to change, or specifying a directive for processing subsequent items. The \$ISSDEF macro defines these codes. Each item code is described in the Description section. |
| Buffer address | A longword containing the user-supplied address of the buffer from which \$PERSONA_MODIFY is to get the information. |
| Return length address | This field is ignored on a call to PERSONA_MODIFY. |

Description

The Modify Persona Data service sets attribute values for a persona.

OpenVMS Persona Item Codes

The following table contains the item codes specific to the OpenVMS persona extension data:

| Item Code | Use† | Size (bytes) | Description |
|----------------------|-------|-----------------|--|
| ISS\$_USERNAME | Q,M,F | 32 | OpenVMS user name as text string |
| ISS\$_ACCOUNT | Q,M,F | 32 | OpenVMS account name as text string |
| ISS\$_DOMAIN | Q,F | 32 | OpenVMS SCSNODE as text string as obtained from \$GETJPI's nodename |
| ISS\$_PRINCIPAL | Q,F | 64 | OpenVMS user name as text string |
| ISS\$_EXTENSION | Q,F | 32 | The text string VMS |
| ISS\$_WORKPRIV | Q,M | 8 | Working privilege mask |
| ISS\$_WORKCLASS | Q,M | Varying | Working classification |
| ISS\$_RIGHTS | Q | Varying | Enabled list of rights identifiers |
| ISS\$_NOAUDIT | Q,M | 4 | No audit counter—0 means audits disabled |
| ISS\$_UIC | Q,M,F | 4 | Current UIC |
| ISS\$_AUTHPRIV | Q,M | 8 | Authorized privilege mask |
| ISS\$_PERMPRIV | Q,M | 8 | Permanent privilege mask |
| ISS\$_IMAGE_WORKPRIV | Q,M | 8 | Image working privilege mask |
| ISS\$_ENABLED | Q | 4 | Mask of enabled rights chains |

[†]Use descriptions are: Query, Modify, and Find.

System Service Descriptions \$PERSONA_MODIFY (Alpha Only)

| Item Code | Use† | Size (bytes) | Description |
|------------------|--------------|-----------------|---------------------------------------|
| ISS\$_AUTHRIGHTS | Q | Varying | Authorized list of rights identifiers |
| ISS\$_MINCLASS | \mathbf{Q} | Varying | Minimum classification |
| ISS\$_MAXCLASS | Q | Varying | Maximum classification |

†Use descriptions are: Query, Modify, and Find.

Required Access or Privileges

This service requires that the caller have the IMPERSONATE privilege enabled or be in exec or kernel mode.

Required Quota

None

Related Services

\$PERSONA_ASSUME, \$PERSONA_CLONE, \$PERSONA_CREATE, \$PERSONA_CREATE_EXTENSION, \$PERSONA_DELETE_EXTENSION, \$PERSONA_DELEGATE, \$PERSONA_DELETE, \$PERSONA_EXTENSION_ LOOKUP, \$PERSONA_FIND, \$PERSONA_QUERY, \$PERSONA_RESERVE

Condition Values Returned

| SS\$_NORMAL | The service completed successfully. |
|----------------------|--|
| SS\$_ACCVIO | The item list cannot be read by the caller, or the buffer cannot be read by the caller. |
| SS\$_BADPARAM | An invalid parameter was specified. |
| SS\$_BADITMCOD | The item list contains an invalid item code. |
| SS\$_NOIMPERSONATE | The caller does not have the privilege to obtain information about the specified personae. |
| SS\$_NOSUCHEXT | The extension requested does not exist on the system. |
| SS\$_PERSONANONGRATA | The persona ID supplied was invalid. This service may also return status codes associated with the various extension routines. |

\$PERSONA_QUERY (Alpha Only) Query for Persona Data

Retrieves attribute values from a persona (and accompanying extensions).

Format

SYS\$PERSONA_QUERY persona ,itmlst

C Prototype

int sys\$persona_query (unsigned int *persona, void *itmlst);

Arguments

persona

| OpenVMS usage: | persona |
|----------------|---------------------|
| type: | longword (unsigned) |
| access: | read only |
| mechanism: | by reference |

Address of a longword into which the persona identification handle is written.

Two special values for **persona** are also permitted: 0, which means use the current persona, and -1, which means use the process' natural persona.

itmlst

| OpenVMS usage: | item_list_3 |
|----------------|---------------------|
| type: | longword (unsigned) |
| access: | read only |
| mechanism: | by reference |

Attributes describing which information about the persona is to be returned. The **itmlst** argument is the address of a list of item descriptors, each of which describes an item of information or an item list processing directive. The list of item descriptors is terminated by a longword value of 0.

The following diagram shows the format of a single item descriptor:

| 31 | 15 0 | | |
|-----------------------|---------------|--|--|
| Item code | Buffer length | | |
| Buffer address | | | |
| Return length address | | | |

ZK-5186A-GE

The following table lists the item field descriptors and their definitions:

| Field | Description |
|--------------------------|--|
| Buffer length | A word containing a user-supplied integer specifying the length (in bytes) of the buffer into which \$PERSONA_ QUERY writes the information. The length of the buffer depends on the item code specified in the item code field of the item descriptor. If the value of buffer length is too small, \$PERSONA_QUERY truncates the data. |
| | If the buffer length is specified as 0, the service does not return any data in the buffer; instead, the service returns the size of buffer required to contain the data in the Return Length address. This allows run-time determination of the size of buffer needed to hold the requested information. |
| Item code | A word containing a user-supplied symbolic code specifying the item of information \$PERSONA_QUERY is to return, or specifying a directive for processing subsequent items. The \$ISSDEF macro defines these codes. Each item code is described in the Description section. |
| Buffer address | A longword containing the user-supplied address of the buffer into which \$PERSONA_QUERY writes the information. |
| Return length address | A longword containing the user-supplied address of a word into which the service writes the length in bytes of the information it returned. If the buffer length field is zero (0), then you must specify a return length address. |

Description

The Query for Persona Data service returns the requested items in the buffers supplied.

OpenVMS Persona Item Codes

The following table contains the item codes specific to the OpenVMS persona extension data:

| Item Code | Use† | Size (bytes) | Description |
|-----------------|-------|-----------------|---|
| ISS\$_USERNAME | Q,M,F | 32 | OpenVMS user name as text string |
| ISS\$_ACCOUNT | Q,M,F | 32 | OpenVMS account name as text string |
| ISS\$_DOMAIN | Q,F | 32 | OpenVMS SCSNODE as text string as obtained from \$GETJPI's nodename |
| ISS\$_PRINCIPAL | Q,F | 64 | OpenVMS user name as text string |
| ISS\$_EXTENSION | Q,F | 32 | The text string VMS |
| ISS\$_WORKPRIV | Q,M | 8 | Working privilege mask |
| ISS\$_WORKCLASS | Q,M | Varying | Working classification |

†Use descriptions are: Query, Modify, and Find.

System Service Descriptions \$PERSONA_QUERY (Alpha Only)

| Item Code | Use† | Size (bytes) | Description |
|----------------------|-------|-----------------|--|
| ISS\$_RIGHTS | Q | Varying | Enabled list of rights identifiers |
| ISS\$_NOAUDIT | Q,M | 4 | No audit counter—0 means audits disabled |
| ISS\$_UIC | Q,M,F | 4 | Current UIC |
| ISS\$_AUTHPRIV | Q,M | 8 | Authorized privilege mask |
| ISS\$_PERMPRIV | Q,M | 8 | Permanent privilege mask |
| ISS\$_IMAGE_WORKPRIV | Q,M | 8 | Image working privilege mask |
| ISS\$_ENABLED | Q | 4 | Mask of enabled rights chains |
| ISS\$_AUTHRIGHTS | Q | Varying | Authorized list of rights identifiers |
| ISS\$_MINCLASS | Q | Varying | Minimum classification |
| ISS\$_MAXCLASS | Q | Varying | Maximum classification |

 $\dagger Use$ descriptions are: Query, Modify, and Find.

Common Item Codes

The following table contains the item codes specific to the common persona extension data:

| Item Code | Use† | Size (bytes) | Description |
|---------------------------|------|-----------------|--------------------------------------|
| ISS\$_COMMON_ USERNAME | Q | varying | User name as text string |
| ISS\$_COMMON_ACCOUNT | Q | varying | Account name as text string |
| ISS\$_COMMON_FLAGS | Q | 4 | Flags as a longword |
| ISS\$_DOMAIN | Q | varying | Domain name as text string |
| ISS\$_COMMON_PRINCIPAL | Q | varying | Principal name as text string |
| ISS\$_EXTENSION | Q | 32 | Extension name as text string |
| ISS\$_DOI | Q | 8 | Domain Of Interpretation quadword |

[†]Use descriptions are: Query, Modify, and Find.

General Persona Item Codes

The following table contains the item codes specific to the general persona extension data:

| Item Code | Use† | Size (bytes) | Description |
|-----------------------------|------|-----------------|--|
| ISS\$_SWITCH_EXTENSION | Q,M | 4 | Extension ID to be used for subsequent item code processing |
| ISS\$_FLAGS | Q,M | 4 | Various flags (ISS\$_FLAG_ PERMANENT) |
| ISS\$_MODE | Q | 4 | Persona creation mode (user, supervisor, exec, or kernel) |
| ISS\$_UID | Q | 16 | UID assigned when persona created |
| ISS\$_PERSONA_ID | Q | 4 | Persona ID of this PSB |
| ISS\$_PRIMARY_ EXTENSION | Q,M | 4 | Extension id of primary authenticator |
| ISS\$_EXTENSION_COUNT | Q | 4 | Count of extensions attached to persona |
| ISS\$_EXTENSION_ARRAY | Q | varying | Array of longwords containing extension ids of all extensions attached to persona |

 $\dagger Use$ descriptions are: Query, Modify, and Find.

NT Persona Item Codes

The following table contains the item codes specific to the NT persona extension data:

| Item Code | Use† | Size (bytes) | Description |
|-------------------------------|------|-----------------|----------------------------------|
| ISS\$_NT_PRINCIPAL | Q,F | varying | Principal name as text string |
| ISS\$_NT_TOKEN_ USERNAME | Q,F | varying | NT user name as text string |
| ISS\$_NT_TOKEN_ DOMAINNAME | Q,F | varying | NT domain as text string |
| ISS\$_EXTENSION | Q,F | varying | The text string "NT" |
| ISS\$_NT_FLAGS | Q,M | 4 | Various flags |
| ISS\$_NT_USER_ REFCOUNT | Q,M | 4 | NT-Specific User Field |
| ISS\$_NT_CREDENTIALS | Q,M | varying | All Token and Security info |
| ISS\$_NT_NT_OWF_ PASSWORD | Q,M | varying | NT Password |

[†]Use descriptions are: Query, Modify, and Find.

System Service Descriptions \$PERSONA_QUERY (Alpha Only)

| Item Code | Use† | Size (bytes) | Description |
|-----------------------------------|------|-----------------|--------------------|
| ISS\$_NT_LM_OWF_ PASSWORD | Q,M | varying | LM Password |
| ISS\$_NT_TOKEN_ USERSESSIONKEY | Q,F | 16 | User's session key |
| ISS\$_NT_TOKEN_ LMSESSIONKEY | Q,F | 8 | LM session key |

†Use descriptions are: Query, Modify, and Find.

Required Access or Privileges

No privileges are required to call this service.

Required Quota

None

Related Services

\$PERSONA_ASSUME, \$PERSONA_CLONE, \$PERSONA_CREATE, \$PERSONA_CREATE_EXTENSION, \$PERSONA_DELETE_EXTENSION, \$PERSONA_DELEGATE, \$PERSONA_DELETE, \$PERSONA_EXTENSION_ LOOKUP, \$PERSONA_FIND, \$PERSONA_MODIFY, \$PERSONA_RESERVE

Condition Values Returned

| SS\$_NORMAL | The service completed successfully. |
|----------------------|---|
| SS\$_ACCVIO | The item list cannot be read by the caller, or the buffer length or buffer cannot be written by the caller. |
| SS\$_BADPARAM | An invalid parameter was specified. |
| SS\$_BADITMCOD | The item list contains an invalid item code. |
| SS\$_NOSUCHEXT | The extension requested does not exist on the system. |
| SS\$_PERSONANONGRATA | The persona ID supplied is invalid. |

\$PERSONA_RESERVE (Alpha Only) Reserve Persona Slot

Reserves a persona ID in the server's persona table to be filled in by the \$PERSONA_DELEGATE system service.

Format

SYS\$PERSONA_RESERVE clientPID ,persona

C Prototype

int sys\$persona_reserve (unsigned int *clientPID, unsigned int *persona);

Arguments

| clientPID | |
|----------------|---------------------|
| OpenVMS usage: | process_ID |
| type: | longword (unsigned) |
| access: | read only |
| mechanism: | by reference |

Address of a longword containing the External Process Identification (EPID) of the client process for which the server is reserving the slot.

persona

| OpenVMS usage: | persona |
|----------------|---------------------|
| type: | longword (unsigned) |
| access: | write only |
| mechanism: | by reference |

Address of a longword into which the persona identification is written. This service sets aside the identification for the client's to-be-delegated persona.

Description

This service reserves a persona identifier slot within the current process for a specific client process to use in delegating its persona to this process. A reserved persona slot can be deleted by a call to the \$PERSONA_DELETE service. When a return fails, no persona slot has been reserved for the client process.

The delegation of persona is only supported for processes residing on the same node of a cluster.

Required Access or Privileges IMPERSONATE

Required Quota BYTLM

Related Services

\$PERSONA_ASSUME, \$PERSONA_CLONE, \$PERSONA_CREATE, \$PERSONA_CREATE_EXTENSION, \$PERSONA_DELETE_EXTENSION, \$PERSONA_DELEGATE, \$PERSONA_DELETE, \$PERSONA_EXTENSION_ LOOKUP, \$PERSONA_FIND, \$PERSONA_MODIFY

System Service Descriptions \$PERSONA_RESERVE (Alpha Only)

Condition Values Returned

| SS\$_NORMAL | The service completed successfully. |
|---------------|---|
| SS\$_ACCVIO | The item list cannot be read by the caller. |
| SS\$_BADPARAM | An invalid parameter was specified. |
| SS\$_EXQUOTA | The caller lacks sufficient quota to allocate a new persona. |
| SS\$_NONEXPR | The specified process does not exist, or an invalid process identification was specified. |

\$PROCESS_AFFINITY (Alpha Only) Modify Process Affinity

On Alpha systems, allows modification of the CPU affinity set for a specified kernel thread.

This service accepts 64-bit addresses.

Format

SYS\$PROCESS_AFFINITY [pidadr] [,prcnam] [,select_mask] [,modify_mask] [,prev_mask] [,flags]

C Prototype

int sys\$process_affinity (unsigned int *pidadr, void *prcnam, struct _generic_64 *select_mask, struct _generic_64 *modify_mask, struct _generic_64 *prev_mask, struct _generic_64 *flags);

Arguments

pidadr

| OpenVMS usage: | process_id |
|----------------|----------------------------|
| type: | longword (unsigned) |
| access: | read only |
| mechanism: | by 32- or 64-bit reference |

Process identification (PID) of a kernel thread whose affinity mask is to be modified or returned. The **pidadr** argument is the 32- or 64-bit address of a longword that contains the PID.

Process selection is made through a combination of the **pidadr** and **prcnam** arguments. If neither are specified or if both have a zero value, the service operations are made to the user affinity mask of the current kernel thread of the calling process. The **pidadr** argument takes precedence over the **prcnam** argument in any circumstances where both are supplied in the service call.

prcnam

| OpenVMS usage: | process_name |
|----------------|--|
| type: | character-coded text string |
| access: | read only |
| mechanism: | by 32- or 64-bit descriptor-fixed-length string descriptor |

Process name of the process whose affinity mask is to be modified or returned. The **prcnam** argument is the 32- or 64-bit address of a character string descriptor pointing to the process name string. A process can be identified with a 1- to 15-character string. The service operations are made to the user affinity mask of the initial thread of the specified process.

If **pidadr** and **prcnam** are both specified, then **pidadr** is modified or returned and **prcnam** is ignored. If neither argument is specified, then the context of the current kernel thread of the calling process is modified or returned.

| select_mask | |
|----------------|----------------------------|
| OpenVMS usage: | mask_quadword |
| type: | quadword (unsigned) |
| access: | read only |
| mechanism: | by 32- or 64-bit reference |
| | |

Mask specifying which bits of the specified process' affinity mask are to be modified. The **select_mask** argument is the 32- or 64-bit address of a quadword bit vector wherein a bit, when set, specifies that the corresponding CPU position in the mask is to be modified.

The individual CPU bits in **select_mask** can be referenced by their symbolic name constants, CAP\$M_CPU0 through CAP\$M_CPU31. These constants (zero-relative to match system CPU IDs) specify the position in the mask quadword that correspond to the bit name. Multiple CPUs can be selected by ORing together the appropriate bits.

modify_mask

| OpenVMS usage: | mask_quadword |
|----------------|----------------------------|
| type: | quadword (unsigned) |
| access: | read only |
| mechanism: | by 32- or 64-bit reference |

Mask specifying the settings for those explicit affinities selected in the **select**_ **mask** argument. The **modify_mask** argument is the 32- or 64-bit address of a quadword bit vector wherein a bit, when set, specifies that the corresponding CPU is to be added to the specified process affinity set; when clear, the corresponding CPU is to be removed from the specified process affinity set.

The bit constants CAP\$M_CPU0 through CAP\$M_CPU31 can be used to modify the appropriate bit position in the quadword pointed to by **modify_mask**. Multiple CPUs can be added to the affinity set by ORing together the appropriate bits.

To add a specific CPU to the affinity mask set, that bit position must be set in both **select_mask** and **modify_mask**. To remove a specific CPU from the affinity mask set, that bit position must be set in **select_mask** and clear in **modify_mask**.

The constant CAP\$K_ALL_CPU_ADD, when specified in **modify_mask**, indicates that all CPUs specified in **select_mask** are to be added to the affinity mask set. The constant CAP\$K_ALL_CPU_REMOVE indicates that all CPUs in **select_mask** are to be removed from the affinity mask set.

prev_mask

| OpenVMS usage: | mask_quadword |
|----------------|----------------------------|
| type: | quadword (unsigned) |
| access: | write only |
| mechanism: | by 32- or 64-bit reference |

Previous CPU affinity mask for the specified kernel thread before execution of this call to \$PROCESS_AFFINITY. The **prev_mask** argument is the 32- or 64-bit address of a quadword into which \$PROCESS_AFFINITY writes the previous explicit affinity bit mask.

| flags | |
|----------------|----------------------------|
| OpenVMS usage: | mask_quadword |
| type: | quadword (unsigned) |
| access: | read only |
| mechanism: | by 32- or 64-bit reference |

Options selected for affinity modification. The **flags** argument is a quadword bit vector wherein a bit corresponds to an option. Only the bits specified below are used; the remainder of the quadword bits are reserved and must be 0.

Each option (bit) has a symbolic name, which the \$CAPDEF macro defines. The **flags** argument is constructed by performing a logical OR operation using the symbolic names of each desired option.

The following table describes the symbolic name of each option:

| Symbolic Name | Description |
|-----------------------|---|
| CAP\$M_FLAG_PERMANENT | Indicates whether to modify the permanent process affinities in addition to the current image copy. If CAP\$M_ FLAG_PERMANENT is set, then both the permanent and current affinities are modified. If the flag bit is clear or flags is unspecified, then just the current image process affinities are modified. This bit also determines which of the affinity masks are returned in prev_ mask . If set, the permanent mask, used to reinitialize the current set at image rundown, is returned. If the bit is clear or the flags argument is not specified, the current running mask is returned. |
| CAP\$M_FLAG_CHECK_CPU | Determines whether the kernel thread can be left in a nonrunnable state under some circumstances. No operation of this service will allow a transition from a runnable to blocked state; however, if the kernel thread is already at a blocked state, this bit determines whether the result of the operation must leave it runnable. If CAP\$M_FLAG_CHECK_ CPU is set or flags is unspecified, the kernel thread will be checked to ensure it can safely run on one of the CPUs in the active set; otherwise, any valid state operations on kernel threads already in a blocked state will be allowed. |

System Service Descriptions \$PROCESS_AFFINITY (Alpha Only)

| Symbolic Name | Description |
|----------------------------------|--|
| CAP\$M_FLAG_CHECK_CPU_ ACTIVE | Indicates whether a check is made to verify that all CPUs in the select mask that are about to be selected for affinity binding are in the active set. This does not apply to CPUs that are about to be cleared from the current affinity set. Unlike CAP\$M_FLAG_CHECK_CPU where only a single CPU has to be valid for the condition to pass, CAP\$M_FLAG_ CHECK_CPU_ACTIVE requires that all CPUs in the selected set must pass the criteria. |

Description

The Modify Process Affinity system service, based on the arguments **select_mask** and **modify_mask**, adds or removes CPUs from the specified kernel thread's affinity mask sets. If specified, the previous affinity mask is returned in **prev_mask**. With the **modify_mask** argument, multiple CPUs can be added to or removed from the process affinity mask set in the same system service call.

Adding a specific CPU to the process affinity mask indicates that the kernel thread is able to execute only on that CPU or on the others specified in the mask. Affinity scheduling takes effect as soon as the affinity mask becomes nonzero, limiting the CPU selection for the kernel thread to what is specified and available. Thread selection and execution is still subject to standard capability requirements, but only the affinity CPU set is considered when looking for an available site. When the affinity mask is cleared, all CPUs are again considered available and affinity is deactivated.

Either **modify_mask** or **prev_mask**, or both, must be specified as arguments. If **modify_mask** is specified, then **select_mask** must be specified as an argument. If **modify_mask** is not specified, then no modifications are made to the affinity mask for the specified kernel thread. In this case, **select_mask** is ignored. If **prev_mask** is not specified, then no previous mask is returned.

No service changes will be allowed if the specified kernel thread will transition from a runnable to blocked state. The CAP\$M_FLAG_CHECK_CPU bit in the **flags** argument requires that the final thread state be runnable regardless of previous state; otherwise, interim changes that maintain a blocked state are allowed if the thread is already in one.

Required Privileges

The caller must have the ALTPRI privilege to call SYS\$PROCESS_AFFINITY to modify its own affinity mask. To modify another process' affinity mask, the caller must have:

ALTPRI—To modify any process with a matching UIC ALTPRI and GROUP—To modify any process in the same UIC group ALTPRI and WORLD—To modify any process To call SYS\$PROCESS_AFFINITY simply to retrieve the specific process or global mask, the caller need only have the following privileges:

None—To retrieve the state of itself or any process with a matching UIC GROUP—To retrieve the state of any process in the same UIC group WORLD—To retrieve the state of any process

Related Services

\$CPU_CAPABILITIES \$PROCESS_CAPABILITIES

Condition Values Returned

| SS\$_NORMAL | The service completed successfully. |
|-------------------|---|
| SS\$_BADPARAM | One of more arguments has an invalid value. |
| SS\$_ACCVIO | The service cannot access the locations specified by one or more arguments. |
| SS\$_NOPRIV | Insufficient privilege for attempted operation. |
| SS\$_NOSUCHTHREAD | The specified kernel thread does not exist. |
| SS\$_NONEXPR | The specified process does not exist, or an invalid process identification was specified. |
| SS\$_IVLOGNAM | The process name string has a length of 0 or has more than 15 characters. |
| SS\$_CPUCAP | No CPU can run the specified process with new affinities. |
| SS\$_INSFARG | Fewer than the required number of arguments were specified or no operation was specified. |

\$PROCESS_CAPABILITIES (Alpha Only) Modify Process User Capabilities

On Alpha systems, allows modification of the user capability set for a specified kernel thread, or for the global user capability process default.

This service accepts 64-bit addresses.

Format

SYS\$PROCESS_CAPABILITIES [pidadr] [,prcnam] [,select_mask] [,modify_mask] [,prev_mask] [,flags]

C Prototype

int sys\$process_capabilities (unsigned int *pidadr, void *prcnam, struct _generic_64 *select_mask, struct _generic_64 *modify_mask, struct _generic_64 *prev_mask, struct _generic_64 *flags);

Arguments

pidadr

| OpenVMS usage: | process_id |
|----------------|----------------------------|
| type: | longword (unsigned) |
| access: | read only |
| mechanism: | by 32- or 64-bit reference |

Process identification (PID) of a kernel thread whose user capability mask is to be modified or returned. The **pidadr** argument is the 32- or 64-bit address of a longword that contains the PID.

Process selection is made through a combination of the **pidadr** and **prcnam** arguments. If neither are specified or if both have a zero value, the service operations are made to the user capability mask of the current kernel thread of the calling process. The **pidadr** argument takes precedence over the **prcnam** argument where both are supplied in the service call.

If the constant CAP\$M_FLAG_DEFAULT_ONLY is specified in **flags**, then the user portion of the default process user capability mask is modified or returned instead, regardless of the values specified in **pidadr**.

prcnam

| OpenVMS usage: | process_name |
|----------------|--|
| type: | character-coded text string |
| access: | read only |
| mechanism: | by 32- or 64-bit descriptor-fixed-length string descriptor |

Process name of the process whose user capability mask is to be modified or returned. The **prcnam** argument is the 32- or 64-bit address of a character string descriptor pointing to the process name string. A process can be identified with a 1- to 15-character string. The service operations are made to the user capability mask of the initial thread of the specified process.

You can use the **prcnam** argument only if the process identified by the descriptor has the same UIC group number as the calling process. To obtain information about processes in other groups, the **pidadr** argument must be used.

If **pidadr** and **prcnam** are both specified, then **prcnam** is ignored. If neither argument is specified, then the context of the current kernel thread of the calling process is modified or returned.

select_mask

| OpenVMS usage: | mask_quadword |
|----------------|----------------------------|
| type: | quadword (unsigned) |
| access: | read only |
| mechanism: | by 32- or 64-bit reference |

Mask specifying which bits of the specified process' user capability mask are to be modified. The **select_mask** argument is the 32- or 64-bit address of a quadword bit vector wherein a bit, when set, specifies that the corresponding user capability is to be modified.

The individual user capability bits in **select_mask** can be referenced by their symbolic bit constant names, CAP\$M_USER1 through CAP\$M_USER16. These constants (not zero-relative) specify the position in the mask quadword that corresponds to the bit name. Multiple capabilities can be selected by ORing together the appropriate bits.

Alternatively, the constant CAP\$K_ALL_USER, when specified as the **select_mask** argument, selects all user capabilities.

modify_mask

| OpenVMS usage: | mask_quadword |
|----------------|----------------------------|
| type: | quadword (unsigned) |
| access: | read only |
| mechanism: | by 32- or 64-bit reference |

Mask specifying the settings for those capabilities selected in the **select_ mask** argument. The **modify_mask** argument is the 32- or 64-bit address of a quadword bit vector wherein a bit, when set, specifies that the corresponding user capability is to be added to the specified kernel thread; when clear, the corresponding user capability is to be removed.

The symbolic bit constants CAP\$M_USER1 through CAP\$M_USER16 can be used to modify the appropriate bit position in **modify_mask**. Multiple capabilities can be modified by ORing together the appropriate bits.

To add a specific user capability to a kernel thread, that bit position must be set in both **select_mask** and **modify_mask**. To remove a specific user capability from a kernel thread, that bit position must be set in **select_mask** and clear in **modify_mask**.

The symbolic constant CAP\$K_ALL_USER_ADD, when specified in **modify_ mask**, indicates that all capabilities specified in **select_mask** are to be added to the appropriate capability set. The symbolic constant CAP\$K_ALL_USER_ REMOVE indicates that all specified capabilities are to be removed from the set.

prev_mask

| OpenVMS usage: | mask_quadword |
|----------------|----------------------------|
| type: | quadword (unsigned) |
| access: | write only |
| mechanism: | by 32- or 64-bit reference |

Previous user capability mask for the specified process or thread before execution of this call to \$PROCESS_CAPABILITIES. The **prev_mask** argument is the 32-or 64-bit address of a quadword into which \$PROCESS_CAPABILITIES writes

the previous bit mask. If CAP\$M_FLAG_DEFAULT_ONLY is set in the **flags** argument, then **prev_mask** will contain the user portion of the global default capability mask.

flags

| OpenVMS usage: | mask_quadword |
|----------------|----------------------------|
| type: | quadword (unsigned) |
| access: | read only |
| mechanism: | by 32- or 64-bit reference |

Options selected for the user capability modification. The **flags** argument is a quadword bit vector wherein a bit corresponds to an option. Only the bits specified below are used; the remainder of the quadword bits are reserved and must be zero.

Each option (bit) has a symbolic name, defined by the \$CAPDEF macro. The **flags** argument is constructed by performing a logical OR operation using the symbolic names of each desired option.

The following table describes the symbolic name of each option:

| Symbolic Name | Description | |
|--------------------------|---|--|
| CAP\$M_FLAG_DEFAULT_ONLY | Indicates that the specified operations are to be performed on the global context cell instead of on a specific kernel thread. This bit supersedes any individual kernel thread specified in pidadr or prcnam . Specifying this bit constant applies the service operations to the capabilities for all newly created processes. | |
| CAP\$M_FLAG_PERMANENT | Indicates whether to modify the permanent user process capabilities in addition to the current image copy. If CAP\$M_FLAG_PERMANENT is set, then both the permanent and current user process capabilities are modified. If this bit is clear or flags is unspecified, then just the current image process capabilities are modified. | |
| | This bit also determines which of the capability masks are returned in prev_ mask . If set, the permanent mask, used to reinitialize the current set at image rundown, is returned. If the bit is clear or the flags argument is not specified, the current running mask is returned. | |

System Service Descriptions \$PROCESS_CAPABILITIES (Alpha Only)

| Symbolic Name | Description |
|-----------------------|--|
| CAP\$M_FLAG_CHECK_CPU | Determines whether the kernel thread can be left in a nonrunnable state under some circumstances. No operation of this service will allow a transition from runnable to blocked state; however, if the kernel thread is already at a blocked state, this bit determines whether the result of the operation must leave it runnable. If CAP\$M_FLAG_CHECK_ CPU is set or flags is unspecified, the kernel thread will be checked to ensure it can safely run on one of the CPUs in the active set; otherwise, any state operations on kernel threads already in a blocked state will be allowed. |

Description

The Modify Process User Capabilities system service, based on the arguments **select_mask** and **modify_mask**, adds or removes user capabilities for the specified kernel thread. If specified, the previous capability mask is returned in **prev_mask**. With the **modify_mask** argument, multiple user capabilities for a kernel thread can be added or removed in the same system service call.

Either **modify_mask** or **prev_mask**, or both, must be specified as arguments. If **modify_mask** is specified, then **select_mask** must be specified as an argument. If **modify_mask** is not specified, then no modifications are made to the user capability mask for the specified kernel thread. In this case, **select_mask** is ignored. If **prev_mask** is not specified, then no previous mask is returned.

No service changes will be allowed if the specified kernel thread will transition from a runnable to blocked state. The CAP\$M_FLAG_CHECK_CPU bit in the **flags** argument requires that the final thread state be runnable regardless of previous state; otherwise, interim changes that maintain a blocked state are allowed if the thread is already in one.

If the symbolic bit constant CAP\$M_FLAG_DEFAULT_ONLY is set in the **flags** argument, the user capability modifications or the mask read requests are made only to the global initialization cell regardless of what process selections values are specified in the **pidadr** and **prcnam** arguments.

Required Access or Privileges

The caller must have the ALTPRI privilege to call SYS\$PROCESS_ CAPABILITIES to modify its own user capability mask. To modify another process' user capability mask, the caller must have:

ALTPRI—To modify any process with a matching UIC ALTPRI and GROUP—To modify any process in the same UIC group ALTPRI and WORLD—To modify any process

System Service Descriptions \$PROCESS_CAPABILITIES (Alpha Only)

To call SYS\$PROCESS_CAPABILITIES simply to retrieve the specific process or global mask, the caller need only have the following privileges:

None—To retrieve the state of itself or any process with a matching UIC GROUP—To retrieve the state of any process in the same UIC group WORLD—To retrieve the state of any process

Related Services

\$CPU_CAPABILITIES

Condition Values Returned

| SS\$_NORMAL | The service completed successfully. |
|-------------------|---|
| SS\$_BADPARAM | One of more arguments has an invalid value. |
| SS\$_ACCVIO | The service cannot access the locations specified by one or more arguments. |
| SS\$_NOSUCHTHREAD | The specified kernel thread does not exist. |
| SS\$_NONEXPR | The specified process does not exist, or an invalid process identification was specified. |
| SS\$_IVLOGNAM | The process name string has a length of 0 or more than 15 characters. |
| SS\$_NOPRIV | Insufficient privilege for attempted operation. |
| SS\$_CPUCAP | No CPU can run the specified process with new capabilities. |
| SS\$_INSFARG | Fewer than the required number of arguments were specified or no operation was specified. |

\$PROCESS_SCAN Process Scan

Creates and initializes a process context that is used by \$GETJPI to scan processes on the local system or across the nodes in an OpenVMS Cluster system.

On Alpha systems, this service accepts 64-bit addresses.

Format

SYS\$PROCESS_SCAN pidctx [,itmlst]

C Prototype

int sys\$process_scan (unsigned int *pidctx, void *itmlst);

Arguments

| n | ١i | d | С | tx |
|---|----|---|---|----|
| м | | u | C | LA |

| OpenVMS usage: | process_id |
|----------------|------------------------------------|
| type: | longword (unsigned) |
| access: | modify |
| mechanism: | by 32- or 64-bit reference (Alpha) |
| | by 32-bit reference (VAX) |

Context value supplied by \$PROCESS_SCAN to be used as the **pidadr** argument of \$GETJPI. The **pidctx** argument is the 32-bit address (on VAX systems) or the 32- or 64-bit address (on Alpha systems) of a longword that is to receive the process context longword. This longword normally contains 0 or a previous context. If it contains a previous context, the old context is deleted. If it contains a value other than 0 or a previous context, the old value is ignored.


itmlst

| OpenVMS usage: | 32-bit item_list_3 or 64-bit item_list_64b |
|----------------|--|
| type: | longword (unsigned) for 32-bit; quadword (unsigned) for 64-bit |
| access: | read only |
| mechanism: | by 32- or 64-bit reference (Alpha) |
| | by 32-bit reference (VAX) |

Item list specifying selection criteria to be used by the scan or to control the scan.

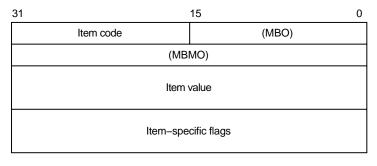
The **itmlst** argument is the 32-bit address (on VAX systems) or the 32- or 64-bit address (on Alpha systems) of a list of item descriptors, each of which describes one selection criterion or control option. Within each selection criterion you can include several item entries. An item list in 32-bit format is terminated by a longword of 0; an item list in 64-bit format is terminated by a quadword of 0. All items in an item list must be of the same format—either 32-bit or 64-bit.

The information in the item list is passed to the item descriptor in one of two ways. If the item descriptor can always hold the actual value of the selection criterion, the value is placed in the second longword of the item descriptor and the buffer length is specified as 0. If the item descriptor points to the actual value of the selection criterion, the address of the value is placed in the second longword of the item descriptor and you must specify the buffer length for the selection criterion. Each item code description specifies whether the information is passed by value or by reference. The following diagram depicts the format of a 32-bit item descriptor that passes the selection criterion as a value:



ZK-0949A-GE

The following diagram depicts the format of a 64-bit item descriptor that passes the selection criterion as a value:



ZK-8924A-GE

The following diagram depicts the format of a 32-bit item descriptor that passes the selection criterion by reference:

| 31 | 15 | | |
|---------------------|---------------|--|--|
| Item code | Buffer length | | |
| Buffer address | | | |
| Item-specific flags | | | |
| | | | |

ZK-0948A-GE

The following diagram depicts the format of a 64-bit item descriptor that passes the selection criterion by reference:

| 31 | 15 0 | | | |
|---------------------|-----------|-------|-------|--|
| | Item code | | (MBO) | |
| | (| MBMO) | | |
| Buffer length | | | | |
| Buffer address | | | | |
| Item-specific flags | | | | |

ZK-8925A-GE

The following table defines the item descriptor fields:

| Descriptor Field | Definition | Definition | |
|------------------|--|--|--|
| Buffer length | Buffer length is specified in a different way for the two types of item descriptors. | | |
| | Character string or reference descriptors: | A word containing a user-supplied integer specifying the length (in bytes) of the buffer from which \$PROCESS_ SCAN retrieves a selection criterion. The length of the buffer needed depends on the item code specified in the item descriptor. | |
| | Immediate value descriptors: | The length of the buffer is always specified as 0. | |
| Item code | A word containing the selection criterion. These codes are defined by the \$PSCANDEF macro. Each item code is described after this list of descriptor fields. | | |
| Item value | A longword containing the actual value of the selection criterion. When you specify an item code that is passed by value, \$PROCESS_SCAN searches for the actual value contained in the item list. See the description of the buffer address field for information about item codes that are passed by reference. | | |
| Buffer address | A longword containing the user-supplied address of the buffer from which \$PROCESS_SCAN retrieves information needed by the scan. When you specify an item code that is passed by reference, \$PROCESS_SCAN uses the address as a pointer to the actual value. See the description of the item value field for information about item codes that are passed by value. | | |

System Service Descriptions \$PROCESS_SCAN

| Descriptor Field | Definition |
|---------------------|---|
| Item-specific flags | A longword that contains flags to help control selection information. Item-specific flags, for example EQL or NEQ, are used to specify how the value specified in the item descriptor is compared to the process value. |
| | These flags are defined by the \$PSCANDEF macro. Some flags are common to multiple item codes; other flags are specific to an individual item code. See the description of each item code to determine which flags are used. |
| | For item codes that describe bit masks or character strings, these flags control how the bit mask or character string is compared with that in the process. By default, they are compared for equality. |
| | For item codes that describe integers, these flags specify an arithmetic comparison of an integer item with the process attribute. For example, a PSCAN\$M_GTR selection specifying the value 4 for the item code PSCAN\$_PRIB finds only the processes with a base priority above 4. Without one of these flags, the comparison is for equality. |
| MBO | Must be 1. |
| MBMO | Must be –1. |

Item Codes

PSCAN\$_ACCOUNT

When you specify PSCAN\$_ACCOUNT, \$GETJPI returns information about processes that match the account field.

If the string supplied in the item descriptor is shorter than the account field, the string is blank-padded for the comparison unless the item-specific flag PSCAN\$M_PREFIX_MATCH is present.

Because the information is a character string, the selection value is passed by reference. The length of the buffer is placed in the first word of the item descriptor and the address of the buffer is placed in the second longword.

Although the current length of the account field is 8 bytes, the PSCAN\$_ ACCOUNT buffer can be up to 64 bytes in length. If the buffer length is 0 or greater than 64, the SS\$_IVBUFLEN error is returned.

PSCAN\$_AUTHPRI

When you specify PSCAN\$_AUTHPRI, \$GETJPI returns information about processes that match the authorized base priority field.

This integer item code is passed by value; the value is placed in the second longword of the item descriptor. The buffer length must be specified as 0.

The flags that can be used with this item code are listed in Table SYS2-3.

PSCAN\$_CURPRIV

When you specify PSCAN\$_CURPRIV, \$GETJPI returns information about processes that match the current privilege field. Privilege bits are defined by the \$PRVDEF macro.

Because the bit mask information is too long to be passed by value, the information is passed by reference. The privilege buffer must be exactly 8 bytes, otherwise the SS\$_IVBUFLEN error is returned.

The flags that can be used with this item code are listed in Table SYS2-3.

PSCAN\$_GETJPI_BUFFER_SIZE

When you specify PSCAN\$_GETJPI_BUFFER_SIZE, you determine the size of a buffer to be used by \$GETJPI to process multiple requests in a single message. Using this item code can greatly improve the performance of scans on remote nodes, because fewer messages are needed. This item code is ignored during scans on the local node.

This integer item code is passed by value; the value is placed in the second longword of the item descriptor. The buffer length must be specified as 0. The buffer is allocated by \$PROCESS_SCAN; you do not have to allocate a buffer.

If you use PSCAN\$_GETJPI_BUFFER_SIZE with \$PROCESS_SCAN, all calls to \$GETJPI using the context established by \$PROCESS_SCAN must request the same item code information. Because \$GETJPI locates information for more than one process at a time, it is not possible to change the item codes or the length of the buffers used in the \$GETJPI item list. \$GETJPI checks each call and returns the error SS\$_BADPARAM if an attempt is made to change the item list during a buffered process scan; however, the buffer addresses can be changed between \$GETJPI calls.

Because the locating and buffering of information by \$GETJPI is transparent to a calling program, you are not required to change the way \$GETJPI is called when you use this item code.

The \$GETJPI buffer uses the process quota BYTLM. If the buffer is too large for the process quota, \$GETJPI (not \$PROCESS_SCAN) returns the error SS\$_EXBYTLM. If the buffer specified is not large enough to contain the data for at least one process, \$GETJPI returns the error SS\$_BADPARAM.

No item-specific flags are used with PSCAN\$_GETJPI_BUFFER_SIZE.

PSCAN\$_GRP

When you specify PSCAN\$_GRP, \$GETJPI returns information about processes that match the UIC group number.

This integer item code is passed by value; the value is placed in the second longword of the item descriptor. Because the value of the group number is a word, the high-order word of the value is ignored. The buffer length must be specified as 0.

The flags that can be used with this item code are listed in Table SYS2-3.

PSCAN\$_HW_MODEL

When you specify PSCAN\$_HW_MODEL, \$GETJPI returns information about processes that match the specified CPU hardware model number.

The hardware model number is an integer, such as VAX\$K_V8840. The VAX\$ symbols are defined by the \$VAXDEF macro.

This integer item code is passed by value; the value is placed in the second longword of the item descriptor. The buffer length must be specified as 0.

The flags that can be used with this item code are listed in Table SYS2-3.

PSCAN\$_HW_NAME

When you specify PSCAN\$_HW_NAME, \$GETJPI returns information about processes that match the specified CPU hardware name, such as VAX-11/780, VAX 8800, or VAXstation II/GPX.

Because the information is a character string, the selection value is passed by reference. The length of the selection value is placed in the first word of the item descriptor and the address of the buffer is placed in the second longword.

The PSCAN\$_HW_NAME buffer can be up to 128 bytes in length. If the buffer length is 0 or greater than 128, the SS\$_IVBUFLEN error is returned.

The flags that can be used with this item code are listed in Table SYS2-3.

PSCAN\$_JOBPRCCNT

When you specify PSCAN\$_JOBPRCCNT, \$GETJPI returns information about processes that match the subprocess count for the job (the count of all subprocesses in the job tree).

This integer item code is passed by value; the value is placed in the second longword of the item descriptor. The buffer length must be specified as 0.

The flags that can be used with this item code are listed in Table SYS2-3.

PSCAN\$_JOBTYPE

When you specify PSCAN\$_JOBTYPE, \$GETJPI returns information about processes that match the job type. The job type values include the following:

| Value | Description |
|-----------------|--|
| JPI\$K_LOCAL | Local interactive process |
| JPI\$K_DIALUP | Interactive process accessed by a modem line |
| JPI\$K_REMOTE | Interactive process accessed by using SET HOST |
| JPI\$K_BATCH | Batch process |
| JPI\$K_NETWORK | Noninteractive network process |
| JPI\$K_DETACHED | Detached process |

These values are defined by the \$JPIDEF macro. Note that values checked by PSCAN\$_JOBTYPE are similar to PSCAN\$_MODE values.

This integer item code is passed by value; the value is placed in the second longword of the item descriptor. The buffer length must be specified as 0.

The flags that can be used with this item code are listed in Table SYS2-3.

PSCAN\$_KT_COUNT

When you specify PSCAN\$_KT_COUNT, \$PROCESS_SCAN uses the current count of kernel threads for the process as a selection criteria.

The flags that can be used with this item code are listed in Table SYS2-3.

PSCAN\$_MASTER_PID

When you specify PSCAN\$_MASTER_PID, \$GETJPI returns information about processes that are descendants of the specified parent process. The master process is the first process created in the job tree. The PSCAN\$_OWNER item is similar, but the owner process is the process that created the target process (the owner process might itself be a subprocess). Although all jobs in a job tree must have the same master, they can have different owners.

This integer item code is passed by value; the value is placed in the second longword of the item descriptor. The buffer length must be specified as 0.

The flags that can be used with this item code are listed in Table SYS2-3.

PSCAN\$_MEM

When you specify PSCAN\$_MEM, \$GETJPI returns information about processes that match the UIC member number.

This integer item code is passed by value; the value is placed in the second longword of the item descriptor. Because the value of the member number is a word, the high-order word of the value is ignored. The buffer length must be specified as 0.

The flags that can be used with this item code are listed in Table SYS2-3.

PSCAN\$_MODE

When you specify PSCAN\$_MODE, \$GETJPI returns information about processes that match the specified mode. Mode values include the following:

| Value | Description |
|--------------------|----------------------------|
| JPI\$K_INTERACTIVE | Interactive process |
| JPI\$K_BATCH | Batch job |
| JPI\$K_NETWORK | Noninteractive network job |
| JPI\$K_OTHER | Detached and other process |

These values are defined by the \$JPIDEF macro. Note that values checked by PSCAN\$_MODE are similar to PSCAN\$_JOBTYPE values.

This integer item code is passed by value; the value is placed in the second longword of the item descriptor. The buffer length must be specified as 0.

The flags that can be used with this item code are listed in Table SYS2-3.

PSCAN\$_MULTITHREAD

When you specify PSCAN\$_MULTITHREAD, \$PROCESS_SCAN uses the maximum count of kernel threads for the process as a selection criteria.

The flags that can be used with this item code are listed in Table SYS2-3.

PSCAN\$_NODE_CSID

When you specify PSCAN\$_NODE_CSID, \$GETJPI returns information about processes on the specified nodes. To scan all nodes in an OpenVMS Cluster system, you specify a CSID of 0 and the item-specific flag PSCAN\$M_NEQ.

This integer item code is passed by value; the value is placed in the second longword of the item descriptor. The buffer length must be specified as 0.

The flags that can be used with this item code are listed in Table SYS2-3.

PSCAN\$_NODENAME

When you specify PSCAN\$_NODENAME, \$GETJPI returns information about processes that match the specified node names.

To scan all of the nodes in an OpenVMS Cluster system, specify the node name using an asterisk wildcard (*) and the PSCAN\$M_WILDCARD item-specific flag.

Because the information is a character string, the selection value is passed by reference. The length of the selection value is placed in the first word of the item descriptor and the address of the buffer is placed in the second longword.

Although the current length of the node name is 6 bytes, the PSCAN\$_ NODENAME buffer can be up to 64 bytes in length. If the buffer length is 0 or greater than 64, the SS\$_IVBUFLEN error is returned.

The flags that can be used with this item code are listed in Table SYS2-3.

PSCAN\$_OWNER

When you specify PSCAN\$_OWNER, \$GETJPI returns information about processes that are immediate descendants of the specified process. The PSCAN\$_ MASTER_PID item is similar, but the owner process is the process that created the target process (the owner process might itself be a subprocess). Although all jobs in a job tree must have the same master, they can have different owners.

This integer item code is passed by value; the value is placed in the second longword of the item descriptor. The buffer length must be specified as 0.

The flags that can be used with this item code are listed in Table SYS2-3.

PSCAN\$_PRCCNT

When you specify PSCAN\$_PRCCNT, \$GETJPI returns information about processes that match the subprocess count (the count of all immediate descendants of a given process). The PSCAN\$_JOBPRCCNT item code is similar, except that JOBPRCCNT is the count of all subprocesses in a job.

This integer item code is passed by value; the value is placed in the second longword of the item descriptor. The buffer length must be specified as 0.

The flags that can be used with this item code are listed in Table SYS2-3.

PSCAN\$_PRCNAM

When you specify PSCAN\$_PRCNAM, \$GETJPI returns information about processes that match the specified process names.

The process name string is blank-padded for the comparison unless the itemspecific flag PSCAN\$M_PREFIX_MATCH is present.

Because the information is a character string, the selection value is passed by reference. The length of the selection value is placed in the first word of the item descriptor and the address of the buffer is placed in the second longword.

Although the current length of the process name field is 15 bytes, the PSCAN\$_ PRCNAM buffer can be up to 64 bytes in length. If the buffer length is 0 or greater than 64, the SS\$_IVBUFLEN error is returned.

The flags that can be used with this item code are listed in Table SYS2-3.

PSCAN\$_PRI

When you specify PSCAN\$_PRI, \$GETJPI returns information about processes that match current priority. Note that the current priority of a process can be temporarily increased as a result of system events such as the completion of I/O.

This integer item code is passed by value; the value is placed in the second longword of the item descriptor. The buffer length must be specified as 0.

The flags that can be used with this item code are listed in Table SYS2-3.

PSCAN\$_PRIB

When you specify PSCAN\$_PRIB, \$GETJPI returns information about processes that match base priority.

This integer item code is passed by value; the value is placed in the second longword of the item descriptor. The buffer length must be specified as 0.

The flags that can be used with this item code are listed in Table SYS2-3.

PSCAN\$_STATE

When you specify PSCAN\$_STATE, \$GETJPI returns information about processes that match the specified process state. State values, for example SCH\$C_COM and SCH\$C_PFW, are defined by the \$STATEDEF macro.

This integer item code is passed by value; the value is placed in the second longword of the item descriptor. The buffer length must be specified as 0.

The flags that can be used with this item code are listed in Table SYS2-3.

PSCAN\$_STS

When you specify PSCAN\$_STS, \$GETJPI returns information that matches the current status mask. Without any item-specific flags, the match is for a process mask that is equal to the pattern. Status bits, for example PCB\$V_ASTPEN or PCB\$V_PSWAPM, are defined by the \$PCBDEF macro.

This bit mask item code uses an immediate value descriptor; the selection value is placed in the second longword of the item descriptor. The buffer length must be specified as 0.

The flags that can be used with this item code are listed in Table SYS2-3.

PSCAN\$_TERMINAL

When you specify PSCAN\$_TERMINAL, \$GETJPI returns information that matches the specified terminal names. The terminal name string is blank-padded for the comparison unless the item-specific flag PSCAN\$M_PREFIX_MATCH is present.

Because the information is a character string, the selection value is passed by reference. The length of the selection value is placed in the first word of the item descriptor and the address of the buffer is placed in the second longword.

Although the current length of the terminal name field is 8 bytes, the PSCAN\$_ TERMINAL buffer can be up to 64 bytes in length. If the buffer length is 0 or greater than 64, the SS\$_IVBUFLEN error is returned.

The flags that can be used with this item code are listed in Table SYS2-3.

PSCAN\$_UIC

When you specify PSCAN\$_UIC, \$GETJPI returns information about processes that match the UIC identifier. To convert an alphanumeric identifier name to the internal identifier, use the \$ASCTOID system service before calling \$PROCESS_SCAN.

This integer item code is passed by value; the value is placed in the second longword of the item descriptor. The buffer length must be specified as 0.

The flags that can be used with this item code are listed in Table SYS2-3.

PSCAN\$_USERNAME

When you specify PSCAN\$_USERNAME, \$GETJPI returns information about processes that match the specified user name.

The user name string is blank-padded for the comparison unless the item-specific flag PSCAN\$M_PREFIX_MATCH is present.

Because the information is a character string, the selection value is passed by reference. The length of the selection value is placed in the first word of the item descriptor and the address of the buffer is placed in the second longword.

Although the current length of the user name field is 12 bytes, the PSCAN\$_USERNAME buffer can be up to 64 bytes in length. If the buffer length is 0 or greater than 64, the SS\$_IVBUFLEN error is returned.

The flags that can be used with this item code are listed in Table SYS2-3.

Item-Specific Flags

Table SYS2–3 lists the flags and the item codes that can be used together. The flags are described in the section following the table:

| Item-Specific Flag | Description | Common to the Following \$PROCESS_SCAN Item Codes |
|---------------------------|--|--|
| PSCAN\$M_BIT_ALL | All bits set in pattern set in target | _CURPRIV |
| PSCAN\$M_BIT_ANY | Any bit set in pattern set in target | _STS |
| PSCAN\$M_CASE_ BLIND | Match without regard to case of letters | _ACCOUNT |
| PSCAN\$M_EQL | Match value exactly (the default) | All except _BUFFER_SIZE |
| PSCAN\$M_GEQ | Match if value is greater than or equal to | _AUTHPRI |
| PSCAN\$M_GTR | Match if value is greater than | _GRP |
| PSCAN\$M_LEQ | Match if value is less than or equal to | _JOBPRCCNT |
| PSCAN\$M_LSS | Match if value is less than | _PRI _PRIB |
| PSCAN\$M_NEQ | Match if value is not equal | All except _BUFFER_SIZE |
| PSCAN\$M_OR | Match this value or the next value | All except _BUFFER_SIZE |
| PSCAN\$M_PREFIX_ MATCH | Match on leading substring | _HW_NAME |

Table SYS2–3 Flags Used with \$PROCESS_SCAN

(continued on next page)

| Item-Specific Flag | Description | Common to the Following \$PROCESS_SCAN Item Codes |
|-----------------------|--------------------------|--|
| PSCAN\$M_ WILDCARD | Match a wildcard pattern | _NODENAME _PRCNAM _TERMINAL _USERNAME |

Table SYS2–3 (Cont.) Flags Used with \$PROCESS_SCAN

PSCAN\$M_BIT_ALL

If the PSCAN\$M_BIT_ALL flag is used, all bits set in the pattern mask specified by the item descriptor must also be set in the process mask. Other bits in the process mask can also be set.

For item codes that describe bit masks, such as privilege masks and status words, this flag controls how the pattern bit mask specified by the item descriptor is compared with that in the process. By default, the bit masks are compared for equality.

The PSCAN\$M_BIT_ALL flag is used only with bit masks.

PSCAN\$M_BIT_ANY

If the PSCAN\$M_BIT_ANY flag is used, a match occurs if any bit in the pattern mask is also set in the process mask.

For item codes that describe bit masks, such as privilege masks and status words, this flag controls how the pattern bit mask specified by the item descriptor is compared with that in the process. By default, the bit masks are compared for equality.

The PSCAN\$M_BIT_ANY flag is used only with bit masks.

PSCAN\$M_CASE_BLIND

When you specify PSCAN\$M_CASE_BLIND to compare the character string specified by the item descriptor with the character string value from the process, \$PROCESS_SCAN does not distinguish between uppercase and lowercase letters.

The PSCAN\$M_CASE_BLIND flag is used only with character-string item codes. The PSCAN\$M_CASE_BLIND flag can be specified with either the PSCAN\$M_ PREFIX_MATCH flag or the PSCAN\$M_WILDCARD flag.

PSCAN\$M_EQL

When you specify PSCAN\$M_EQL, \$PROCESS_SCAN compares the value specified by the item descriptor with the value from the process to see if there is an exact match.

PSCAN\$M_EQL and PSCAN\$M_NEQ are used with bit masks, character strings, and integers to control how the item is interpreted. Only one of the flags can be specified; if more than one of these flags is used, the SS\$_BADPARAM error is returned. If you want to specify that bits not set in the pattern mask must not be set in the process mask, use PSCAN\$M_EQL.

PSCAN\$M_GEQ

When you specify PSCAN\$M_GEQ, \$PROCESS_SCAN selects a process if the value from the process is greater than or equal to the value specified by the item descriptor.

PSCAN\$M_GEQ, PSCAN\$M_GTR, PSCAN\$M_LEQ, and PSCAN\$M_LSS are used with integer item codes only. Only one of these four flags can be specified; if more than one of these flags is used, the SS\$_BADPARAM error is returned.

PSCAN\$M_GTR

When you specify PSCAN\$M_GTR, \$PROCESS_SCAN selects a process if the value from the process is greater than the value specified by the item descriptor.

PSCAN\$M_GEQ, PSCAN\$M_GTR, PSCAN\$M_LEQ, and PSCAN\$M_LSS are used with integer item codes only. Only one of these four flags can be specified; if more than one of these flags is used, the SS\$_BADPARAM error is returned.

PSCAN\$M_LEQ

When you specify PSCAN\$M_LEQ, \$PROCESS_SCAN selects a process if the value from the process is less than or equal to the value specified by the item descriptor.

PSCAN\$M_GEQ, PSCAN\$M_GTR, PSCAN\$M_LEQ, and PSCAN\$M_LSS are used with integer item codes only. Only one of these four flags can be specified; if more than one of these flags is used, the SS\$_BADPARAM error is returned.

PSCAN\$M_LSS

When you specify PSCAN\$M_LSS, \$PROCESS_SCAN selects a process if the value from the process is less than the value specified by the item descriptor.

PSCAN\$M_GEQ, PSCAN\$M_GTR, PSCAN\$M_LEQ, and PSCAN\$M_LSS are used with integer item codes only. Only one of these four flags can be specified; if more than one of these flags is used, the SS\$_BADPARAM error is returned.

PSCAN\$M_NEQ

When you specify PSCAN\$M_NEQ, \$PROCESS_SCAN selects a process if the value from the process is not equal to the value specified by the item descriptor.

PSCAN\$M_EQL and PSCAN\$M_NEQ are used with bit masks, character strings, and integers to control how the item is interpreted. Only one of the flags can be specified; if more than one of these flags is used, the SS\$_BADPARAM error is returned.

PSCAN\$M_OR

When you specify PSCAN\$M_OR, \$PROCESS_SCAN selects processes whose values match the current item descriptor or the next item descriptor. The next item descriptor must have the same item code as the item descriptor with the PSCAN\$M_OR flag. Multiple items are chained together; all except the last item descriptor must have the PSCAN\$M_OR flag.

The PSCAN\$M_OR flag can be specified with any other flag and can be used with bit masks, character strings, and integers. If the PSCAN\$M_OR flag is used between different item codes, or if it is missing between identical item codes, the SS\$_BADPARAM error is returned.

PSCAN\$M_PREFIX_MATCH

When you specify PSCAN\$M_PREFIX_MATCH, \$PROCESS_SCAN compares the character string specified in the item descriptor to the leading characters of the requested process value.

For example, to find all process names that start with the letters *AB*, use the string *AB* with the PSCAN\$M_PREFIX_MATCH flag. If you do not specify the PSCAN\$M_PREFIX_MATCH flag, the search looks for a process with the 2-character process name *AB*.

The PSCAN\$M_PREFIX_MATCH flag also allows either the PSCAN\$M_EQL or the PSCAN\$M_NEQ flag to be specified. If you specify PSCAN\$M_NEQ, the service matches those names that do *not* begin with the specified character string.

The PSCAN\$M_PREFIX_MATCH flag is used only with character string item codes. The PSCAN\$M_PREFIX_MATCH flag cannot be specified with the PSCAN\$M_WILDCARD flag; if both of these flags are used, the SS\$_BADPARAM error is returned.

PSCAN\$M_WILDCARD

When you specify PSCAN\$M_WILDCARD, the character string specified by the item descriptor is assumed to be a wildcard pattern. Acceptable wildcard characters are the asterisk (*), which allows the match to substitute any number of character in place of the asterisk, and the percent sign (%), which allows the match to substitute any one character in place of the percent sign. For example, if you want to search for all process names that begin with the letter *A* and end with the string *ER*, use the string A^*ER with the PSCAN\$M_WILDCARD flag. If the PSCAN\$M_WILDCARD flag is not specified, the search looks for the 4-character process name A^*ER .

The PSCAN\$M_WILDCARD is used only with character string item codes. The PSCAN\$M_WILDCARD flag cannot be specified with the PSCAN\$M_PREFIX_MATCH flag; if both of these flags are used, the SS\$_BADPARAM error is returned. The PSCAN\$M_NEQ flag can be used with PSCAN\$M_WILDCARD to exclude values during a wildcard search.

The following restrictions apply to the flags above:

- Only one of the flags PSCAN\$M_EQL, PSCAN\$M_NEQ, PSCAN\$M_BIT_ ALL, PSCAN\$M_BIT_ANY can be specified.
- PSCAN\$M_CASE_BLIND item-specific flag also allows either the PSCAN\$M_ EQL or the PSCAN\$M_NEQ flag to be specified.
- Only one of the flags PSCAN\$M_EQL and PSCAN\$M_WILD_CARD can be specified.

Description

The Process Scan system service creates and initializes a process context that is used by \$GETJPI to scan processes on the local system or across the nodes in an OpenVMS Cluster system. An item list is used to specify selection criteria to obtain information about specific processes, for example, all processes owned by one user or all batch processes.

The output of the \$PROCESS_SCAN service is a process context longword named **pidctx**. This process context is then provided to \$GETJPI as the **pidadr** argument. The process context provided by \$PROCESS_SCAN enables \$GETJPI to search for processes across the nodes in an OpenVMS Cluster system and to select processes that match certain selection criteria.

The process context consumes process dynamic memory. This memory is deallocated when the end of the context is reached. For example, when the \$GETJPI service returns SS\$_NOMOREPROC or when \$PROCESS_SCAN is called again with the same **pidctx** longword, the dynamic memory is deallocated. If you anticipate that a scan might be interrupted before it runs out of processes, \$PROCESS_SCAN should be called a second time (without an **itmlst** argument) to release the memory. Dynamic memory is automatically released when the current image terminates.

\$PROCESS_SCAN copies the item list and user buffers to the allocated dynamic memory. This means that the item lists and user buffers can be deallocated or reused immediately; they are not referenced during the calls to \$GETJPI.

The item codes referenced by \$PROCESS_SCAN are found in data structures that are always resident in the system, primarily the process control block (PCB) and the job information block (JIB). A scan of processes never forces a process that is swapped out of memory to be brought into memory to read nonresident information.

See the \$GETJPI service for a C program example that uses the \$PROCESS_SCAN service.

Required Access or Privileges

None

Required Quota

See the description for the PSCAN\$_GETJPI_BUFFER_SIZE item.

Related Services

\$CANEXH, \$CREPRC, \$DCLEXH, \$DELPRC, \$EXIT, \$FORCEX, \$GETJPI, \$GETJPIW, \$HIBER, \$RESUME, \$SETPRI, \$SETPRN, \$SETPRV, \$SETRWM, \$SUSPND, \$WAKE

Condition Values Returned

| SS\$_NORMAL | The service completed successfully. |
|---------------|--|
| SS\$_ACCVIO | The pidctx argument cannot be written by the caller; the item list cannot be read by the caller; or a buffer for a reference descriptor cannot be read. |
| SS\$_BADPARAM | The item list contains an invalid item identifier, or an invalid combination of item-specific flags is present. Or, an item list containing both 32-bit and 64-bit item list entries was found. |
| SS\$_IVBUFLEN | The buffer length field is invalid. For immediate value descriptors, the buffer length must be 0. For reference descriptors, the buffer length cannot be 0 or longer than the maximum for the specified item code. This error is also returned if the total length of the item list plus the length of all of the buffer fields is too large to process. |

SS\$_IVSSRQ

The **pidctx** argument was not supplied, or the item list is improperly formed (for example, multiple occurrences of a given item code were interspersed with other item codes).

\$PURGWS Purge Working Set

Removes a specified range of pages from the current working set of the calling process to make room for pages required by a new program segment.

Format

SYS\$PURGWS inadr

C Prototype

int sys\$purgws (struct _va_range *inadr);

Argument

| inadr | |
|----------------|---------------------|
| OpenVMS usage: | address_range |
| type: | longword (unsigned) |
| access: | read only |
| mechanism: | by reference |

Starting and ending virtual addresses of the range of pages to be purged. The **inadr** argument is the address of a 2-longword array containing, in order, the starting and ending process virtual addresses. The addresses are adjusted up or down to fall on CPU-specific page boundaries. Only the virtual page number portion of each virtual address is used; the low-order byte-within-page bits are ignored.

Description

The Purge Working Set service removes a specified range of pages from the current working set of the calling process to make room for pages required by a new program segment; however, the Adjust Working Set Limit (\$ADJWSL) service is the preferred mechanism for controlling a process's use of physical memory resources.

The \$PURGWS service locates pages within the specified range and removes them if they are in the working set.

If the starting and ending virtual addresses are the same, only that single page is purged.

To purge the entire working set, specify a range of pages from 0 through 7FFFFFF; in this case, the image continues to execute and pages are faulted back into the working set as they are needed.

Required Access or Privileges

None

Required Quota

None

Related Services

\$ADJSTK, \$ADJWSL, \$CRETVA, \$CRMPSC, \$DELTVA, \$DGBLSC, \$EXPREG, \$LCKPAG, \$LKWSET, \$MGBLSC, \$SETPRT, \$SETSTK, \$SETSWM, \$ULKPAG, \$ULWSET, \$UPDSEC, \$UPDSECW

Condition Values Returned

SS\$_NORMAL SS\$_ACCVIO The service completed successfully. The input address array cannot be read by the caller.

\$PURGE_WS (Alpha Only) Purge Working Set

On Alpha systems, removes a specified range of pages from the current working set of the calling process to make room for pages required by a new program segment.

This service accepts 64-bit addresses.

Format

SYS\$PURGE_WS start_va_64 ,length_64

C Prototype

int sys\$purge_ws (void *start_va_64, unsigned __int64 length_64);

Arguments

| start_va_64 | |
|----------------|------------------|
| OpenVMS usage: | address |
| type: | quadword address |
| access: | read only |
| mechanism: | by value |

The starting virtual address of the pages to be purged from the working set. The specified virtual address will be rounded down to a CPU-specific page boundary.

length_64

| OpenVMS usage: | byte count |
|----------------|---------------------|
| type: | quadword (unsigned) |
| access: | read only |
| mechanism: | by value |

Length of the virtual address space to be purged from the working set. The specified length will be rounded up to a CPU-specific page boundary so that it includes all CPU-specific pages in the requested range.

Description

The Purge Working Set service removes a specified range of pages from the current working set of the calling process to make room for pages required by a new program segment; however, the Adjust Working Set Limit (\$ADJWSL) service is the preferred mechanism for controlling a process's use of physical memory resources.

Required Privileges None Required Quota

None

System Service Descriptions \$PURGE_WS (Alpha Only)

Related Services

\$ADJWSL, \$LCKPAG_64, \$LKWSET_64, \$PURGWS, \$ULKPAG_64, \$ULWSET_64

Condition Values Returned

SS\$_NORMAL

The service completed successfully.

\$PUTMSG Put Message

Writes informational and error messages to processes.

On Alpha systems, this service accepts 64-bit addresses.

Format

SYS\$PUTMSG msgvec ,[actrtn] ,[facnam] ,[actprm]

C Prototype

Arguments

| OpenVMS usage: | cntrlblk |
|----------------|------------------------------------|
| type: | longword (unsigned) |
| access: | read only |
| mechanism: | by 32- or 64-bit reference (Alpha) |
| | by 32-bit reference (VAX) |

Message argument vector specifying the message or messages to be written and options that \$PUTMSG is to use in writing the message or messages. The **msgvec** argument is the 32- or 64-bit address (on Alpha systems) or the 32-bit address (on VAX systems) of the message vector.

The message vector consists of one longword followed by one or more message descriptors, one descriptor per message. The following diagram depicts the contents of the first longword:

| 31 | 1 15 | | 0 |
|--------------|--------------|----------------|---|
| default mess | sage options | argument count | |
| | | | |

ZK-1717-GE

The following table describes the message vector fields:

| Descriptor Field | Definition |
|-------------------------|--|
| Argument count | This word-length field specifies the total number of longwords in the message vector, not including the first longword (of which it is a part). |
| Default message options | This word-length field specifies which message component or components are to be written. The default message options field is a word-length bit vector wherein a bit, when set, specifies that the corresponding message component is to be written. For a description of each of these components, refer to the Description section. |

The following table shows the significant bit numbers. Note that the bit numbers shown (0, 1, 2, 3) are the bit positions from the beginning of the word; however,

| Bit | Value | Description |
|-----|--------|---|
| 0 | 1 0 | Include message text Do not include message text |
| 1 | 1 0 | Include mnemonic name for message text Do not include mnemonic name for message text |
| 2 | 1 0 | Include severity level indicator Do not include severity level indicator |
| 3 | 1 0 | Include facility prefix Do not include facility prefix |

because the word is the second word in the longword, you should add the number 16 to each bit number to specify its exact offset within the longword.

Bits 4 through 15 must be 0.

You can override the default setting specified by the default message options field for any or all messages by specifying different options in the new message options field of any subsequent message descriptor. When you specify new message options, the options it specifies become the new default settings for all remaining messages until you specify new message options again.

The \$PUTMSG service passes the default message options field to the \$GETMSG service as the **flags** argument.

If you specify the default message options field as 0, the default message options for the process are used; you can set the process default message options by using the DCL command SET MESSAGE.

The Description section shows the format that \$PUTMSG uses to write these message components.

Message Descriptors

Following the first longword of the message vector are one or more message descriptors. A message descriptor can have one of four possible formats, depending on the type of message it describes. There are four types of messages:

- User-supplied
- System
- OpenVMS RMS
- System exception

The following diagrams depict the message descriptors for each type of message:

Message Descriptor for User-Supplied Messages

| 31 | 15 | | 0 | |
|------------------|----------------------|---------------------|---|--|
| | Message code | | | |
| | New message options | FAO parameter count | | |
| | First FAO parameter | | | |
| | Second FAO parameter | | | |
| $\widehat{\neq}$ | | | Î | |

ZK-1718-GE

System Service Descriptions \$PUTMSG

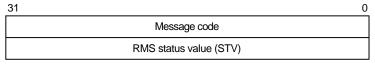
| Message Descriptor Field | Definition |
|--------------------------|---|
| Message code | Longword value that uniquely identifies the message. The Description section discusses the message code; the <i>OpenVMS Command Definition</i> , <i>Librarian, and Message Utilities Manual</i> explains how to create message codes. |
| FAO parameter count | Word-length value specifying the number of longword \$FAO parameters that follow in the message descriptor. The number of \$FAO parameters needed depends on the \$FAO directives used in the message text; some \$FAO directives require one or more parameters, while some directives require none. |
| New message options | Word-length bit vector specifying new message options for the current message. The contents and format of this field are identical to that of the default message options field. |
| FAO parameter | Longword value used by an \$FAO directive appearing in the message text. The \$FAO parameters listed in the message descriptor must appear in the order in which they will be used by the \$FAO directives in the message text. |

Message Descriptor for System Messages

| 31 | | C |
|----|--------------|------------|
| | Message code | |
| | | ZK–1719–GE |

| Message Descriptor Field | Definition |
|--------------------------|---|
| Message code | Longword value that uniquely identifies the message. The facility number field in the message code identifies the facility associated with the message. A system message has a facility number of 0. You cannot specify the FAO parameter count, new message options, and FAO parameter fields. Each longword following the message identification field in the message vector will be interpreted as another message identification. |

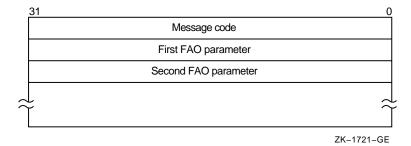
Message Descriptor for OpenVMS RMS Messages



ZK-1720-GE

| Message Descriptor Field | Definition |
|--------------------------|--|
| Message code | Longword value that uniquely identifies the message. The facility number field in the message code identifies the facility associated with the message. An OpenVMS RMS message has a facility number of 1. You cannot specify the FAO parameter count, new message options, and FAO parameter fields. The longword following the message identification field in the message vector will be interpreted as a standard value field (STV). |
| RMS status value | Longword containing an STV for use by an RMS message that has an associated STV value. The \$PUTMSG service uses the STV value as an \$FAO parameter or as another message identification, depending on the RMS message identified by the message identification field. If the RMS message does not have an associated STV, \$PUTMSG ignores the STV longword in the message descriptor. |

Message Descriptor for System Exception Messages



| Message Descriptor Field | Definition |
|--------------------------|--|
| Message code | Longword value that uniquely identifies the message. The facility number field in the message code identifies the facility associated with the message. A system exception message has a facility number of 0. |
| | You cannot specify the FAO parameter count and new message options fields. The longword or longwords following the message code field in the message vector will be interpreted as \$FAO parameters. |

On Alpha systems, 64-bit message vectors can be used for applications that require them. A 64-bit message vector begins with the same argument count longword as the 32-bit message vector. After the argument count longword is another longword containing the value SS\$_SIGNAL64, which signals that a 64-bit message vector follows. Subsequent message vector elements have a layout analogous to 32-bit message vectors but are 64-bits wide.

System Service Descriptions \$PUTMSG

For example, the following diagram depicts the format of a 32-bit message vector:

| 31 | 16 | 15 0 |) |
|----|--|--------|------|
| | Message options | 7 | : 0 |
| | SCA\$_O | PENERR | :4 |
| | Message options | 1 | : 8 |
| | Pointer to file specification string description | | : 12 |
| | RMS\$_FNF | | : 16 |
| | RMS status value | | : 20 |
| · | | | - |

ZK-8549A-GE

ZK-8550A-GE

The 64-bit version of that same message vector would have the following format:

| 63 | 32 31 | | _ | |
|----|--|-----------------|------|------|
| | SS\$_SIGNAL64 | Message options | 7 | : 0 |
| | SCA\$_OPENERR | | | : 8 |
| | MBZ | Message options | 1 | : 16 |
| | Pointer to file specification string description | | | : 24 |
| | RMS\$_FNF | | | : 32 |
| | RMS status value | | : 40 | |
| | | | | • |

The SPUTMSG service accepts either the 32-bit or the 64-bit form of the message vector on Alpha systems.

| OpenVMS usage: | procedure |
|----------------|------------------------------------|
| type: | procedure value |
| access: | call without stack unwinding |
| mechanism: | by 32- or 64-bit reference (Alpha) |
| | by 32-bit reference (VAX) |

User-supplied action routine to be executed during message processing. The **actrtn** argument is the 32- or 64-bit address (on Alpha systems) or the 32-bit address (on VAX systems) of this routine.

Note that the first argument passed to the action routine is the address of a character string descriptor pointing to the message text; the parameter specified by **actprm** is the second.

The action routine receives control after a message is formatted but before it is actually written to the user.

The completion code in general register R0 from the action routine indicates whether the message should be written. If the low-order bit of R0 is set (1), then the message will be written. If the low-order bit is cleared (0), then the message will not be written.

If you do not specify **actrtn** or specify it as 0 (the default), no action routine executes.

Because \$PUTMSG writes messages only to SYS\$ERROR and SYS\$OUTPUT, an action routine is useful when output must be directed to, for example, a file.

| facnam | |
|----------------|--|
| OpenVMS usage: | char_string |
| type: | character-coded text string |
| access: | read only |
| mechanism: | by 32- or 64-bit descriptor-fixed-length string descriptor |
| | (Alpha) |
| | by 32-bit descriptor-fixed-length string descriptor (VAX) |

Facility prefix to be used in the first or only message written by \$PUTMSG. The **facnam** argument is the 32- or 64-bit address (on Alpha systems) or the 32-bit address (on VAX systems) of a character string descriptor pointing to this facility prefix.

If you do not specify **facnam**, \$PUTMSG uses the default facility prefix associated with the message.

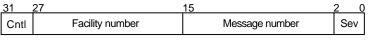
actprm

| OpenVMS usage: | user_arg |
|----------------|---------------------|
| type: | longword (unsigned) |
| access: | read only |
| mechanism: | by value |

Parameter to be passed to the action routine. The **actprm** argument is a longword value containing this parameter. If you do not specify **actprm**, no parameter is passed.

Description

In the operating system, a message is identified by a longword value, which is called the message code. To construct a message code, you specify values for its four fields, using the Message utility. The following diagram depicts the longword message code:



ZK–1722–GE

Thus, each message has a unique longword value associated with it: its message code. You can give this longword value a symbolic name using the Message utility. Such a symbolic name is called the message symbol.

The Message utility describes how to construct a message symbol according to the conventions for operating system messages. Basically, the message symbol has two parts: (1) a facility prefix, which is an abbreviation of the name of the facility with which the message is associated, and (2) a mnemonic name for the message text, which serves to hint at the nature of the message. These two parts are separated by an underscore character (_) in the case of a user-constructed message and by a dollar sign/underscore (\$) in the case of system messages.

The message components written by \$PUTMSG are derived both from the message code and from the message symbol. For additional information about both the message code and the message symbol, refer to the *OpenVMS Command Definition, Librarian, and Message Utilities Manual.*

The \$PUTMSG service writes the message components in the following format:

%FACILITY-L-IDENT, message text

| where: | | |
|---|--|--|
| % | Is the prefix used for the first message written. The hyphen (-) is the prefix used for the remaining messages. | |
| FACILITY | Is the facility prefix taken from the message symbol. This facility prefix can be overridden by a facility prefix specified in the facnam argument in the call to \$PUTMSG. | |
| L | Is the severity level indicator. The severity level indicator is taken from the message code. | |
| IDENT | Is a mnemonic name for the message text, taken from the message symbol. | |
| message text | Is the message text specified in the message source file. | |
| The SPLITMSC service does not check the length of the argument list and | | |

The \$PUTMSG service does not check the length of the argument list and therefore cannot return the SS\$_INSFARG (insufficient arguments) condition value. Be sure you specify the required number of arguments.

If an error occurs while \$PUTMSG calls the Formatted ASCII Output (\$FAO) service, \$FAO parameters specified in the message vector do not appear in the output.

You cannot call the \$PUTMSG service from kernel mode.

Required Access or Privileges

None

Required Quota

None

Related Services

\$ALLOC, \$ASSIGN, \$BRKTHRU, \$BRKTHRUW, \$CANCEL, \$CREMBX, \$DALLOC, \$DASSGN, \$DELMBX, \$DEVICE_SCAN, \$DISMOU, \$GETDVI, \$GETDVIW, \$GETMSG, \$GETQUI, \$GETQUIW, \$INIT_VOL, \$MOUNT, \$QIO, \$QIOW, \$SNDERR, \$SNDJBC, \$SNDJBCW, \$SNDOPR

Condition Values Returned

SS\$_NORMAL

The service completed successfully.

Example

\$QIO Queue I/O Request

Queues an I/O request to a channel associated with a device. This service completes asynchronously; for synchronous completion, use the Queue I/O Request and Wait (\$QIOW) service.

For additional information about system service completion, refer to the Synchronize (\$SYNCH) service.

On Alpha systems, this service accepts 64-bit addresses.

Format

SYS\$QIO [efn] ,chan ,func ,[iosb] ,[astadr] ,[astprm] ,[p1] ,[p2] ,[p3] ,[p4] ,[p5] ,[p6]

C Prototype

int sys\$qio (unsigned int efn, unsigned short int chan, unsigned int func, struct _iosb *iosb, void (*astadr)(__unknown_params), __int64 astprm, void *p1, __int64 p2, __int64 p3, __int64 p4, __int64 p5, __int64 p6);

Arguments

| efn | |
|----------------|---------------------|
| OpenVMS usage: | ef_number |
| type: | longword (unsigned) |
| access: | read only |
| mechanism: | by value |

Event flag that \$QIO is to set when the I/O operation completes. The **efn** argument is a longword value containing the number of the event flag; however, \$QIO uses only the low-order byte.

If you do not specify efn, event flag 0 is set.

When \$QIO begins execution, it clears the specified event flag or event flag 0 if **efn** was not specified.

The specified event flag is set if the service terminates without queuing an I/O request.

chan

| OpenVMS usage: | channel |
|----------------|---------------------|
| type: | longword (unsigned) |
| access: | read only |
| mechanism: | by value |

I/O channel assigned to the device to which the request is directed. The **chan** argument is a longword value containing the number of the I/O channel; however, \$QIO uses only the low-order word.

Specifying an invalid value for the **chan** argument will result in either SS\$_IVCHAN or SS\$_IVIDENT being returned.

| func | |
|----------------|---------------------|
| OpenVMS usage: | function_code |
| type: | longword (unsigned) |
| access: | read only |
| mechanism: | by value |

Device-specific function codes and function modifiers specifying the operation to be performed. The **func** argument is a longword containing the function code.

Each device has its own function codes and function modifiers. For complete information about the function codes and function modifiers that apply to the particular device to which the I/O operation is to be directed, refer to the *OpenVMS I/O User's Reference Manual*.

iosb

| OpenVMS usage: | io_status_block |
|----------------|------------------------------------|
| type: | quadword (unsigned) |
| access: | write only |
| mechanism: | by 32- or 64-bit reference (Alpha) |
| | by 32-bit reference (VAX) |

I/O status block to receive the final completion status of the I/O operation. The **iosb** argument is the address of the quadword I/O status block. The following diagram depicts the structure of the I/O status block.

| 31 | 15 0 |
|----------------|-----------------|
| Transfer count | Condition value |
| Device-speci | fic information |

ZK-1723-GE

The following table defines the I/O status block fields.

| Status Block Field | Definition |
|-----------------------------|---|
| Condition value | Word-length condition value that \$QIO returns when the I/O operation actually completes. |
| Transfer count | Number of bytes of data transferred in the I/O operation. For information about how specific devices handle this field of the I/O status block, refer to the <i>OpenVMS I/O User's Reference Manual</i> . |
| Device-specific information | Contents of this field vary depending on the specific device and on the specified function code. For information on how specific devices handle this field of the I/O status block, refer to the <i>OpenVMS I/O User's Reference Manual</i> . |

When \$QIO begins execution, it clears the quadword I/O status block if the **iosb** argument is specified.

Though this argument is optional, Compaq strongly recommends that you specify it, for the following reasons:

• If you are using an event flag to signal the completion of the service, you can test the I/O status block for a condition value to be sure that the event flag was not set by an event other than service completion.

- If you are using the \$SYNCH service to synchronize completion of the service, the I/O status block is a required argument for \$SYNCH.
- The condition value returned in R0 and the condition value returned in the I/O status block provide information about different aspects of the call to the \$QIO service. The condition value returned in R0 gives you information about the success or failure of the service call itself; the condition value returned in the I/O status block gives you information about the success or failure of the service operation. Therefore, to accurately assess the success or failure of the call to \$QIO, you must first check the condition value returned in R0. If R0 contains a successful value, then you must check the condition value in the I/O status block.

astadr

| OpenVMS usage: | ast_procedure |
|----------------|------------------------------------|
| type: | procedure value |
| access: | call without stack unwinding |
| mechanism: | by 32- or 64-bit reference (Alpha) |
| | by 32-bit reference (VAX) |

AST service routine to be executed when the I/O completes. The **astadr** argument is the address of the AST routine.

The AST routine executes at the access mode of the caller of \$QIO.

astprm

| OpenVMS usage: | user_arg |
|----------------|--|
| type: | quadword unsigned (Alpha); longword unsigned (VAX) |
| access: | read only |
| mechanism: | by 64-bit value (Alpha) |
| | by 32-bit value (VAX) |

AST parameter to be passed to the AST service routine. On Alpha systems, the **astprm** argument is a quadword value containing the AST parameter. On VAX systems, the **astprm** argument is a longword value containing the AST parameter.

p1 to p6

| OpenVMS usage: | varying_arg |
|----------------|--|
| type: | quadword (unsigned) (Alpha); longword unsigned (VAX) |
| access: | read only |
| mechanism: | by 32- or 64-bit reference or by 64-bit value depending on the |
| | I/O function (Alpha) |
| | by 32-bit reference or by 32-bit value depending on the I/O |
| | function (VAX) |
| | |

Optional device-specific and function-specific I/O request parameters. For example, the **p1** parameter usually specifies a buffer by reference. Other parameters, such as the buffer size, disk block number, or carriage control are often passed by value.

For more information about these parameters, see the *OpenVMS I/O User's Reference Manual.*

Description

The Queue I/O Request service operates only on assigned I/O channels and only from access modes that are equal to or more privileged than the access mode from which the original channel assignment was made.

The \$QIO service uses system dynamic memory to construct a database to queue the I/O request and might require additional memory depending on the queued device.

For \$QIO, you can synchronize completion (1) by specifying the **astadr** argument to have an AST routine execute when the I/O completes or (2) by calling the Synchronize (\$SYNCH) service to await completion of the I/O operation. The \$QIOW service completes synchronously, and it is the best choice when synchronous completion is required.

For information about how to use the \$QIO service for network operations, refer to the *DECnet for OpenVMS Networking Manual*.

Required Access or Privileges

LOG_IO or PHY_IO is required, depending upon the device type and the requested operation. DIAGNOSE is required to issue a \$QIO with an associated diagnostic buffer. In addition, read or write access is generally required for the device. For more information, refer to the *OpenVMS Guide to System Security*.

Required Quota

The \$QIO service uses the following quotas:

- The process's quota for buffered I/O limit (BIOLM) or direct I/O limit (DIOLM)
- The process's buffered I/O byte count (BYTLM) quota
- The process's AST limit (ASTLM) quota, if an AST service routine is specified

Related Services

\$ALLOC, \$ASSIGN, \$BRKTHRU, \$BRKTHRUW, \$CANCEL, \$CREMBX, \$DALLOC, \$DASSGN, \$DELMBX, \$DEVICE_SCAN, \$DISMOU, \$GETDVI, \$GETDVIW, \$GETMSG, \$GETQUI, \$GETQUIW, \$INIT_VOL, \$MOUNT, \$PUTMSG, \$QIOW, \$SNDERR, \$SNDJBC, \$SNDJBCW, \$SNDOPR, \$IO_ CLEANUP, \$IO_PERFORM, \$IO_SETUP

Condition Values Returned

| SS\$_NORMAL | The service completed successfully. The I/O request was successfully queued. |
|-----------------|---|
| SS\$_ABORT | A network logical link was broken. |
| SS\$_ACCVIO | Either the I/O status block cannot be written by the caller, or the parameters for device-dependent function codes are specified incorrectly. |
| SS\$_CONNECFAIL | The connection to a network object timed out or failed. |
| SS\$_DEVOFFLINE | The specified device is off line and not currently available for use. |

| SS\$_EXQUOTA | The process has (1) exceeded its AST limit (ASTLM) quota, (2) exceeded its buffered I/O byte count (BYTLM) quota, (3) exceeded its buffered I/O limit (BIOLM) quota, (4) exceeded its direct I/O limit (DIOLM) quota, or (5) requested a buffered I/O transfer smaller than the buffered byte count quota limit (BYTLM), but when added to other current buffer requests, the buffered I/O byte count quota was exceeded. |
|-----------------|---|
| SS\$_FILALRACC | A logical link is already accessed on the channel (that is, a previous connect on the channel). |
| SS\$_ILLEFC | You specified an illegal event flag number. |
| SS\$_INSFMEM | The system dynamic memory is insufficient for completing the service. |
| SS\$_INVLOGIN | The access control information was invalid at the remote node. |
| SS\$_IVCHAN | You specified an invalid channel number, that is, a channel number of 0, or you failed to specify a channel number. |
| SS\$_IVIDENT | You specified a channel number greater than the number of channels assigned for the process. |
| SS\$_IVDEVNAM | The NCB has an invalid format or content. |
| SS\$_LINKABORT | The network partner task aborted the logical link. |
| SS\$_LINKDISCON | The network partner task disconnected the logical link. |
| SS\$_LINKEXIT | The network partner task was started, but exited before confirming the logical link (that is, \$ASSIGN to SYS\$NET). |
| SS\$_NOLINKS | No logical links are available. The maximum number of logical links as set for the executor MAXIMUM LINKS parameter was exceeded. |
| SS\$_NOPRIV | The specified channel does not exist or was assigned from a more privileged access mode, or the process does not have the necessary privileges to perform the specified functions on the device associated with the specified channel. |
| SS\$_NOSUCHNODE | The specified node is unknown. |
| SS\$_NOSUCHOBJ | The network object number is unknown at the remote node; or for a TASK= connect, the named DCL command procedure file cannot be found at the remote node. |
| SS\$_NOSUCHUSER | The remote node could not recognize the login information supplied with the connection request. |

| SS\$_NOT64DEVFUNC | On Alpha systems, this fatal condition value is returned under the following circumstances: (1) The caller has specified a 64-bit virtual address in the P1 device dependent parameter but the device driver does not support 64-bit addresses with the requested I/O function. (2) The caller has specified a 64-bit address for a diagnostic buffer but the device driver does not support 64-bit addresses for diagnostic buffers. (3) Some device drivers might also return this condition value when 64-bit buffer addresses are passed using the P2 through P6 parameters and the driver does not support a 64-bit address with the requested I/O function. |
|-------------------|--|
| SS\$_PATHLOST | The path to the network partner task node was lost. |
| SS\$_PROTOCOL | A network protocol error occurred. This error is most likely due to a network software error. |
| SS\$_REJECT | The network object rejected the connection. |
| SS\$_REMRSRC | The link could not be established because system resources at the remote node were insufficient. |
| SS\$_SHUT | The local or remote node is no longer accepting connections. |
| SS\$_THIRDPARTY | The logical link was terminated by a third party (for example, the system manager). |
| SS\$_TOOMUCHDATA | The task specified too much optional or interrupt data. |
| SS\$_UNASEFC | The process is not associated with the cluster containing the specified event flag. |
| SS\$_UNREACHABLE | The remote node is currently unreachable. |
| | |

Condition Values Returned in the I/O Status Block

Device-specific condition values; the *OpenVMS I/O User's Reference Manual* lists these condition values for each device.

\$QIOW Queue I/O Request and Wait

The Queue I/O Request and Wait service queues an I/O request to a channel associated with a device.

The \$QIOW service completes synchronously; however, Digital recommends that you use an IOSB with this service to avoid premature completion.

For asynchronous completion, use the Queue I/O Request (\$QIO) service.

In all other respects, \$QIOW is identical to \$QIO. For more information about \$QIOW, refer to the description of \$QIO.

For additional information about system service completion, refer to the Synchronize (\$SYNCH) service.

On Alpha systems, this service accepts 64-bit addresses.

Format

SYS\$QIOW [efn] ,chan ,func ,[iosb] ,[astadr] ,[astprm] ,[p1] ,[p2] ,[p3] ,[p4] ,[p5] ,[p6]

C Prototype

int sys\$qiow

qiow (unsigned int efn, unsigned short int chan, unsigned int func, struct _iosb *iosb, void (*astadr)(__unknown_params), __int64 astprm, void *p1, __int64 p2, __int64 p3, __int64 p4, __int64 p5, __int64 p6);

\$READEF Read Event Flags

Returns the current status of all 32 event flags in a local or common event flag cluster and indicates whether the specified event flag is set or clear.

On Alpha systems, this service accepts 64-bit addresses.

Format

SYS\$READEF efn ,state

C Prototype

int sys\$readef (unsigned int efn, unsigned int *state);

Arguments

efn

| OpenVMS usage: | ef_number |
|----------------|---------------------|
| type: | longword (unsigned) |
| access: | read only |
| mechanism: | by value |

Number of any event flag in the cluster whose status is to be returned. The **efn** argument is a longword containing this number; however, SREADEF uses only the low-order byte. Specifying an event flag within a cluster requests that SREADEF return the status of all event flags in that cluster.

There are two local event flag clusters, which are local to the process: cluster 0 and cluster 1. Cluster 0 contains event flag numbers 0 to 31, and cluster 1 contains event flag numbers 32 to 63.

There are two common event flag clusters: cluster 2 and cluster 3. Cluster 2 contains event flag numbers 64 to 95, and cluster 3 contains event flag numbers 96 to 127.

state

| OpenVMS usage: | mask_longword |
|----------------|------------------------------------|
| type: | longword (unsigned) |
| access: | write only |
| mechanism: | by 32- or 64-bit reference (Alpha) |
| | by 32-bit reference (VAX) |

State of all event flags in the specified cluster. The **state** argument is the 32- or 64-bit address (on Alpha systems) or the 32-bit address (on VAX systems) of a longword into which \$READEF writes the state (set or clear) of the 32 event flags in the cluster.

Condition Values Returned

| SS\$_WASCLR | The service completed successfully. The specified event flag is clear. Note that this is also the same value as SS\$_NORMAL. |
|--------------|---|
| SS\$_WASSET | The service completed successfully. The specified event flag is set. Note that while the message id is the same as SS\$_ACCVIO, the severity bits are different. |
| SS\$_ACCVIO | The longword that is to receive the current state of all event flags in the cluster cannot be written by the caller. |
| SS\$_ILLEFC | You specified an illegal event flag number. |
| SS\$_UNASEFC | The process is not associated with the cluster containing the specified event flag. |

\$REGISTRY (Alpha Only) Interface to the OpenVMS Registry Database

Interface to the OpenVMS Registry database server.

The \$REGISTRY service allows you to query, update, and set keys, subkeys, and values in the OpenVMS Registry database.

The \$REGISTRY service supports both asynchronous and synchronous operations. For asynchronous completion, use the Registry (\$REGISTRY) system service.

For synchronous completion, use the Registry and Wait (\$REGISTRYW) system service. The \$REGISTRYW system service is identical to the \$REGISTRY system service, except that \$REGISTRYW returns to the caller after the system completes the requested operation. For additional information about system service completion, see the Synchronize (\$SYNCH) system service.

This system service is 64-bit compatible.

Format

SYS\$REGISTRY [efn] ,func ,0 ,itmlst ,[iosb or iosa_64] [,astadr or astadr_64] [,astprm or astprm_64] [,timeout]

C Prototype

int sys\$registry (unsigned int efn, unsigned int func, void *, void *itmlst, struct _iosb *iosb, ...);

Arguments

efn

| VMS Usage: | ef_number |
|------------|---------------------|
| type: | longword (unsigned) |
| access: | read only |
| mechanism: | by value |

Number of the event flag to be used by \$REGISTRY. If you do not specify the event flag, the system defaults to event flag 0. The event flag is initially cleared by \$REGISTRY and then set when the operation completes.

func

| VMS Usage: | function_code |
|------------|---------------------|
| type: | longword (unsigned) |
| access: | read only |
| mechanism: | by value |

Function code specifying the action that \$REGISTRY is to perform. The **func** argument is a longword containing this function code. The function code can contain function modifiers. For more information on function modifiers, see the **Function Modifiers** section.

A single call to \$REGISTRY can specify only one function code. All function codes require additional information to be passed in the call with the **itmlst** argument.

itmlstVMS Usage:32-bit item_list_3 or 64-bit item_list_64btype:longword (unsigned) for 32-bit; quadword (unsigned) for 64-bitaccess:read onlymechanism:by 32- or 64-bit reference

Item list supplying information that the system will use to perform the function specified by the **func** argument.

The **itmlst** argument is the address of the item list. The item list consists of one or more sets of item descriptors. Each descriptor is either an item_list_3 or item_list_64b format.

Some function codes allow you to specify multiple operations in a single call. In this case, you must place the REG\$_SEPARATOR item code between each set of item codes. Each request, separated by a REG\$_SEPARATOR item code, can contain the item codes in any order.

You can specify item codes as either input or output parameters. Input parameters modify functions, set context, or describe the information to be returned. Output parameters return the requested information.

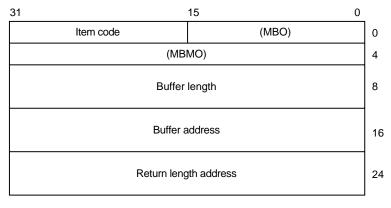
For item_list_3 lists, you must terminate the list with a longword of 0. For item_list_64b lists, you must terminate the list with a quadword of 0.

The following diagram shows the structure of an **item_list_3** descriptor:

| 31 | 15 0 | |
|-----------------------|---------------|--|
| Item code | Buffer length | |
| Buffer address | | |
| Return length address | | |

ZK-5186A-GE

The following diagram shows the structure of an item_list_64b descriptor:



ZK-8782A-GE

The following table defines the item descriptor fields:

System Service Descriptions \$REGISTRY (Alpha Only)

| Descriptor Field | Definition |
|-----------------------|---|
| Buffer length | A word that specifies the length of the buffer. The buffer either supplies information to be used by \$REGISTRY, or receives information from \$REGISTRY. The required length of the buffer varies, depending on the item code specified. Each item code description specifies the required length. |
| Item code | A word containing a symbolic code that describes the type of information currently in the buffer or that is returned in the buffer. The buffer address field points to the location of the buffer. |
| Buffer address | A longword that contains the address of the buffer that specifies or receives the information. |
| Return length address | A longword that contains the address of a word that specifies the actual length in bytes of the information returned by \$REGISTRY. The information resides in a buffer identified by the buffer address field. The field applies to output item list entries only, and must be 0 (zero) for input entries. If the return length address is 0, it is ignored. |

iosb or iosa_64

| OpenVMS usage: | status_block |
|----------------|--------------|
| type: | buffer |
| access: | write only |
| mechanism: | by reference |

Status block to receive the final completion status and information of the \$REGISTRY operation.

If multiple operations are requested for a function code, the value returned in **iosb** is either SS\$_NORMAL or SS\$_REGERROR.

A more specific return status for each operation is returned in the REG\$_ RETURNSTATUS item code (if specified).

The **iosb** argument is the address of the \$REGISTRY status block:

| 31 | 15 | 0 |
|----|----------|-------------|
| | Status | |
| | Reserved | |
| | | VM-0226A-AI |

When \$REGISTRY begins execution, it clears the quadword I/O status block if you specify the **iosb** argument.

Although the **iosb** argument is optional, Compaq strongly recommends that you specify it for the following reasons:

- If you are using an event flag to signal the completion of the service, you can test the I/O status block for a condition value to be sure that the event flag was not set by an event other than service completion.
- If you are using the \$SYNCH system service to synchronize completion of the service, the I/O status block is a required argument for \$SYNCH.

The condition value returned in R0 and the condition value returned in the I/O status block provide information about different aspects of the call to the \$REGISTRY service. The condition value returned in R0 provides information about the success or failure of the service call itself; the condition value returned in the I/O status block provides information about the success or failure of the service operation.

To assess the success or failure of the call to \$REGISTRY accurately, you must first check the condition value returned in R0. If R0 contains a successful value, you must check the condition value in the I/O status block.

| Descriptor Field | Definition |
|------------------|---|
| Status | A longword specifying the final status of the \$REGISTRY service. If you request multiple operations for a function code, the system returns either SS\$_ NORMAL or SS\$_REGERROR to iosb . This field is set to 0 (zero) when the operation begins. |
| Reserved | A reserved longword. |

The following table defines the item descriptor fields:

astadr or astadr_64

| OpenVMS usage: | ast_procedure |
|----------------|------------------------------|
| type: | procedure value |
| access: | call without stack unwinding |
| mechanism: | by reference |

AST service routine to be executed when \$REGISTRY completes. The **astadr** argument is the address of this routine. If you specify **astadr**, the AST routine executes at the same access mode as the caller of the \$REGISTRY service.

If the \$REGISTRY service is not called successfully (that is, if it returns an error immediately), the AST routine is not executed.

astprm or astprm_64

VMS Usage:user_argtype:longword (unsigned)access:read onlymechanism:by value

AST parameter to be passed to the AST service routine specified by the **astadr** argument. The **astprm** argument specifies this longword parameter.

timeout

| VMS Usage: | longword_unsigned |
|------------|---------------------|
| type: | longword (unsigned) |
| access: | read only |
| mechanism: | by value |

Timeout value specifies the number of seconds allotted to \$REGISTRY to perform the request. If the Registry server does not complete the request within the time you allot, \$REGISTRY returns REG-F-NORESPONSE.

Function Codes

Table SYS2–4 provides a summary of valid function codes, a brief description of their function, and the OpenVMS Registry rights identifier required to perform the function.

You can find a detailed description of each item code in the Item Codes section.

The OpenVMS Registry identifier is required only if you do not provide a valid NT access token and you do not have the SYSPRV privilege. If you have a granted REG\$UPDATE identifier, you can perform all the functions in Table SYS2–4.

| Function Code | Identifier | Description |
|-------------------------------------|--------------------|---|
| REG\$FC_CLOSE_KEY | REG\$LOOKUP | Closes an open key or subkey. |
| REG\$FC_CREATE_KEY | REG\$UPDATE | Creates (and opens) a subkey. |
| REG\$FC_DELETE_KEY | REG\$UPDATE | Removes a subkey from a key. |
| REG\$FC_DELETE_VALUE | REG\$UPDATE | Removes a value from a key. |
| REG\$FC_ENUM_KEY | REG\$LOOKUP | Lists (enumerates) the subkeys of a key. |
| REG\$FC_ENUM_VALUE | REG\$LOOKUP | Lists (enumerates) the values of a key. |
| REG\$FC_FLUSH_KEY | REG\$UPDATE | Ensures that all information for the key is backed to disk. |
| REG\$FC_MODIFY_KEY | REG\$UPDATE | Modifies a key. |
| REG\$FC_MODIFY_TREE_KEY | REG\$UPDATE | Modifies a key and all its subkeys. |
| REG\$FC_NOTIFY_CHANGE_KEY_ VALUE | REG\$UPDATE | Notifies when a key or value has changed. |
| REG\$FC_OPEN_KEY | REG\$LOOKUP | Opens a key or subkey. |
| REG\$FC_QUERY_KEY | REG\$LOOKUP | Fetches information about a key. |
| REG\$FC_QUERY_VALUE | REG\$LOOKUP | Fetches information about a value. |
| REG\$FC_SEARCH_TREE_DATA | REG\$LOOKUP | Searches the value data of key and its subkeys. |
| REG\$FC_SEARCH_TREE_KEY | REG\$LOOKUP | Searches the names of a key and its subkeys. |
| REG\$FC_SEARCH_TREE_VALUE | REG\$LOOKUP | Searches the values of a key and its subkeys. |
| REG\$FC_SET_VALUE | REG\$UPDATE | Changes the data associated with a value name. |

Table SYS2–4 Valid Function Codes

REG\$FC_CLOSE_KEY

This request releases the open resources of the specified key. If REG\$_KEYID indicates a predefined key, the system ignores the action and returns success.

| Item Code | Required | Parameter Type |
|-------------|----------|----------------|
| REG\$_KEYID | Yes | Input |

System Service Descriptions \$REGISTRY (Alpha Only)

| Item Code | Required | Parameter Type |
|--------------------|----------|----------------|
| REG\$_RETURNSTATUS | No | Output |

REG\$FC_CREATE_KEY

If the key does not exist, this request creates a new subkey under the key specified by REG\$_KEYID. If the key does exist, the system does not modify it.

If you specify the REG\$_KEYRESULT item code, the system opens the specified subkey.

The system returns the result in the REG\$_DISPOSITION item code buffer.

Using this function code, you can group multiple requests into a single call to the \$REGISTRY service. To use the multiple-request feature, you must use the REG\$_SEPARATOR item code to indicate the end of the set of item codes for the current request and that there is another request to process.

To set a value for a key, call the \$REGISTRY service with the REG\$FC_SET_ VALUE function code.

Specify the item codes as follows:

| Item Code | Required | Parameter Type |
|---------------------------|----------|--|
| REG\$_CACHEACTION | No | Input |
| REG\$_CLASSNAME | No | Input (Pointer to Unicode string. Unicode character is 4 bytes long.) |
| REG \$_DISPOSITION | No | Output |
| REG\$_KEYID | Yes | Input |
| REG\$_KEYRESULT | No | Output |
| REG\$_LINKPATH | No | Input (Pointer to Unicode string. Unicode character is 4 bytes long.) |
| REG\$_LINKTYPE | No | Input |
| REG\$_RETURNSTATUS | No | Output |
| REG\$_SECACCESS | No | Input |
| REG\$_ SECURITYPOLICY | No | Input |
| REG\$_SEPARATOR | No | n/a |
| REG\$_SUBKEYNAME | Yes | Input (Pointer to Unicode string. Unicode character is 4 bytes long.) |
| REG\$_VOLATILE | No | Input |

If you specify the REG\$_LINKPATH item code, it must point to a key path already defined in the OpenVMS Registry; otherwise the system returns the REG\$_INVALIDPATH error.

____ Note __

If you do not specify the REG\$_CACHEACTION item code, the new key is created with the same cache action value as the parent key. The same rule applies to the REG\$_VOLATILE and REG\$_SECURITYPOLICY item codes.

REG\$FC_DELETE_KEY

This request removes the specified subkey and its values from the OpenVMS Registry database. If the specified key has subkeys, the key is not deleted. You must delete the subkeys first.

Using this function code, you can group multiple requests into a single call to the \$REGISTRY service. If you use this multiple-request feature, use the REG\$_ SEPARATOR item code to indicate the end of the set of item codes for the current request and that there is another request to process.

Specify the item codes as follows:

| Item Code | Required | Parameter Type |
|--------------------|----------|--|
| REG\$_KEYID | Yes | Input |
| REG\$_KEYPATH | No | Input (Pointer to Unicode string. Unicode character is 4 bytes long.) |
| REG\$_RETURNSTATUS | No | Output |
| REG\$_SEPARATOR | No | n/a |
| REG\$_SUBKEYNAME | Yes | Input (Pointer to Unicode string. Unicode character is 4 bytes long.) |

REG\$FC_DELETE_VALUE

This request deletes the specified value from the key.

Using this function code, you can group multiple requests into a single call to the \$REGISTRY service. If you use this multiple-request feature, use the REG\$_ SEPARATOR item code to indicate the end of the set of item codes for the current request and that there is another request to process.

Specify the item codes as follows:

| Item Code | Required | Parameter Type |
|--------------------|----------|--|
| REG\$_KEYID | Yes | Input |
| REG\$_KEYPATH | No | Input (Pointer to Unicode string. Unicode character is 4 bytes long.) |
| REG\$_RETURNSTATUS | No | Output |
| REG\$_SEPARATOR | No | n/a |
| REG\$_VALUENAME | Yes | Input |

REG\$FC_ENUM_KEY

This request retrieves information about one subkey of the key. You identify the subkey in the REG\$_SUBKEYINDEX item code.

To enumerate all the key's subkeys, the application must call the \$REGISTRY service repeatedly using the REG\$FC_ENUM_KEY function code. Begin with a REG\$_SUBKEYINDEX of zero, then increment the count until the request returns a REG\$_NOMOREITEMS error.

System Service Descriptions \$REGISTRY (Alpha Only)

| Item Code | Required | Parameter Type |
|--------------------------|----------|---|
| REG\$_CACHEACTION | No | Output |
| REG\$_CLASSNAME | No | Output (Pointer to Unicode string. Unicode character is 4 bytes long.) |
| REG\$_KEYID | Yes | Input |
| REG\$_KEYPATH | No | Input (Pointer to Unicode string. Unicode character is 4 bytes long.) |
| REG\$_LASTWRITE | No | Output |
| REG\$_LINKCOUNT | No | Output |
| REG\$_LINKPATH | No | Output (Pointer to Unicode string. Unicode character is 4 bytes long.) |
| REG\$_LINKTYPE | No | Output |
| REG\$_RETURNSTATUS | No | Output |
| REG\$_ SECURITYPOLICY | No | Output |
| REG\$_SUBKEYINDEX | Yes | Input |
| REG\$_SUBKEYNAME | No | Output (Pointer to Unicode string. Unicode character is 4 bytes long.) |
| REG\$_VOLATILE | No | Output |

REG\$FC_ENUM_VALUE

This request retrieves information about a value of the specified key identifier. The value to retrieve is identified in the REG\$_VALUEINDEX item code.

To enumerate all a key's values, the application must call the \$REGISTRY service repeatedly using the REG\$FC_ENUM_VALUE function code. Begin with a REG\$_VALUEINDEX of zero, then increment the count until the request returns a REG\$_NOMOREITEMS error.

Specify the item codes as follows:

| Item Code | Required | Parameter Type |
|--------------------|----------|--|
| REG\$_DATAFLAGS | No | Output |
| REG\$_DATATYPE | No | Output |
| REG\$_KEYID | Yes | Input |
| REG\$_KEYPATH | No | Input (Pointer to Unicode string. Unicode character is 4 bytes long.) |
| REG\$_RETURNSTATUS | No | Output |
| REG\$_VALUEDATA | No | Output |
| REG\$_VALUEINDEX | Yes | Input |
| REG\$_VALUENAME | No | Output |
| REG\$_VOLATILE | No | Output |

REG\$FC_FLUSH_KEY

This request writes all the information about a specified key to disk.

This request returns only after the operation is complete and all attributes of the key have been written to the OpenVMS Registry database.

Specify the item codes as follows:

| Item Code | Required | Parameter Type |
|--------------------|----------|--|
| REG\$_KEYID | Yes | Input |
| REG\$_KEYPATH | No | Input (Pointer to Unicode string. Unicode character is 4 bytes long.) |
| REG\$_RETURNSTATUS | No | Output |

REG\$FC_MODIFY_KEY

This request modifies a specified key's attributes.

Specify the item codes as follows:

| Item Code | Required | Parameter Type |
|--------------------------|----------|--|
| REG\$_CACHEACTION | No | Input |
| REG\$_CLASSNAME | No | Input (Pointer to Unicode string. Unicode character is 4 bytes long.) |
| REG\$_KEYID | Yes | Input |
| REG\$_KEYPATH | No | Input (Pointer to Unicode string. Unicode character is 4 bytes long.) |
| REG\$_LINKPATH | No | Input (Pointer to Unicode string. Unicode character is 4 bytes long.) |
| REG\$_LINKTYPE | No | Input |
| REG\$_NEWNAME | No | Input |
| REG\$_RETURNSTATUS | No | Output |
| REG\$_ SECURITYPOLICY | No | Input |

To remove the link from the specified key, enter a REG\$_LINKPATH item code with an address of zero. You cannot add a link to a key that has either values or subkeys (or both).

REG\$FC_MODIFY_TREE_KEY

This request modifies a specified key and all its subkey attributes. No link will be followed or modified.

| Item Code | Required | Parameter Type |
|--------------------|----------|--|
| REG\$_CACHEACTION | No | Input |
| REG\$_CLASSNAME | No | Input (Pointer to Unicode string. Unicode character is 4 bytes long.) |
| REG\$_KEYID | Yes | Input |
| REG\$_KEYPATH | No | Input (Pointer to Unicode string. Unicode character is 4 bytes long.) |
| REG\$_RETURNSTATUS | No | Output |

System Service Descriptions \$REGISTRY (Alpha Only)

| Item Code | Required | Parameter Type |
|--------------------------|----------|----------------|
| REG\$_ SECURITYPOLICY | No | Input |

REG\$FC_NOTIFY_CHANGE_KEY_VALUE

This request notifies the calling process when a specified key or any of its subkeys has changed. That is, the requested function waits for the specified condition before returning.

Specify the item codes as follows:

| Item Code | Required | Parameter Type |
|--------------------|----------|--|
| REG\$_FLAGSUBKEY | Yes | Input |
| REG\$_KEYID | Yes | Input |
| REG\$_KEYPATH | No | Input (Pointer to Unicode string. Unicode character is 4 bytes long.) |
| REG\$_NOTIFYFILTER | Yes | Input |
| REG\$_RETURNSTATUS | No | Output |

REG\$FC_OPEN_KEY

This request opens the specified key. If you do not specify a subkey, the system opens the key specified in REG\$_KEYID.

If REG\$_KEYID specifies a key other than a predefined key, the system opens the key again (duplicates the key).

Specify the item codes as follows:

| Item Code | Required | Parameter Type |
|--------------------|----------|--|
| REG\$_KEYID | Yes | Input |
| REG\$_KEYRESULT | Yes | Output |
| REG\$_KEYPATH | No | Input (Pointer to Unicode string. Unicode character is 4 bytes long.) |
| REG\$_RETURNSTATUS | No | Output |
| REG\$_SECACCESS | Yes | Input |
| REG\$_SUBKEYNAME | No | Input (Pointer to Unicode string. Unicode character is 4 bytes long.) |

REG\$FC_QUERY_KEY

This request retrieves attributes about a specified key.

| Item Code | Required | Parameter Type |
|-------------------|----------|---|
| REG\$_CACHEACTION | No | Output |
| REG\$_CLASSNAME | No | Output (Pointer to Unicode string. Unicode character is 4 bytes long.) |

| Item Code | Required | Parameter Type |
|--------------------------|----------|---|
| REG\$_CLASSNAMEMAX | No | Output |
| REG\$_KEYID | Yes | Input |
| REG\$_KEYPATH | No | Input (Pointer to Unicode string. Unicode character is 4 bytes long.) |
| REG\$_LASTWRITE | No | Output |
| REG\$_LINKCOUNT | No | Output |
| REG\$_LINKPATH | No | Output (Pointer to Unicode string. Unicode character is 4 bytes long.) |
| REG\$_LINKTYPE | No | Output |
| REG\$_RETURNSTATUS | No | Output |
| REG\$_ SECURITYPOLICY | No | Output |
| REG\$_ SUBKEYNAMEMAX | No | Output |
| REG\$_ SUBKEYSNUMBER | Yes | Output |
| REG\$_VALUEDATAMAX | No | Output |
| REG\$_VALUENAMEMAX | No | Output |
| REG\$_VALUENUMBER | No | Output |
| REG\$_VOLATILE | No | Output |

REG\$FC_QUERY_VALUE

This request retrieves the type, data flags, and data for the specified value name.

Using this function code, you can group multiple requests into a single call to the \$REGISTRY service.

If you use this multiple-request feature, use the REG\$_SEPARATOR item code to indicate the end of the set of item codes for the current request and that there is another request to process.

| Item Code | Required | Parameter Type |
|--------------------|----------|---|
| REG\$_DATAFLAGS | No | Output |
| REG\$_DATATYPE | No | Output |
| REG\$_KEYPATH | No | Input (Pointer to Unicode string. Unicode character is 4 bytes long.) |
| REG\$_KEYID | Yes | Input |
| REG\$_LINKCOUNT | No | Output |
| REG\$_LINKPATH | No | Output (Pointer to Unicode string. Unicode character is 4 bytes long.) |
| REG\$_LINKTYPE | No | Output |
| REG\$_RETURNSTATUS | No | Output |
| REG\$_SEPARATOR | No | n/a |

| Item Code | Required | Parameter Type |
|-----------------|----------|----------------|
| REG\$_VALUEDATA | No | Output |
| REG\$_VALUENAME | Yes | Input |
| REG\$_VOLATILE | No | Output |

REG\$FC_SEARCH_TREE_DATA

This request scans a specified key and all its descendants for a match with a specified set of data information.

The set of data information can be either the REG\$_DATAFLAGS item code, or the pair REG\$_DATATYPE and REG\$_VALUEDATA item codes, or all three item codes.

The REG\$_FLAGOPCODE item code specifies how the REG\$_DATAFLAGS item code should be matched against the database. (See the item codes description for more information about the REG\$_FLAGOPCODE item code.)

Every time the system finds a match, it appends the path name relative to the specified key to the REG\$_PATHBUFFER item code. A Unicode null character is used to separate the value path names.

If the buffer supplied by the application is not big enough to hold all the value path names found, the system returns the SS\$_BUFFEROVF error message in the **iosb** argument, and the length required to complete the operation successfully is returned in the REG\$_REQLENGTH item (if specified).

Use the ellipsis (...) wildcard to match zero or more subkeys in the REG\$_KEYPATH item code.

(For example, Hardware\...\disks finds all the paths that start with the Hardware subkey and end with the disk subkey, with zero or more subkeys in between.)

Use the asterisk (*) wildcard to match an entire subkey or a portion of a subkey in the REG\$_KEYPATH item code.

Use the percent (%) wildcard to match one character in a key name in the REG\$_KEYPATH item code.

| Item Code | Required | Parameter Type |
|--------------------|----------|--|
| REG\$_DATAFLAGS | No | Input |
| REG\$_DATATYPE | No | Input |
| REG\$_FLAGOPCODE | No | Input |
| REG\$_KEYPATH | No | Input (Pointer to Unicode string. Unicode character is 4 bytes long.) |
| REG\$_KEYID | Yes | Input |
| REG\$_PATHBUFFER | Yes | Output |
| REG\$_REQLENGTH | No | Output |
| REG\$_RETURNSTATUS | No | Output |
| REG\$_VALUEDATA | No | Input |

REG\$FC_SEARCH_TREE_KEY

This request scans a specified key and all its descendants for a specified key path.

For this function code, a valid key path is a Unicode string that can include the ellipsis (...), asterisk (*), or percent (%) wildcard character, but that cannot start with the backslash character (\backslash).

Use the ellipsis (...) wildcard to match zero or more subkeys in the REG§_ KEYPATH item code. (For example, <code>Hardware\...\disks</code> finds all the paths that start with the <code>Hardware</code> subkey and end with the <code>disk</code> subkey, with zero or more subkeys in between.)

Use the asterisk (*) wildcard to match an entire subkey or a portion of a subkey in the REG\$_KEYPATH item code.

Use the percent (%) wildcard to match one character in a key name in the REG\$_KEYPATH item code.

An example of a valid key path is as follows:

hardware\system*\disk%%

Every time the system finds a match, the system appends its path name relative to the specified key identifier to the REG\$_PATHBUFFER item code. A Unicode null character (4 bytes) separates the subkey path names.

If the buffer supplied by the application is not big enough to contain all the subkey path names found, the system returns the SS\$_BUFFEROVF error message in the **iosb** argument, and the system returns the required length to complete the operation successfully in the REG\$_REQLENGTH item (if specified).

| Item Code | Required | Parameter Type |
|--------------------|----------|--|
| REG\$_KEYID | Yes | Input |
| REG\$_KEYPATH | No | Input (Pointer to Unicode string. Unicode character is 4 bytes long.) |
| REG\$_PATHBUFFER | Yes | Output |
| REG\$_REQLENGTH | No | Output |
| REG\$_RETURNSTATUS | No | Output |

Specify the item codes as follows:

REG\$FC_SEARCH_TREE_VALUE

This request scans a specified key and all its descendants for a specified value name.

For this function code a valid key name is a Unicode string that can include the ellipsis (...), asterisk (*), or percent (%) wildcard character, but cannot start with the backslash character ($\$).

Use the ellipsis (...) wildcard to match zero or more subkeys in the REGS_ KEYPATH item code. (For example, Hardware\...\disks finds all the paths that start with the Hardware subkey and end with the disk subkey, with zero or more subkeys in between.)

Use the asterisk (*) wildcard to match an entire subkey or a portion of a subkey in the REG\$_KEYPATH item code.

Use the percent (%) wildcard to match one character in a key name in the REG\$_KEYPATH item code.

An example of a valid key path is as follows:

 $hardware \system \...$

For this function code, a valid name is a Unicode string that can include the asterisk (*) and percent (%) wildcard characters.

Every time the system finds a match, the system appends its path name relative to the specified key identifier to the REG\$_PATHBUFFER item code. A Unicode null character (4 bytes) separates the subkey path names.

If the buffer supplied by the application is not big enough to contain all the subkey path names found, the system returns the SS\$_BUFFEROVF error message in the **iosb** argument, and the system returns the required length to complete the operation successfully in the REG\$_REQLENGTH item (if specified).

Specify the item codes as follows:

| Item Code | Required | Parameter Type |
|-------------------|----------|--|
| REG\$_KEYPATH | No | Input (Pointer to Unicode string. Unicode character is 4 bytes long.) |
| REG\$_KEYID | Yes | Input |
| REG\$_PATHBUFFER | Yes | Output |
| REG\$_REQLENGTH | No | Output |
| REG§_RETURNSTATUS | No | Output |
| REG\$_VALUENAME | Yes | Input |

REG\$FC_SET_VALUE

This request sets value and type information for a specified key.

Using this function code, you can group multiple requests into a single call to the \$REGISTRY service.

If you use this multiple-request feature, use the REG\$_SEPARATOR item code to indicate the end of the set of item codes for the current request and that there is another request to process.

When a value is set to a link, the system validates the link unless you specify the REG\$M_IGNORE_LINKS function code modifier.

Specify the item codes as follows:

| Item Code | Required | Parameter Type |
|--------------------|----------|--|
| REG\$_DATAFLAGS | No | Input |
| REG\$_DATATYPE | No | Input |
| REG\$_KEYID | Yes | Input |
| REG\$_KEYPATH | No | Input (Pointer to Unicode string. Unicode character is 4 bytes long.) |
| REG\$_LINKPATH | No | Input (Pointer to Unicode string. Unicode character is 4 bytes long.) |
| REG\$_LINKTYPE | No | Input |
| REG\$_RETURNSTATUS | No | Output |

| Item Code | Required | Parameter Type |
|-----------------|----------|----------------|
| REG\$_SEPARATOR | No | n/a |
| REG\$_VALUEDATA | No | Input |
| REG\$_VALUENAME | No | Input |

Item Codes

Table SYS2–5 provides a summary of item codes that are valid as an item descriptor in the **itmlst** argument. The table lists the item codes, input/output usage, and data types.

Complete descriptions of each item code are provided in the sections that follow this table.

| Item Code | Input/Output | Data Type |
|--------------------|---------------|---|
| REG\$_CACHEACTION | Input, output | Longword |
| REG\$_CLASSNAME | Input, output | (Pointer to Unicode string. Unicode character is 4 bytes long.) |
| REG\$_CLASSNAMEMAX | Output | Longword |
| REG\$_DATAFLAGS | Input, output | Quadword |
| REG\$_DATATYPE | Input, output | Longword |
| REG\$_DISPOSITION | Output | Longword |
| REG\$_FLAGOPCODE | Input | Longword |
| REG\$_FLAGSUBKEY | Input | Longword |
| REG\$_KEYID | Input, output | Longword |
| REG\$_KEYPATH | Input | (Pointer to Unicode string. Unicode character is 4 bytes long.) |
| REG\$_KEYRESULT | Output | Longword |
| REG\$_LASTWRITE | Output | Quadword |
| REG\$_LINKCOUNT | Output | Longword |
| REG\$_LINKPATH | Input, output | (Pointer to Unicode string. Unicode character is 4 bytes long.) |
| REG\$_LINKTYPE | Input, output | Longword |
| REG\$_NEWNAME | Input | Unicode string |
| REG\$_NOTIFYFILTER | Input | Longword |
| REG\$_PATHBUFFER | Output | Buffer |
| REG\$_REQLENGTH | Output | Longword |
| REG\$_RETURNSTATUS | Output | Longword |
| REG\$_SECACCESS | Input | Longword |

Table SYS2–5 Item Code Summary

(continued on next page)

System Service Descriptions \$REGISTRY (Alpha Only)

| Item Code | Input/Output | Data Type |
|---------------------|---------------|---|
| REG§_SECURITYPOLICY | Input, output | Longword |
| REG\$_SEPARATOR | n/a | None |
| REG\$_SUBKEYINDEX | Input | Longword |
| REG\$_SUBKEYNAME | Input, output | (Pointer to Unicode string. Unicode character is 4 bytes long.) |
| REG\$_SUBKEYNAMEMAX | Output | Longword |
| REG\$_SUBKEYSNUMBER | Output | Longword |
| REG\$_VALUEDATA | Input, output | Buffer |
| REG\$_VALUEDATAMAX | Output | Longword |
| REG\$_VALUEINDEX | Input | Longword |
| REG\$_VALUENAME | Input, output | Unicode string |
| REG\$_VALUENAMEMAX | Output | Longword |
| REG\$_VALUENUMBER | Output | Longword |
| REG\$_VOLATILE | Input, output | Longword |

Table SYS2–5 (Cont.) Item Code Summary

REG\$_CACHEACTION

The REG\$_CACHEACTION item code is an input item code. It is a longword flag that specifies whether the information on a specified object should be written to disk immediately. It takes one of the following values:

| Cache Value | Description |
|--------------------|--|
| REG\$K_WRITEBEHIND | Write information about the specified object written to disk at a later time (default). |
| REG\$K_WRITETHRU | Write information about the specified object to disk immediately. |

__ Note _

If you do not specify this item code, the value or key inherits its value from the parent object. By default, the entry points (REG\$_HKEY_ CLASSES_ROOT, REG\$_HKEY_LOCAL_MACHINE, and REG\$_HKEY_ USERS) are set with a value equal to that of REG\$K_WRITEBEHIND.

REG\$_CLASSNAME

The REG\$_CLASSNAME item code is, depending on the function code, either an input or output item code.

The class name is an information field for a key. The type of an object is an example of a class name. It can be composed of any string of Unicode characters. A Unicode character is 4 bytes long.

REG\$_CLASSNAMEMAX

The REG\$_CLASSNAMEMAX item code is an output item code. It receives the length, in bytes, of the longest string specifying a subkey class name.

REG\$_DATAFLAGS

Depending on the function code, the REG\$_DATAFLAGS item code is either an input or output item code. It is a 64-bit application-dependent value data flag.

REG\$_DATATYPE

Depending on the function code, the REG\$_DATATYPE item code is either an input or output item code.

It is a longword that either specifies the type of information to be stored as a value data or receives the type of information of a specified value data component.

It takes one of the following values:

| Type code | Description |
|------------------|---|
| REG\$K_BINARY | Binary data |
| REG\$K_DWORD | A 32-bit number |
| REG\$K_EXPAND_SZ | A string of Unicode characters |
| REG\$K_MULTI_SZ | A concatenated array of REG\$K_SZ strings |
| REG\$K_NONE | No defined value type (default) |
| REG\$K_QWORD | A 64-bit number |
| REG\$K_SZ | A null-terminated Unicode string |

Note ____

The difference between REG\$K_EXPAND_SZ and REG\$K_SZ:

A string is a set of characters usually in human-readable form. Many value entries in the OpenVMS Registry are written using a **string** (REG_SZ) or an **expandable string** (REG_EXPAND_SZ) format.

An expandable string is usually human-readable text, but it can also include a variable that will be replaced when the string is called by an application.

For example, on a Windows NT system, in the value entry %SystemRoot%\System32\Bootok.exe, %SystemRoot% is the expandable portion of the variable. This part is replaced with the actual location of the directory that contains the Windows NT system files.

REG\$ DISPOSITION

The REG\$_DISPOSITION item code is an output item code. It is a longword and takes one of the following values:

| Disposition value | Description |
|------------------------|--|
| REG\$K_CREATENEWKEY | The key did not exist and was created. |
| REG\$K_OPENEXISTINGKEY | The key existed and was opened. |

REG\$_FLAGOPCODE

The REG\$_FLAGOPCODE item code is an input item code. It is a longword flag that indicates how the REG\$_DATAFLAGS input item code should be matched against the data flags field in the OpenVMS Registry database. It takes one of the following values:

| Operator code options | Description |
|-----------------------|--|
| REG\$K_ANY | The data field in the OpenVMS Registry database must contain at least one of the flags in the REG\$_ DATAFLAGS input item code. |
| REG\$K_ EXACTMATCH | The REG\$_DATAFLAGS input item code must match exactly the data flags field in the OpenVMS Registry database. |
| REG\$K_EXCLUDE | The data flags field in the OpenVMS Registry database must <i>not</i> contain the flags in the REG\$_DATAFLAGS input item code. |
| REG\$K_INCLUDE | The data flags field in the OpenVMS Registry database must contain, at a minimum, the flags in the REG\$_ DATAFLAGS input item code. |
| REG\$K_NOTANY | The data field in the OpenVMS Registry database must <i>not</i> contain any of the flags in the REG\$_DATAFLAGS input item code. |

REG\$_FLAGSUBKEY

The REG\$_FLAGSUBKEY item code is an input item code. It is a longword Boolean field that indicates the following:

- If set to 1, report changes in a specified key and any of its subkeys.
- If set to 0, report changes to a specified key only.

REG\$_KEYID

The REG\$_KEYID item code is an input item code. It is a longword that contains the key identifier.

REG\$_KEYRESULT

The REG\$_KEYRESULT item code is an output item code. It is a longword that receives a key identifier. The key identifier can be passed to other Registry calls using the REG\$_KEYID item code.

REG\$_KEYPATH

The REG\$_KEYPATH item code is an input item code. It is a string of Unicode characters that specifies a key path. A Unicode character is 4 bytes long.

REG\$_LASTWRITE

The REG\$_LASTWRITE item code is an output item code. It is a quadword representation of absolute time that receives the time a specified key was last written to (including changes to its values).

REG\$_LINKCOUNT

The REG\$_LINKCOUNT item code is an output item code. It is longword count of the number of symbolic links that refer to the item.

REG\$_LINKPATH

The REG\$_LINKPATH item code is, depending on the function code, either an input or an output item code. It is a string of Unicode characters that specifies the key path to which a specified key is linked. A Unicode character is 4 bytes long.

REG\$_LINKTYPE

The REG\$_LINKTYPE item code is, depending on the function code, either an input or an output item code. It is longword type that indicates the link type.

| Link Type | Description |
|---------------------|-------------------------|
| REG\$K_NONE | No link (default) |
| REG\$K_SYMBOLICLINK | Symbolic (logical) link |

REG\$_NEWNAME

The REG\$_NEWNAME item code is a string of Unicode characters that specifies the new name of the key.

REG\$_NOTIFYFILTER

The REG\$_NOTIFYFILTER item code is an input item code. It is a longword mask that specifies which changes to the specified key and its subkeys and values to report. It takes any combination of the following values:

| Value | Description |
|-----------------------------|--|
| REG\$M_ CHANGEATTRIBUTES | An attribute change of the specified key or its subkeys. |
| REG\$M_CHANGELASTSET | Changes to the last write time of the specified key or its subkeys. |
| REG\$M_CHANGENAME | A key name change, including creation and deletion, of the specified key or its subkeys. |

Note ____

The system report changes to subkeys of the specified key only if the REG\$_FLAGSUBKEY item code is set to 1.

REG\$_PATHBUFFER

The REG\$_PATHBUFFER item code is an output item code. It is a buffer that receives a set of either key paths or value paths, separated by a null Unicode character (4 bytes long). (The third longword of the item descriptor contains the number of bytes written to the buffer.)

REG\$_**REQLENGTH**

The REG\$_REQLENGTH item code is an output item code. It is a longword that receives the required buffer size (in bytes) to complete the operation successfully.

REG\$_**RETURNSTATUS**

The REG\$_RETURNSTATUS item code is an output item code. It is a longword that receives the final completion status for a specified operation. For more information, see the **Condition Values Returned** section of this chapter.

REG\$_SECACCESS

The REG\$_SECACCESS item code is an input item code. It is a longword mask that specifies the desired security access for the new key. It takes any combination of the following values:

| Security access mask | Description |
|-------------------------|--|
| REG\$M_ALLACCESS | A combination of the following access values: |
| | REG\$K_CREATELINK |
| | REG\$K_CREATESUBKEY |
| | REG\$K_ENUMSUBKEYS |
| | REG\$K_NOTIFY |
| | REG\$K_QUERYVALUE |
| | REG\$K_SETVALUE |
| REG\$M_ CREATELINK | Allows creation of a symbolic link. |
| REG\$M_ CREATESUBKEY | Allows creation of subkeys. |
| REG\$M_ ENUMSUBKEYS | Allows enumeration of subkeys. |
| REG\$M_EXECUTE | Allows read access. |
| REG\$M_NOTIFY | Allows change notification. |
| REG\$M_ QUERYVALUE | Allows queries of subkey data. |
| REG\$M_READ | A combination of the following access values: |
| | REG\$K_ENUMSUBKEYS REG\$K_QUERYVALUE REG\$K_NOTIFY |
| REG\$M_SETVALUE | Allows setting of values and data. |
| REG\$M_WRITE | A combination of the following access values: |
| | 0 |
| | REG\$K_CREATESUBKEY |
| | REG\$K_SETVALUE |

REG\$_SECURITYPOLICY

The REG\$_SECURITYPOLICY item code is an input item code. It is a longword that specifies the security policy to enforce for the key.

It takes the following value:

| Policy Setting | Description |
|-------------------------|--|
| REG\$K_POLICY_NT_ 40 | Access is required to the first key and the requested key (default). |

REG\$_SEPARATOR

The REG\$_SEPARATOR item code is an empty item code that provides a separator between sets of item codes.

Using this item code, you can group multiple requests into a single call to the SREGISTRY service. If you use this multiple-request feature, use the REGS_SEPARATOR item code to indicate the end of the set of item codes for the current request and that there is another request to process.

REG\$_SUBKEYINDEX

The REG\$_SUBKEYINDEX item code is an input item code. It is a longword that specifies the index of the subkey to retrieve.

REG\$_SUBKEYNAME

The REG\$_SUBKEYNAME item code is an input item code. It is a string of Unicode characters that specifies the name of a subkey. A Unicode character is 4 bytes long.

REG\$_SUBKEYNAMEMAX

The REG\$_SUBKEYNAMEMAX item code is an output item code. It is a longword that receives the length (in characters) of a specified key's longest subkey name.

REG\$_SUBKEYSNUMBER

The REG\$_SUBKEYSNUMBER item code is an output item code. It is a longword that receives the number of subkeys contained in a specified key.

REG\$_VALUEDATA

The REG\$_VALUEDATA item code is, depending on the function code, either an input or output item code. It is a buffer that contains either the value data component to write to the OpenVMS Registry (input), or it receives a data value component from the OpenVMS Registry (output).

REG\$_VALUEDATAMAX

The REG\$_VALUEDATAMAX item code is an output item code. It is a longword that receives the length (in bytes) of the specified key's longest data component value.

REG\$_VALUEINDEX

The REG\$_VALUEINDEX item code is an input item code. It is a longword that specifies the index of the value to retrieve within a specified key. Note that the value index starts at zero and can be any value up to one less than the count returned by REG\$_VALUENUMBER.

REG\$_VALUENAME

The REG\$_VALUENAME item code is, depending on the function code, either an input or an output item code. It is a string of Unicode characters that specifies the name of a value.

REG\$_VALUENAMEMAX

The REG\$_VALUENAMEMAX item code is an output item code. It is a longword that receives the length (in characters) of a specified key's longest value name.

REG\$_VALUENUMBER

The REG\$_VALUENUMBER item code is an output item code. It is a longword that receives the number of values contained in a specified key.

REG\$_VOLATILE

The REG\$_VOLATILE item code identifies the volatility of an item. As an output, it returns the volatility of the object. On OpenVMS, volatile keys and values are lost when all nodes running an OpenVMS Registry server are rebooted. (In a standalone system, volatile keys and values are lost when the system reboots.)

| Volatile Type | Description |
|----------------|---|
| REG\$K_CLUSTER | The item is removed when the cluster reboots. |
| REG\$K_NONE | The item is not volatile (default). |

Function Modifiers

You can optionally specify the high-order bits of a function code value with function modifiers. These individual bits can alter the operation of the function.

For example, you can specify the function modifier REG\$M_CASE_SENSITIVE with the function REG\$FC_CREATE_KEY. When you use the function and function modifier together, the data passed to the OpenVMS Registry is treated as case sensitive. The two values are written in Compaq C as REGM_CASE_SENSITIVE | REG$FC_CREATE_KEY.$

The OpenVMS Registry function modifiers are defined in the header file REGDEF.H.

REG\$M_CASE_SENSITIVE

Use case sensitive matching for keys and values.

REG\$M_DISABLE_WILDCARDS

Treat wildcard characters as normal characters for this function.

REG\$M_IGNORE_LINKS

Force the operation to not follow any symbolic links associated with a key or a value.

By default, if a key or value is symbolically linked to another key or value, the system follows all links so that the operation specified by the function code is performed on the linked key or value.

When you specify the REG\$M_IGNORE_LINKS function modifier, the operation specified by the function code affects only the specified key or value, not the linked key or value.

By default, if a key or value has a symbolic link, it can not be deleted. If you specify the REG\$M_IGNORE_LINKS function modifier, the system deletes the key or value.

REG\$M_NOW

Write to disk immediately, regardless of the REG\$_CACHEACTION item code value.

Description

The \$REGISTRY service provides the means to create, delete and modify registry keys, key values, and key attributes.

The \$REGISTRY service uses process P1 space to store handles to keys.

The \$REGISTRY service must be called at IPL 0, and requires system dynamic memory to deliver AST requests.

Related Services

\$REGISTRYW

System Service Descriptions \$REGISTRY (Alpha Only)

Condition Values Returned

| SS\$_NORMAL | Normal successful completion. |
|--------------------|--|
| SS\$_ACCVIO | One of the arguments cannot be read/written. |
| SS\$_BADPARAM | Function code or one of the item list code is invalid. |
| SS\$_EXASTLM | Exceeded AST limit. |
| SS\$_INSFARG | Insufficient number of argument supplied. |
| SS\$_INSFP1POOL | Not enough process P1 space available. |
| SS\$_NOIMPERSONATE | The caller does not have the privilege to obtain information about the specified personae. |
| SS\$_TOO_MANY_ARGS | Too many arguments. |
| REG\$_ACCESSDENIED | Requested access to key is denied. |
| REG\$_IPLTOOHIGH | Callers above IPL 0 cannot call this service. |

Condition Values Returned in the I/O Status Block

| SS\$_NORMAL | Normal successful completion. |
|-----------------------------|--|
| SS\$_ACCVIO | One of the arguments cannot be read/written. |
| SS\$_BADPARAM | Function code or one of the item list code is invalid. |
| SS\$_EXASTLM | Exceeded AST limit. |
| SS\$_INSFARG | Insufficient number of argument supplied. |
| SS\$_INSFP1POOL | Not enough process P1 space available. |
| SS\$_NOIMPERSONATE | The caller does not have the privilege to obtain information about the specified personae. |
| SS\$_TOO_MANY_ARGS | Too many arguments. |
| REG\$_ACCESSDENIED | Requested access to key is denied. |
| REG\$_BUFFEROVF | Buffer overflow. |
| REG\$_ DBALREADYLOADED | Database is already loaded. |
| REG§_DBNOTYETLOADED | Database is not yet loaded. |
| REG\$_EXQUOTA | Registry file quota or page file quota exceeded. |
| REG\$_HASLINK | Key has a link to another key. |
| REG\$_HAVESUBKEYS | Cannot delete a key with subkeys. |
| REG\$_INTERNERR | Registry internal error. |
| REG\$_INVCACHEACTION | Invalid cache action parameter. |
| REG\$_INVCREDENTIALS | NT credentials are not valid. |
| REG\$_INVDATA | Invalid data value. |
| REG\$_INVDATATYPE | Invalid data type parameter. |
| REG\$_INVFUNCCODE | Invalid function code. |
| REG\$_INVKEYFLAGS | Invalid key flags. |
| REG\$_INVKEYID | Key does not exist or invalid key ID was specified. |

| REG\$_INVKEYNAME | Invalid key name. |
|--------------------------|--|
| REG\$_INVLINK | Invalid link or link type. |
| REG\$_INVLINKPATH | Invalid link path. |
| REG\$_INVPARAM | Invalid parameter. |
| REG\$_INVPATH | Invalid key path. |
| REG\$_ | Invalid security descriptor. |
| INVSECDESCRIPTOR | |
| REG\$_INVSECPOLICY | Invalid security policy parameter. |
| REG\$_INVVALNAME | Invalid value name. |
| REG\$_INVVOLROOTKEY | Cannot create a new file with a volatile root key. |
| REG\$_IPLTOOHIGH | Callers above IPL 0 cannot call this service. |
| REG\$_KEYCHANGED | Key or subkey has changed. |
| REG\$_KEYLOCKED | Key locked by another thread. |
| REG\$_KEYNAMEEXIST | Key name already exists. |
| REG\$_NOKEY | Specified key does not exist. |
| REG\$_NOMOREITEMS | No more items for specified key. |
| REG\$_NOPATHFOUND | Path not found. |
| REG\$_NORESPONSE | OpenVMS Registry server failed to respond within the alloted time period. |
| REG\$_NOTROOTKEY | Invalid root key index. |
| REG\$_NOTSUPPORTED | Function code, item code, or item value is not supported. |
| REG\$_NOVALUE | Specified value does not exist. |
| REG\$_REQRECEIVED | Received request for key change notification. |
| REG\$_RESERVED | Cannot delete or modify a reserved key or value. |
| REG\$_SECVIO | Violates the security access method specified when this key was last opened. |
| REG\$_STRINGTOOLONG | Input string too long. |
| REG\$_STRINGTRUNC | Output buffer is not large enough to contain the converted string. |
| REG\$_TOOMANYOPENKEY | Number of opened keys exceeds the limit. |
| REG\$_VALUEEXIST | Value already exists. |
| REG\$_VOLMISMATCH | Cannot create nonvolatile subkey for a volatile key. |
| | |

This service can also return status values from the following system services: \$CLREF, \$SYNCH, \$PERSONA_EXTENSION_LOOKUP, and \$PERSONA_ QUERY.

\$REGISTRYW (Alpha Only) Interface to the OpenVMS Registry Database and Wait

Interface to the OpenVMS Registry database server.

The \$REGISTRY service supports both asynchronous and synchronous operations. For asynchronous completion, use the Registry (\$REGISTRY) system service.

For synchronous completion, use the Registry and Wait (\$REGISTRYW) system service. The \$REGISTRYW system service is identical to the \$REGISTRY system service, except that \$REGISTRYW returns to the caller after the system completes the requested operation. For additional information about system service completion, see the Synchronize (\$SYNCH) system service.

This system service is 64-bit compatible.

Format

SYS\$REGISTRYW [efn] ,func ,0 ,itmlst ,[iosb or iosa_64] [,astadr or astadr_64] [,astprm or astprm_64] [,timeout]

C Prototype

int sys\$registryw (unsigned int efn, unsigned int func, void *, void *itmlst, struct _iosb *iosb, ...);

\$RELEASE_GALAXY_LOCK (Alpha Only) Release OpenVMS Galaxy Lock

Releases ownership of an OpenVMS Galaxy lock.

Note that this system service is supported only in an OpenVMS Alpha Galaxy environment.

For more information about programming with OpenVMS Galaxy system services, refer to the *OpenVMS Alpha Partitioning and Galaxy Guide*.

Format

SYS\$RELEASE_GALAXY_LOCK handle

C Prototype

int sys\$release_galaxy_lock (unsigned __int64 lock_handle);

Arguments

handle

| OpenVMS usage: | galaxy lock handle |
|----------------|---------------------|
| type: | quadword (unsigned) |
| access: | read |
| mechanism: | input by value |

The 64-bit lock handle that identifies the lock to be released. This value is returned by SYS\$CREATE_GALAXY_LOCK.

Description

This service releases ownership of an OpenVMS Galaxy lock. Because a Galaxy lock can be acquired multiple times by the same owner (nested ownership), the lock is not released until the ownership count goes to zero. If the lock ownership is completely released and there are other threads waiting for the lock, they are released from their wait states.

Required Access or Privileges

Write access to lock.

Required Quota

None

Related Services

\$ACQUIRE_GALAXY_LOCK, \$CREATE_GALAXY_LOCK, \$CREATE_GALAXY_LOCK_TABLE, \$DELETE_GALAXY_LOCK, \$DELETE_GALAXY_LOCK_TABLE, \$GET_GALAXY_LOCK_INFO, \$GET_GALAXY_LOCK_SIZE

System Service Descriptions \$RELEASE_GALAXY_LOCK (Alpha Only)

Condition Values Returned

SS\$_NORMAL SS\$_IVLOCKID SS\$_IVLOCKOP SS\$_IVLOCKTBL Normal completion. Invalid lock id. Invalid lock operation. Invalid lock table.

\$RELEASE_VP (VAX Only) Release Vector Processor

On VAX systems, terminates the current process' status as a vector consumer.

Format

SYS\$RELEASE_VP

Arguments

None.

Description

The Release Vector Processor service terminates the current process' status as a vector consumer. The \$RELEASE_VP service waits for all pending vector instructions and vector memory operations to complete. It then declares that the process no longer needs a vector-present processor. As a result, the process relinquishes its use of the processor's vector registers and can be scheduled on another processor in the system.

In systems that do not have vector-present processors but do have the VAX Vector Instruction Emulation facility (VVIEF) in use, this service relinquishes the process's use of VVIEF. VVIEF remains mapped in the process's address space.

Required Access or Privileges None Required Quota

None

Related Services \$RESTORE_VP_EXCEPTION, \$RESTORE_VP_STATE, \$SAVE_VP_EXCEPTION

Condition Values Returned

SS\$_NORMAL

The service completed successfully.

\$REM_HOLDER Remove Holder Record from Rights Database

Deletes the specified holder record from the target identifier's list of holders.

Format

SYS\$REM_HOLDER id ,holder

C Prototype

int sys\$rem_holder (unsigned int id, struct _generic_64 *holder);

Arguments

id

OpenVMS usage:rights_idtype:longword (unsigned)access:read onlymechanism:by value

Binary value of target identifier whose holder is deleted when \$REM_HOLDER completes execution. The **id** argument is a longword containing the identifier value.

holder

| OpenVMS usage: | rights_holder |
|----------------|---------------------|
| type: | quadword (unsigned) |
| access: | read only |
| mechanism: | by reference |

Identifier of holder being deleted when \$REM_HOLDER completes execution. The **holder** argument is the address of a quadword containing the UIC identifier of the holder in the first longword and the value of 0 in the second longword.

Description

The Remove Holder Record from Rights Database service removes the specified holder record from the target identifier's list of holders.

Required Access or Privileges

Write access to the rights database is required.

Required Quota

None

Related Services

\$ADD_HOLDER, \$ADD_IDENT, \$ASCTOID, \$CREATE_RDB, \$FIND_HELD, \$FIND_HOLDER, \$FINISH_RDB, \$GRANTID, \$IDTOASC, \$MOD_HOLDER, \$MOD_IDENT, \$REM_IDENT, \$REVOKID

Condition Values Returned

| SS\$_NORMAL | The service completed successfully. |
|-----------------|---|
| SS\$_ACCVIO | The holder argument cannot be read by the caller. |
| SS\$_INSFMEM | The process dynamic memory is insufficient for opening the rights database. |
| SS\$_IVIDENT | The specified identifier or holder identifier is of invalid format. |
| SS\$_NORIGHTSDB | The rights database does not exist. |
| SS\$_NOSUCHID | The specified identifier does not exist in the rights database, or the specified holder identifier does not exist in the rights database. |
| RMS\$_PRV | The user does not have write access to the rights database. |

Because the rights database is an indexed file accessed with OpenVMS RMS, this service can also return RMS status codes associated with operations on indexed files. For descriptions of these status codes, refer to the *OpenVMS Record Management Services Reference Manual*.

\$REM_IDENT Remove Identifier from Rights Database

Removes the specified identifier record and all its holder records (if any) from the rights database.

Format

SYS\$REM_IDENT id

C Prototype

int sys\$rem_ident (unsigned int id);

Argument

| id | |
|----------------|---------------------|
| OpenVMS usage: | rights_id |
| type: | longword (unsigned) |
| access: | read only |
| mechanism: | by value |

Binary value of identifier deleted from rights database when \$REM_IDENT completes execution. The **id** argument is a longword containing the identifier value.

Description

The Remove Identifier from Rights Database service removes from the rights database the specified identifier record, all its holder records (if any), and all records in identifiers that the deleted identifier held.

Required Access or Privileges

Write access to the rights database is required.

Required Quota

None

Related Services

\$ADD_HOLDER, \$ADD_IDENT, \$ASCTOID, \$CREATE_RDB, \$FIND_HELD, \$FIND_HOLDER, \$FINISH_RDB, \$GRANTID, \$IDTOASC, \$MOD_HOLDER, \$MOD_IDENT, \$REM_HOLDER, \$REVOKID

Condition Values Returned

| SS\$_NORMAL | The service completed successfully. |
|--------------|---|
| SS\$_INSFMEM | The process dynamic memory is insufficient for opening the rights database. |
| SS\$_IVIDENT | The specified identifier is of invalid format. |

System Service Descriptions \$REM_IDENT

| SS\$_NORIGHTSDB | The rights database does not exist. |
|-----------------|---|
| SS\$_NOSUCHID | The specified identifier does not exist in the rights database. |
| RMS\$_PRV | The user does not have write access to the rights database. |

Because the rights database is an indexed file accessed with OpenVMS RMS, this service can also return RMS status codes associated with operations on indexed files. For descriptions of these status codes, refer to the *OpenVMS Record Management Services Reference Manual*.

\$RESCHED Reschedule Process

Requests reschedule of a process.

Format

SYS\$RESCHED

C Prototype

int sys\$resched (void);

Arguments

None.

Description

The Reschedule Process service requests that the set of runnable processes on the system be evaluated by their priority, with the potential result that the current process may be descheduled and requeued.

SRESCHED is intended to allow a process running at priority n to voluntarily relinquish the remainder of its run quantum to another process of the same priority. When the set of all runnable processes is evaluated, one of the following will occur:

- 1. The process executing \$RESCHED will be descheduled, while another process of equal or higher priority is selected to run. The descheduled process is placed at the end of its priority queue and all other processes at that priority will run before the process that called \$RESCHED runs again. When the process does run again, \$RESCHED completes and returns control to the application.
- 2. If, after the evaluation of all runnable processes, the process that executed \$RESCHED remains the highest-priority runnable process, that process remains current and continues to run. In this case, \$RESCHED returns immediately.

Required Access or Privileges None Required Quota

None Related Services

None

Condition Values Returned

SS\$_NORMAL

The service completed successfully.

\$RESTORE_VP_EXCEPTION (VAX Only) Restore Vector Processor Exception State

On VAX systems, restores the saved exception state of the vector processor.

Format

SYS\$RESTORE_VP_EXCEPTION excid

Argument

| excid | |
|----------------|---------------------|
| OpenVMS usage: | context |
| type: | longword (unsigned) |
| access: | read only |
| mechanism: | by reference |

Internal ID of the exception state saved by \$SAVE_VP_EXCEPTION. The **excid** argument is the address of a longword containing this ID.

Description

The Restore Vector Processor Exception State service restores from memory the vector exception state saved by a prior call to \$SAVE_VP_EXCEPTION. After a routine invokes this service, the next vector instruction issued within the process causes the restored vector exception to be reported.

By default, when an AST or condition handler interrupts the execution of a mainline routine, the operating system saves the mainline routine's vector state, including its vector exception state. Any other routine that executes synchronously with, or asynchronously to, currently executing vectorized code and that performs vector operations itself must preserve the preempted routine's vector exception state across its own execution. It does so by using the \$SAVE_VP_EXCEPTION and \$RESTORE_VP_EXCEPTION services.

Used together, these services ensure that vector exceptions occurring as a result of activity in the original routine are serviced by existing condition handlers within that routine.

In systems that do not have vector-present processors but do have the VAX Vector Instruction Emulation facility (VVIEF) in use, VVIEF emulates the function of this service.

Required Access or Privileges

None

Required Quota BYTLM

Related Services \$RELEASE_VP, \$RESTORE_VP_STATE, \$SAVE_VP_EXCEPTION

System Service Descriptions \$RESTORE_VP_EXCEPTION (VAX Only)

Condition Values Returned

| SS\$_NORMAL | The service completed successfully. The service also returns this status when executed in a system that does not have vector-present processors and that does not have the VAX Vector Instruction Emulation facility (VVIEF) loaded. |
|----------------|---|
| SS\$_ACCVIO | The caller cannot read the exception ID longword. |
| SS\$_NOSAVPEXC | No saved vector exception state exists for this exception ID. |

\$RESTORE_VP_STATE (VAX Only) Restore Vector State

On VAX systems, allows an AST routine or condition handler to restore the vector state of the mainline routine.

Format

SYS\$RESTORE_VP_STATE

Arguments

None.

Description

The Restore Vector State service allows an AST routine or a condition handler to restore the vector state of the process's mainline routine.

By default, when an asynchronous routine (AST routine or condition handler) interrupts the execution of a mainline routine, the operating system creates a new vector state when the routine issues its first vector instruction. At this point, the vector state of the mainline routine is inaccessible to the asynchronous routine. If the asynchronous routine must manipulate the vector state of the mainline routine, it first calls \$RESTORE_VP_STATE to restore the mainline's vector state.

In systems that do not have vector-present processors but do have the VAX Vector Instruction Emulation facility (VVIEF) in use, VVIEF emulates the functions of this service.

This service can be called only from a routine running in user mode.

Required Access or Privileges

None

Required Quota None

Related Services \$RELEASE_VP, \$RESTORE_VP_EXCEPTION, \$SAVE_VP_EXCEPTION

Condition Values Returned

| The service completed successfully. Vector state of the mainline has been restored. The service also returns this status when executed in a system that does not have vector-present processors and that does not have the VAX Vector Instruction Emulation facility (VVIEF) loaded. |
|--|
| Bad user stack encountered. |
| The mainline vector state is corrupt. |
| |

System Service Descriptions \$RESTORE_VP_STATE (VAX Only)

SS\$_WRONGACMODE

The system service was called from an access mode other than user mode.

\$RESUME Resume Process

Causes a process previously suspended by the Suspend Process (\$SUSPND) service to resume execution or cancels the effect of a subsequent suspend request.

Format

SYS\$RESUME [pidadr],[prcnam]

C Prototype

int sys\$resume (unsigned int *pidadr, void *prcnam);

Arguments

| pidadr | |
|----------------|---------------------|
| OpenVMS usage: | process_id |
| type: | longword (unsigned) |
| access: | modify |
| mechanism: | by reference |

Process identification (PID) of the process to be resumed. The **pidadr** argument is the address of a longword containing the PID. The **pidadr** argument can refer to a process running on the local node or a process running on another node in the cluster.

You must specify the **pidadr** argument to delete processes in other UIC groups.

| prcnam | |
|----------------|--|
| OpenVMS usage: | process_name |
| type: | character-coded text string |
| access: | read only |
| mechanism: | by descriptor-fixed-length string descriptor |
| | |

Name of the process to be resumed. The **prcnam** argument is the address of a character string descriptor pointing to the process name.

A process running on the local node can be identified with a 1- to 15-character string. To identify a process on a particular node on a cluster, specify the full process name, which includes the node name as well as the process name. The full process name can contain up to 23 characters.

You can use the **prcnam** argument to resume only processes in the same UIC group as the calling process, because process names are unique to UIC groups, and the operating system uses the UIC group number of the calling process to interpret the process name specified by the **prcnam** argument. You must use the **pidadr** argument to delete processes in other UIC groups.

Description

The Resume Process service (1) causes a process previously suspended by the Suspend Process (\$SUSPND) service to resume execution or (2) cancels the effect of a subsequent suspend request.

If you specify neither the **pidadr** nor **prcnam** argument, the resume request is issued on behalf of the calling process.

System Service Descriptions \$RESUME

If the longword value at address **pidadr** is 0, the PID of the target process is returned.

If one or more resume requests are issued for a process that is not suspended, a subsequent suspend request completes immediately; that is, the process is not suspended. No count of outstanding resume requests is maintained.

Required Access or Privileges

Depending on the operation, the calling process might need one of the following privileges to use \$RESUME:

- GROUP privilege to resume execution of a process in the same group unless the process has the same UIC as the calling process
- WORLD privilege to resume execution of any process in the system

Required Quota

None

Related Services

```
$CANEXH, $CREPRC, $DCLEXH, $DELPRC, $EXIT, $FORCEX, $GETJPI,
$GETJPIW, $HIBER, $PROCESS_SCAN, $SETPRI, $SETPRN, $SETPRV,
$SETRWM, $SUSPND, $WAKE
```

Condition Values Returned

| SS\$_NORMAL | The service completed successfully. |
|------------------|---|
| SS\$_ACCVIO | The process name string or string descriptor cannot be read by the caller, or the process identification cannot be written by the caller. |
| SS\$_INCOMPAT | The remote node is running an incompatible version of the operating system. |
| SS\$_IVLOGNAM | The specified process name has a length of 0 or has more than 15 characters. |
| SS\$_NONEXPR | The specified process does not exist, or an invalid process identification was specified. |
| SS\$_NOPRIV | The process does not have the privilege to resume the execution of the specified process. |
| SS\$_NOSUCHNODE | The process name refers to a node that is not currently recognized as part of the cluster. |
| SS\$_REMRSRC | The remote node has insufficient resources to respond to the request. (Bring this error to the attention of your system manager.) |
| SS\$_UNREACHABLE | The remote node is a member of the cluster but is not accepting requests. (This is normal for a brief period early in the system boot process.) |

\$REVOKID Revoke Identifier from Process

Removes the specified identifier from the rights list of the process or the system. If the identifier is listed as a holder of any other identifier, the appropriate holder records are also deleted.

Format

SYS\$REVOKID [pidadr],[prcnam],[id],[name],[prvatr]

C Prototype

int sys\$revokid (unsigned int *pidadr, void *prcnam, struct _generic_64 *id, void *name, unsigned int *prvatr, unsigned int segment);

Arguments

pidadr

| OpenVMS usage: | process_id |
|----------------|---------------------|
| type: | longword (unsigned) |
| access: | modify |
| mechanism: | by reference |

Process identification (PID) number of the process affected when SREVOKID completes execution. The **pidadr** argument is the address of a longword containing the PID of the process to be affected. You use -1 to indicate the system rights list. When **pidadr** is passed, it is also returned; therefore, you must pass it as a variable rather than a constant.

prcnam

| OpenVMS usage: | process_name |
|----------------|--|
| type: | character-coded text string |
| access: | read only |
| mechanism: | by descriptor-fixed-length string descriptor |

Process name on which \$REVOKID operates. The **prcnam** argument is the address of a character string descriptor containing the process name. The maximum length of the name is 15 characters. Because the UIC group number is interpreted as part of the process name, you must use **pidadr** to specify the rights list of a process in a different group.

id

| OpenVMS usage: | rights_id |
|----------------|---------------------|
| type: | quadword (unsigned) |
| access: | modify |
| mechanism: | by reference |

Identifier and attributes to be removed when \$REVOKID completes execution. The **id** argument is the address of a quadword containing the binary identifier code to be removed in the first longword and the attributes in the second longword.

Symbol values are offsets to the bits within the longword. You can also obtain the values as masks with the appropriate bit set using the prefix KGB\$M rather than KGB\$V. The following symbols for each bit position are defined in the system macro library (\$KGBDEF):

| Bit Position | Meaning When Set |
|------------------|--|
| KGB\$V_DYNAMIC | Allows unprivileged holders of the identifier to remove it from or add it to the process rights database by using the DCL command SET RIGHTS_LIST. |
| KGB\$V_NOACCESS | Makes any access rights of the identifier null and void. This attribute is intended as a modifier for a resource identifier or the Subsystem attribute. |
| KGB\$V_RESOURCE | Allows holders of an identifier to charge disk space to the identifier. It is used only for file objects. |
| KGB\$V_SUBSYSTEM | Allows holders of the identifier to create and maintain protected subsystems by assigning the Subsystem ACE to the application images in the subsystem. |

You must specify either **id** or **name**. Because the **id** argument is returned as well as passed if you specify **name**, you must pass it as a variable rather than a constant in this case.

name

| OpenVMS usage: | char_string |
|----------------|--|
| type: | character-coded text string |
| access: | read only |
| mechanism: | by descriptor-fixed-length string descriptor |

Name of the identifier removed when \$REVOKID completes execution. The **name** argument is the address of a descriptor pointing to the name of the identifier.

prvatr

| OpenVMS usage: | mask_longword |
|----------------|---------------------|
| type: | longword (unsigned) |
| access: | write only |
| mechanism: | by reference |

Attributes of the deleted identifier. The **prvatr** argument is the address of a longword used to store the attributes of the identifier.

Description

The Revoke Identifier from Process service removes the specified identifier from the rights list of the process or the system. If the identifier is listed as a holder of any other identifier, the appropriate holder records are also deleted.

The result of passing the **pidadr** or the **prcnam** argument, or both, to \$REVOKID is summarized in the following table.

Note that a value of 0 in either of the following tables indicates that the contents of the address specified by the argument is the value 0. The word *omitted* indicates that the argument was not supplied.

| prcnam | pidadr | Result |
|-----------|-----------|---|
| Omitted | Omitted | Current process ID is used; process ID is not returned. |
| Omitted | 0 | Current process ID is used; process ID is returned. |
| Omitted | Specified | Specified process ID is used. |
| Specified | Omitted | Specified process name is used; process ID is not returned. |
| Specified | 0 | Specified process name is used; process ID is returned. |
| Specified | Specified | Specified process ID is used and process name is ignored. |

The result of passing either the **name** or the **id** argument, or both, to SYS\$REVOKID is summarized in the following table:

| name | id | Result |
|-----------|-----------|--|
| Omitted | Omitted | Illegal. The INSFARG condition value is returned. |
| Omitted | Specified | Specified identifier value is used. |
| Specified | Omitted | Specified identifier name is used; identifier value is not returned. |
| Specified | 0 | Specified identifier name is used; identifier value is returned. |
| Specified | Specified | Specified identifier value is used and identifier name is ignored. |

Because the Revoke Identifier from Process service removes the specified identifier from the rights list of the process or the system, this service is meant for use by a privileged subsystem to alter the access rights profile of a user, based on installation policy. It is not meant for use by the general system user.

Required Access or Privileges

You need CMKRNL privilege to invoke this service. In addition, you need GROUP privilege to modify the rights list of a process in the same group as the calling process (unless the process has the same UIC as the calling process). You need WORLD privilege to modify the rights list of a process outside the caller's group. You need SYSNAM privilege to modify the system rights list.

Required Quota

None

Related Services

\$ADD_HOLDER, \$ADD_IDENT, \$ASCTOID, \$CREATE_RDB, \$FIND_HELD, \$FIND_HOLDER, \$FINISH_RDB, \$GRANTID, \$IDTOASC, \$MOD_HOLDER, \$MOD_IDENT, \$REM_HOLDER, \$REM_IDENT

System Service Descriptions \$REVOKID

Condition Values Returned

| SS\$_WASCLR | The service completed successfully; the rights list did not contain the specified identifier. |
|-----------------|---|
| SS\$_WASSET | The service completed successfully; the rights list already held the specified identifier. |
| SS\$_ACCVIO | The pidadr argument cannot be read or written; prcnam cannot be read; id cannot be read or written; name cannot be read; or prvatr cannot be written. |
| SS\$_INSFARG | You did not specify either the id or the name argument. |
| SS\$_INSFMEM | The process dynamic memory is insufficient for opening the rights database. |
| SS\$_IVIDENT | The specified identifier name is invalid; the identifier name is longer than 31 characters, contains an illegal character, or does not contain at least one nonnumeric character. |
| SS\$_IVLOGNAM | You specified an invalid process name. |
| SS\$_NONEXPR | You specified a nonexistent process. |
| SS\$_NOPRIV | The caller does not have CMKRNL privilege or is not running in executive or kernel mode; or the caller lacks GROUP, WORLD, or SYSNAM privilege as required. |
| SS\$_NOSUCHID | The specified identifier name does not exist in the rights database. Note that the binary identifier, if given, is not validated against the rights database. |
| SS\$_NOSYSNAM | The operation requires SYSNAM privilege. |
| SS\$_RIGHTSFULL | The rights list of the process or system is full. |
| RMS\$_PRV | The user does not have read access to the rights database. |

Because the rights database is an indexed file accessed with OpenVMS RMS, this service can also return RMS status codes associated with operations on indexed files. For descriptions of these status codes, refer to the *OpenVMS Record Management Services Reference Manual.*

\$RMSRUNDWN RMS Rundown

Closes all files opened by OpenVMS RMS for the image or process and halts I/O activity. This routine performs a \$CLOSE service for each file opened for processing.

Format

SYS\$RMSRUNDWN buf-addr ,type-value

C Prototype

int sys\$rmsrundwn (void *buf-addr, unsigned char *type-value);

Arguments

| buf-addr | |
|----------------|-----------------------------|
| OpenVMS usage: | char_string |
| type: | character-coded text string |
| access: | write only |
| mechanism: | by descriptor |

A descriptor pointing to a 22-byte buffer that is to receive the device identification (16 bytes) and the file identification (6 bytes) of an improperly closed output file. The **buf-addr** argument is the address of the descriptor that points to the buffer.

type-value

| OpenVMS usage: | byte_unsigned |
|----------------|-----------------|
| type: | byte (unsigned) |
| access: | read only |
| mechanism: | by value |

A single byte code that specifies the type of I/O rundown to be performed. The **type-value** argument is the actual value used.

This type of code has the following values and meanings:

- 0 Rundown of image and indirect I/O for process permanent files.
- 1 Rundown of image and process permanent files. The caller's mode must not be user.
- 2 Abort RMS I/O. The caller's mode must be either executive or kernel (the system calls the I/O rundown control routine with this argument for process deletion).

Description

The RMS Rundown service closes all files opened by OpenVMS RMS for the image or process and halts I/O activity. This routine performs a \$CLOSE service for each file opened for processing. In addition to closing all files and terminating I/O activity, the I/O rundown control routine releases all locks held on records in shared files, clears buffers, and returns other resources allocated for file processing. You should continue to call the rundown control routine until you receive the success completion status code of RMS\$_NORMAL.

Note that, prior to the execution of the \$CLOSE service, the rundown control routine cancels all outstanding file operations specified in a File Access Block (FAB) or any QIO requests related to file operations (an Open, Create, or Extend service, for example). It also cancels any read/write requests to nondisk devices such as terminals or mailboxes prior to the execution of the \$CLOSE service, resulting in possible loss of data. All read/write requests of disk I/O buffers, however, are allowed to complete, which guarantees that none of the data written to disk files will be lost.

There is no predefined macro of the form \$RMSRUNDWN_G or \$RMSRUNDWN_S to call this service.

Required Access or Privileges

None

Required Quota

None

Related Services

\$ALLOC, \$ASSIGN, \$BRKTHRU, \$BRKTHRUW, \$CANCEL, \$CLOSE, \$CREMBX, \$DALLOC, \$DASSGN, \$DELMBX, \$DEVICE_SCAN, \$DISMOU, \$GETDVI, \$GETDVIW, \$GETMSG, \$GETQUI, \$GETQUIW, \$INIT_VOL, \$MOUNT, \$PUTMSG, \$QIO, \$QIOW, \$SETDDIR, \$SETDFPROT, \$SNDERR, \$SNDJBC, \$SNDJBCW, \$SNDOPR

Condition Values Returned

| RMS\$_NORMAL | The service completed successfully. |
|--------------|--|
| RMS\$_CCF | The I/O rundown routine cannot close the file. |
| RMS\$_IAL | The argument list is invalid. An output file could not be closed successfully, and the user buffer could not be written. |

\$SAVE_VP_EXCEPTION (VAX Only) Save Vector Processor Exception State

On VAX systems, saves the pending exception state of the vector processor.

Format

SYS\$SAVE_VP_EXCEPTION excid

Argument

| excid | |
|----------------|---------------------|
| OpenVMS usage: | context |
| type: | longword (unsigned) |
| access: | read only |
| mechanism: | by reference |

Internal ID of the exception state saved by \$SAVE_VP_EXCEPTION. The **excid** argument is the address of a longword containing this ID.

Description

The Save Vector Processor Exception State service saves in memory any pending vector exception state and clears the vector processor's current exception state.

By default, when an AST or condition handler interrupts the execution of a mainline routine, the operating system saves the mainline routine's vector state, including its vector exception state. Any other routine that executes synchronously with, or asynchronously to, currently executing vectorized code and that performs vector operations itself must preserve the preempted routine's vector exception state across its own execution. It does so by using the \$SAVE_VP_EXCEPTION and \$RESTORE_VP_EXCEPTION services. Used together, these services ensure that vector exceptions occurring as a result of activity in the original routine are serviced by existing condition handlers within that routine.

In systems that do not have vector-present processors but do have the VAX Vector Instruction Emulation facility (VVIEF) in use, VVIEF emulates the functions of this service.

Required Access or Privileges None

Required Quota None

Related Services \$RELEASE_VP, \$RESTORE_VP_EXCEPTION, \$RESTORE_VP_STATE

System Service Descriptions \$SAVE_VP_EXCEPTION (VAX Only)

Condition Values Returned

| SS\$_NORMAL | The service completed successfully. There were no pending vector exceptions. The service also returns this status when executed in a system that does not have vector-present processors and that does not have the VAX Vector Instruction Emulation facility (VVIEF) loaded. |
|--------------|--|
| SS\$_WASSET | The service completed successfully. Pending vector exception state has been saved. |
| SS\$_ACCVIO | The caller cannot write the exception ID longword. |
| SS\$_INSFMEM | Insufficient system dynamic memory exists for completing the service. |

\$SCAN_INTRUSION Scan Intrusion Database

Scans the intrusion database for suspects or intruders during a login attempt, audits login failures and updates records, or adds new records to the intrusion database.

Format

| SYS\$SCAN_INTRUSION | logfail_status ,failed_user ,job_type ,[source_terminal] |
|---------------------|--|
| | [source_node] ,[source_user] ,[source_address] |
| | ,[failed_password] ,[parent_user] ,[parent_id] ,[flags] |

C Prototype

int sys\$scan_intrusion (unsigned int logfail_status, void *failed_user, unsigned int job_type, void *source_terminal, void *source_node, void *source_user, void *source_address, void *failed_password, void *parent_user, unsigned int parent_id, unsigned int flags);

Arguments

logfail_status

| OpenVMS usage: | status code |
|----------------|---------------------|
| type: | longword (unsigned) |
| access: | read only |
| mechanism: | by value |

Reason why the user's login attempt failed. The **logfail_status** argument is a longword containing the login failure status code.

The **logfail_status** argument can contain any valid message code. For example, the value of the **logfail_status** argument is SS\$_NOSUCHUSER if the user name the user entered does not exist on the system.

If the **logfail_status** argument contains a failure status, the service performs a suspect scan. Here, the service searches the intrusion database for intruder suspects as well as intruders. If the value of the **logfail_status** argument is a successful message, such as SS\$_NORMAL, the service scans the database only for intruders. For more information about how the database works, refer to the *OpenVMS Guide to System Security*.

failed_user

| OpenVMS usage: | char_string or item_list_3 |
|----------------|--|
| type: | character-coded text string or longword (unsigned) |
| access: | read only |
| mechanism: | by descriptor-fixed-length string descriptor or by reference |

If the CIA\$M_ITEMLIST flag is FALSE:

This argument is the user name associated with the unsuccessful login attempt. The **failed_user** argument is the address of a character-string descriptor pointing to the failed user name.

A failed user name consists of 1 to 32 alphanumeric characters.

If the CIA\$M_ITEMLIST flag is TRUE:

The **failed_user** argument is the address of a 32-bit item list. If the item list is used, one item, the CIA\$_FAILED_USERNAME item, must be present in the item list.

The following table lists the valid item descriptions for the **failed_user** argument:

| Item | Description |
|-----------------------|---|
| CIA\$_FAILED_USERNAME | Address of a buffer containing the failed user name. |
| CIA\$_SCSNODE | Address of the 8-character null-padded SCS node name on which the intrusion happened. |
| CIA\$_USER_DATA | Address of a 256-byte buffer, available for passing third party specified data. |

job_type

| OpenVMS usage: | job type |
|----------------|---------------------|
| type: | longword (unsigned) |
| access: | read only |
| mechanism: | by value |

Type of job that failed. The **job_type** argument is a longword indicating the type of job that failed.

The \$JPIDEF macro defines the following values for the **job_type** argument:

- JPI\$K_BATCH
- JPI\$K_DETACHED
- JPI\$K_DIALUP
- JPI\$K_LOCAL
- JPI\$K_NETWORK
- JPI\$K_REMOTE

source_terminal

| OpenVMS usage: | char_string |
|----------------|--|
| type: | character-coded text string |
| access: | read only |
| mechanism: | by descriptor-fixed-length string descriptor |

Source terminal where the login attempt is occurring. The **source_terminal** argument is the address of a character-string descriptor pointing to the device name of the terminal from which the login attempt originates.

A source terminal device name consists of 1 to 64 alphanumeric characters, including underscores $(_)$ and colons (:).

source_node

| OpenVMS usage: | char_string |
|----------------|--|
| type: | character-coded text string |
| access: | read only |
| mechanism: | by descriptor-fixed-length string descriptor |

Name of the node from which the user's login attempt originates. The **source_node** argument is the address of a character-string descriptor pointing to the source node name string.

A source node name consists of 1 to 1024 characters. No specific characters, format, or case is required for a source node name string.

source_user

| OpenVMS usage: | char_string |
|----------------|--|
| type: | character-coded text string |
| access: | read only |
| mechanism: | by descriptor-fixed-length string descriptor |

User name associated with the login attempt. The **source_user** argument is the address of a character-string descriptor pointing to the source user name string.

A source user name consists of 1 to 32 alphanumeric characters, including dollar signs (\$) and underscores (_).

source_addr

| OpenVMS usage: | node address |
|----------------|--------------|
| type: | descriptor |
| access: | read only |
| mechanism: | by reference |

Source DECnet for OpenVMS address from which the login attempt originates. The **source_addr** argument is the address of a descriptor containing the source node address.

failed_password

| OpenVMS usage: | char_string |
|----------------|--|
| type: | character-coded text string |
| access: | read only |
| mechanism: | by descriptor-fixed-length string descriptor |

Password the user entered for the login attempt. The **failed_password** argument is the address of a character-string descriptor pointing to the plaintext password the user entered to log in.

A failed password is a password of 0 to 32 characters that did not allow the user to log in to the system. This argument is not stored in the intrusion database and is only used for auditing during break-in attempts.

parent_user

| OpenVMS usage: | char_string |
|----------------|--|
| type: | character-coded text string |
| access: | read only |
| mechanism: | by descriptor-fixed-length string descriptor |

Parent process name of the failed login. The **parent_user** argument is the address of a character-string descriptor pointing to the parent process name of the failed login process.

A parent process name consists of 1 to 15 characters. This argument should be specified only for failed spawn commands.

| parent_id | |
|----------------|---------------------|
| OpenVMS usage: | process_id |
| type: | longword (unsigned) |
| access: | read only |
| mechanism: | by value |

Process identification of the parent process from which the login was attempted. The **parent_id** argument is a longword containing the parent process identification.

flags

| OpenVMS usage: | mask_longword |
|----------------|---------------------|
| type: | longword (unsigned) |
| access: | read only |
| mechanism: | by value |

Operational instructions for the service. The **flags** argument is a longword bit mask wherein each bit corresponds to an option.

Each flag option has a symbolic name. The \$CIADEF macro defines the following valid names for the \$SCAN_INTRUSION service:

| Symbolic Name | Description |
|-------------------------------|---|
| CIA\$M_NOAUDIT | If set, this flag indicates that the service should instruct the security server to not audit the login failure or the break-in attempt. If the flag is set, you are expected to do your own auditing. |
| CIA\$M_IGNORE_RETURN | Specifies that the service should not wait for the return status from the security server. No return status from the server's function will be returned to the caller. |
| CIA\$M_ITEMLIST | If FALSE, the failed_user argument is a character string. If TRUE, this argument is a 32-bit item list. |
| CIA\$M_REAL_USERNAME | If set, indicates that the user name passed as the failed user name is read and known to the system. |
| CIA\$M_SECONDARY_ PASSWORD | Indicates that the failed password passed to the service was the secondary password. If the flag is clear, the password is assumed to be the primary password. |

Description

The Scan Intrusion Database service performs the following functions:

- Scans the intrusion database for intruders so that successful logins are evaded if the system is taking evasive action
- Adds login failures to the intrusion database
- Changes records in the intrusion database from suspects to intruders when the number of login failures by the specified user or from the specified source reaches the value of the LGI_BREAK_LIM system parameter

- Disables user accounts if the LGI_BRK_DISUSER flag is set and the number of login attempts on a real user has reached LGI_BRK_LIM
- Audits login failures or break-in attempts on behalf of the caller

The information that \$SCAN_INTRUSION stores in the intrusion database is based on the setting of the LGI_BRK_TERM system parameter and the information passed by the caller. For more information about how the intrusion database functions and the use of the LGI system parameters, refer to the *OpenVMS Guide to System Security*.

Required Access or Privileges

\$SCAN_INTRUSION requires the SECURITY privilege.

Required Quota None

Related Services \$DELETE_INTRUSION, \$SHOW_INTRUSION

Condition Values Returned

| SS\$_NORMAL | The service completed successfully. |
|-----------------|---|
| SS\$_ACCVIO | One or more of the arguments were not readable. |
| SS\$_BADBUFLEN | The length of one or more of the specified arguments is out of range. |
| SS\$_BADPARAM | An invalid flag was specified in the flags argument. |
| SS\$_NOSECURITY | The caller does not have SECURITY privilege. |

This service can also return any of the following messages passed from the security server:

| SECSRV\$_INSUFINFO | Not enough information is supplied to form an intrusion record. |
|------------------------------|--|
| SECSRV\$_INTRUDER | An intruder matching the information passed to the service exists in the intrusion database. |
| SECSRV\$_NOMATCH | No intruders or suspects exist that match the information passed to the service. |
| SECSRV\$_ SERVERNOTACTIVE | The security server is not currently active. Try the request again later. |
| SECSRV\$_SUSPECT | A suspect matching the information passed to the service exists in the intrusion database. |

\$SCHDWK Schedule Wakeup

Schedules the awakening (restarting) of a process that has placed itself in a state of hibernation with the Hibernate (\$HIBER) service.

Format

SYS\$SCHDWK [pidadr],[prcnam],daytim,[reptim]

C Prototype

int sys\$schdwk (unsigned int *pidadr, void *prcnam, struct _generic_64 *daytim, struct _generic_64 *reptim);

Arguments

pidadr

| OpenVMS usage: | process_id |
|----------------|---------------------|
| type: | longword (unsigned) |
| access: | modify |
| mechanism: | by reference |

Process identification (PID) of the process to be awakened. The **pidadr** argument is the address of a longword containing the PID. The **pidadr** argument can refer to a process running on the local node or a process running on another node in the OpenVMS Cluster system.

You must specify the **pidadr** argument to awaken processes in other UIC groups.

prcnam

| OpenVMS usage: | process_name |
|----------------|--|
| type: | character-coded text string |
| access: | read only |
| mechanism: | by descriptor-fixed-length string descriptor |

Name of the process to be awakened. The **prcnam** is the address of a character string descriptor pointing to the process name. A process running on the local node can be identified with a string of from 1 to 15 characters.

To identify a process on a particular node on a cluster, specify the full process name, which includes the node name as well as the process name. The full process name can contain up to 23 characters.

You can use the **prcnam** argument to awaken only processes in the same UIC group as the calling process because process names are unique to UIC groups, and the operating system uses the UIC group number of the calling process to interpret the process name specified by the **prcnam** argument. You must use the **pidadr** argument to awaken processes in other UIC groups.

daytim

| OpenVMS usage: | date_time |
|----------------|--------------|
| type: | quadword |
| access: | read only |
| mechanism: | by reference |

Time at which the process is to be awakened. The **daytim** argument is the address of a quadword containing this time in the system 64-bit time format. A positive time value specifies an absolute time at which the specified process is to be awakened. A negative time value specifies an offset (delta time) from the current time.

reptim

| OpenVMS usage: | date_time |
|----------------|---------------------|
| type: | quadword (unsigned) |
| access: | read only |
| mechanism: | by reference |

Time interval at which the wakeup request is to be repeated. The **reptim** argument is the address of a quadword containing this time interval. The time interval must be expressed in delta time format.

The time interval specified cannot be less than 10 milliseconds; if it is, \$SCHDWK automatically increases it to 10 milliseconds.

If you do not specify **reptim**, a default value of 0 is used, which specifies that the wakeup request is not to be repeated.

Description

The Schedule Wakeup service schedules the awakening of a process that has placed itself in a state of hibernation with the Hibernate (\$HIBER) service. A wakeup can be scheduled for a specified absolute time or for a delta time and can be repeated at fixed intervals.

If you specify neither the **pidadr** nor the **prcnam** argument, the wakeup request is issued on behalf of the calling process. If the longword value at address **pidadr** is 0, the PID of the target process is returned.

\$SCHDWK uses the system dynamic memory to allocate a timer queue entry.

If you issue one or more scheduled wakeup requests for a process that is not hibernating, a subsequent hibernate request by the target process completes immediately; that is, the process does not hibernate. No count of outstanding wakeup requests is maintained.

You can cancel scheduled wakeup requests that have not yet been processed by using the Cancel Wakeup (\$CANWAK) service.

If a specified absolute time value has already passed and no repeat time is specified, the timer expires at the next clock cycle (within 10 milliseconds).

Required Access or Privileges

Depending on the operation, the calling process might need one of the following privileges to use \$SCHDWK:

- GROUP privilege to schedule wakeup requests for a process in the same group unless it has the same UIC
- WORLD privilege to schedule wakeup requests for any other process in the system

Required Quota

This service uses the process's timer queue entries (TQELM) quota. If you specify an AST routine, the service uses the AST limit (ASTLM) quota of the calling process to schedule a wakeup request.

Related Services

\$ASCTIM, \$BINTIM, \$CANTIM, \$CANWAK, \$GETTIM, \$NUMTIM, \$SETIME, \$SETIMR

| SS\$_NORMAL | The service completed successfully. |
|------------------|---|
| SS\$_ACCVIO | The expiration time, repeat time, process name string, or string descriptor cannot be read by the caller, or the process identification cannot be written by the caller. |
| SS\$_EXQUOTA | The process has exceeded its AST limit quota. |
| SS\$_INCOMPAT | The remote node is running an incompatible version of the operating system. |
| SS\$_INSFMEM | The system dynamic memory is insufficient for allocating a timer queue entry. |
| SS\$_IVLOGNAM | The process name string has a length of 0 or has more than 15 characters. |
| SS\$_IVTIME | The specified delta repeat time is a positive value, or an absolute time plus delta repeat time is less than the current time. |
| SS\$_NONEXPR | The specified process does not exist, or an invalid process identification was specified. |
| SS\$_NOPRIV | The process does not have the privilege to schedule a wakeup request for the specified process. |
| SS\$_NOSUCHNODE | The process name refers to a node that is not currently recognized as part of the OpenVMS Cluster system. |
| SS\$_REMRSRC | The remote node has insufficient resources to respond to the request. (Bring this error to the attention of your system manager.) |
| SS\$_UNREACHABLE | The remote node is a member of the cluster but is not accepting requests. (This is normal for a brief period early in the system boot process.) |

\$SCHED Affect Process Scheduling

Affects process scheduling. This service is intended for use by a class scheduler process.

Format

SYS\$SCHED func ,p1 ,p2 ,p3

C Prototype

int sys\$sched (unsigned int func, unsigned int *p1, unsigned int *p2, unsigned int *p3);

Arguments

func

| OpenVMS usage: | function_code |
|----------------|---------------------|
| type: | longword (unsigned) |
| access: | write only |
| mechanism: | by value |

Function code specifying the action \$SCHED is to perform. The **func** argument is a longword containing this code.

See the Function Codes section for a list of valid function codes for \$SCHED.

| p1, p2, p3 | |
|----------------|---------------------|
| OpenVMS usage: | longword |
| type: | longword (unsigned) |
| access: | varies |
| mechanism: | varies |

The meaning of the **p1**, **p2**, and **p3** arguments depends on the function code specified in the **func** argument, and is defined in the Function Codes section.

Function Codes

This section defines each of the \$SCHED function codes and describes the values of the **p1** argument, **p2** argument, and **p3** argument for each function.

CSH\$_READ_ALL

Returns a buffer containing information, including an index, EPID, and priority, for all processes.

The format of the buffer is defined in the \$CSHDEF macro and consists of a series of CSHP fields.

The following table shows the **p1** argument, **p2** argument, and **p3** argument values for the CSH\$_READ_ALL function code:

| Argument | Access | Description |
|----------|--------|------------------------|
| p1 | Read | Address of the buffer. |

| Argument | Access | Description |
|----------|----------------|--|
| р2 р3 | Write Write | Address of the longword size of the buffer. Address of the longword size of the per-process entry. |

CSH\$_READ_NEW

Returns a buffer containing information, including an index, EPID, and priority, for all processes for which a class assignment has not been made.

The format of the buffer is defined in the \$CSHDEF macro and consists of a series of CSHP fields.

The following table shows the **p1** argument, **p2** argument, and **p3** argument values for the CSH\$_READ_NEW function code:

| Argument | Access | Description |
|----------|--------|--|
| p1 | Read | Address of the buffer. |
| թ2 | Write | Address of the longword size of the buffer. |
| p3 | Write | Address of the longword size of the per-process entry. |

The following table describes the information returned in the buffer fields for both CSH\$_READ_ALL and CSH\$_READ_NEW:

| Buffer Field | Definition |
|-----------------|---|
| CSHP\$T_ACCOUNT | Account string from the user authorization file (first eight characters). |
| CSHP\$L_CPUTIM | Process CPU time used, in 10-millisecond ticks. |
| CSHP\$L_EPID | Process ID (PID). If CSHP information is insufficient to determine the right class for a process, the PID can be used with the \$GETJPI(W) system service to obtain additional detail. |
| CSHP\$W_PIX | A unique integer assigned to the process for its duration. Applications might want to use this value to index arrays. |
| CSHP\$B_PRI | Current process priority. |
| CSHP\$B_PRIB | Base process priority. |
| CSHP\$L_STATUS | Undefined; reserved to Compaq. |

CSH\$_READ_QUANT

Returns a buffer containing information about how many ticks are left for each class. Data is returned in a series of longwords, one longword per class, starting with class number 0.

The following table defines the **p1** argument, **p2** argument, and **p3** argument values when specifying the CSH\$_READ_QUANT function code:

| Argument | Access | Description |
|----------|--------|---|
| p1 | Read | Address of the buffer. |
| p2 | Read | Address of the longword size of the buffer. |
| p3 | — | Unused. |

CSH\$_SET_ATTN_AST

Enables attention asynchronous system traps (ASTs).

The following table defines the **p1** argument, **p2** argument, and **p3** argument values when specifying the CSH\$_SET_ATTN_AST function code:

| Argument | Access | Description |
|----------|--------|-----------------------------|
| p1 | Read | Address of an AST routine. |
| p2 | Read | Access mode to deliver AST. |
| р3 | — | Unused. |

CSH\$_SET_CLASS

Places processes in classes with or without windfall capability. The caller supplies a buffer consisting of CSHC blocks.

The format of the buffer is defined in the \$CSHDEF macro. The following table describes the information contained in the buffer:

| Buffer Field | Definition |
|------------------|---|
| CSHC\$L_EPID | Process ID (PID) of the process to affect. |
| CSHC\$W_CLASS | Class into which to place the process. Class 65535 (hexadecimal FFFF) has a special interpretation: the associated process is not to be class scheduled and will, therefore, never run out of class quantum. The largest class number is 8191. |
| CSHC\$W_WINDFALL | Determines whether the process is to share windfall. A value of 1 permits the process to share windfall; a value of 0 prevents the process from sharing windfall. Values other than 0 and 1 are undefined and can cause unpredictable behavior in future releases of the operating system. |

The following table defines the **p1** argument, **p2** argument, and **p3** argument values when specifying the CSH\$_SET_CLASS function code:

| Argument | Access | Description |
|----------|--------|--|
| p1 | Read | Address of the buffer. |
| p2 | Read | Address of the longword size of the buffer. |
| p3 | Read | Address of the longword size of the entry used. Should be CSHC\$K_LENGTH or equivalent. |

CSH\$_SET_NEW

Indicates to the class scheduler that the next READ_NEW will return information about the calling process. This function should be used only in executive or kernel mode.

The following table defines the **p1** argument, **p2** argument, and **p3** argument values when specifying the CSH\$_SET_NEW function code:

| Argument | Access | Description |
|----------|--------|-----------------|
| p1 | _ | Unused. |
| թ2 | Read | PID (by value). |
| p3 | — | Unused. |

CSH\$_SET_QUANT

Establishes class quantum and enables class scheduling. The caller supplies a buffer that allocates CPU ticks to classes, one longword per class, starting with class number 0. Class-scheduled processes will have their quantum deducted from the appropriate longword, and will be removed from execution if class quantum is decremented to 0.

The following table defines the **p1** argument, **p2** argument, and **p3** argument values when specifying the CSH\$_SET_QUANT function code:

| Argument | Access | Description |
|----------|--------|---|
| p1 | Read | Address of the buffer. |
| p2 | Read | Address of the longword size of buffer. |
| p3 | — | Unused. |

CSH\$_SET_TIMEOUT

Establishes a nonstandard timeout. If the application does not issue a CSH\$_ SET_QUANT within the timeout period, all class scheduling is stopped and processes are returned to normal scheduling. The default value, 30 seconds, should be suitable for most circumstances.

The following table defines the **p1** argument, **p2** argument, and **p3** argument values when specifying the CSH\$_SET_TIMEOUT function code:

| Argument | Access | Description |
|----------|--------|-----------------------------|
| p1 | — | Unused. |
| p2 | Read | Time in seconds (by value). |
| р3 | _ | Unused. |

Description

The Affect Process Scheduling service is used by class scheduler processes to affect scheduling.

Use the **func** argument to specify which action \$SCHED is to perform.

For more information on class scheduling, refer to the *OpenVMS Programming Concepts Manual*.

Required Access or Privileges

ALTPRI is required to affect processes. Group access is required to affect processes in the same UIC group. World access is required to affect processes in different UIC groups. SYSPRV is required to set the timeout value.

Required Quota

None

Related Services \$GETJPI, \$GETJPIW, \$SETPRI

| SS\$_NORMAL | Service completed successfully. |
|-----------------|--|
| SS\$_ACCVIO | Buffer, length, or size locations not writeable. |
| SS\$_BADPARAM | Specified a class higher than currently defined, or an element size of 0 was specified. |
| SS\$_BUFFEROVF | Buffer is too small, only some data transferred. |
| SS\$_INCLASS | Returned if a process (specified by the input PID) already belongs to a scheduling class. This can happen if the process was previously class scheduled at login through the class scheduler permanent database file, or by issuing the command, SET PROCESS/SCHEDULING_ CLASS="class_name". |
| SS\$_INSFMEM | System dynamic memory is insufficient to complete the service. |
| SS\$_NOSUCHUSER | Supplied PID is not valid. |

\$SETAST Set AST Enable

Enables or disables the delivery of asynchronous system traps (ASTs) for the access mode from which the service call was issued.

Format

SYS\$SETAST enbflg

C Prototype

int sys\$setast (char enbflg);

Argument

| enbflg | |
|----------------|-----------------|
| OpenVMS usage: | boolean |
| type: | byte (unsigned) |
| access: | read only |
| mechanism: | by value |

Value specifying whether ASTs are to be enabled. The **enbfig** argument is a byte containing this value. The value 1 enables AST delivery for the calling access mode; the value 0 disables AST delivery.

Description

The Set AST Enable service enables or disables the delivery of ASTs for the access mode from which the service call was issued.

Required Access or Privileges

When an image is executing in user mode, ASTs are always enabled for more privileged access modes. If ASTs are disabled for a more privileged access mode, the operating system cannot deliver ASTs for less privileged access modes until ASTs are enabled once again for the more privileged access mode. Therefore, a process that has disabled ASTs for a more privileged access mode must reenable ASTs for that mode before returning to a less privileged access mode.

Required Quota

None

Related Services \$DCLAST, \$SETPRA

| SS\$_WASCLR | The service completed successfully. AST delivery was previously disabled for the calling access mode. |
|-------------|---|
| SS\$_WASSET | The service completed successfully. AST delivery was previously enabled for the calling access mode. |

\$SETCLUEVT Set Cluster Event

Establishes a request for notification when an OpenVMS Cluster configuration event occurs.

Format

SYS\$SETCLUEVT event ,astadr ,[astprm] ,[acmode] ,[handle]

C Prototype

int sys\$setcluevt (unsigned int event, void (*astadr)(__unknown_params), int astprm, unsigned int acmode, struct _generic_64 *handle);

Arguments

event

| OpenVMS usage: | event_code |
|----------------|---------------------|
| type: | longword (unsigned) |
| access: | read only |
| mechanism: | by value |

Event code indicating the type of cluster configuration event for which an AST is to be delivered. The **event** argument is a value indicating which type of event is of interest.

Each event type has a symbolic name. The \$CLUEVTDEF macro defines the following symbolic names:

| Symbolic Name | Description |
|------------------|--|
| CLUEVT\$C_ADD | One or more OpenVMS nodes have been added to the OpenVMS Cluster system. |
| CLUEVT\$C_REMOVE | One or more OpenVMS nodes have been removed from the OpenVMS Cluster system. |

astadr

| OpenVMS usage: | ast_procedure |
|----------------|------------------------------|
| type: | procedure value |
| access: | call without stack unwinding |
| mechanism: | by reference |

Notification AST routine to receive control after a change in OpenVMS Cluster configuration occurs.

astprm

| OpenVMS usage: | user_arg |
|----------------|---------------------|
| type: | longword (unsigned) |
| access: | read only |
| mechanism: | by value |

Optional AST parameter to be passed to the AST service routine. The **astprm** argument is a longword value containing the AST parameter.

System Service Descriptions \$SETCLUEVT

acmode OpenVMS usage: access_mode type: longword (un

type:longword (unsigned)access:read onlymechanism:by value

Optional access mode at which the configuration event AST is to execute. The **acmode** argument is a longword containing the access mode.

Each access mode has a symbolic name. The **\$PSLDEF** macro defines the following symbols for the four access modes:

| Symbol | Access Mode |
|---------------|-------------|
| PSL\$C_KERNEL | Kernel |
| PSL\$C_EXEC | Executive |
| PSL\$C_SUPER | Supervisor |
| PSL\$C_USER | User |

The value of the access mode must not be more privileged than the access mode of the caller.

handle

| OpenVMS usage: | identifier |
|----------------|---------------------|
| type: | quadword (unsigned) |
| access: | write only |
| mechanism: | by reference |

Optional identifier to receive a value that uniquely identifies this AST request. \$SETCLUEVT sets this handle to a unique value so that it can later be used to identify the request in the \$CLRCLUEVT and \$TSTCLUEVT services.

Description

The Set Cluster Event service establishes a request for notification when a cluster configuration event occurs. The service establishes only one AST notification for a configuration event. To receive AST notification for all cluster configuration events, the \$SETCLUEVT service must be reissued within the notification AST routine.

The service will verify that the input parameters specify a valid request, allocate appropriate data structures to hold the request, and enqueue the request for notification.

You must specify an event type and an AST address. You can specify an AST parameter, the access mode, and an address into which to place the handle of this request.

Errors will be returned in the following cases:

- If quotas are exceeded, an error identifying the specific quota will be returned. It is important to note that this routine will return an error and will not retry an attempt to get quota if quota is exhausted on the first attempt. See the Condition Values Returned section for types of errors that can be returned.
- If the **astadr** argument is omitted, SS\$_BADPARAM will be returned.
- If the **event** argument is omitted or incorrectly specified, SS\$_BADPARAM will be returned.

- If the access mode parameter is more privileged than the mode of the caller, the mode of the caller will be used.
- If specified, the **handle** argument must be readable and writable from the mode of the caller. SS\$_ACCVIO is returned if this is not the case.

Required Access or Privileges None Required Quota None

Related Services \$CLRCLUEVT, \$TSTCLUEVT

| SS\$_NORMAL | The service completed successfully. |
|---------------|--|
| SS\$_ACCVIO | Unable to process parameters for improper use. |
| SS\$_BADPARAM | The event was improperly specified. |
| SS\$_EXASTLM | The process exceeded its quota for outstanding AST requests. |
| SS\$_INSFMEM | The system dynamic memory is insufficient to complete the service. |

\$SETDDIR Set Default Directory

Allows you to read and change the default directory string for the process.

Format

SYS\$SETDDIR [new-dir-addr],[length-addr],[cur-dir-addr]

C Prototype

int sys\$setddir (void *newdiraddr, unsigned short int *lengthaddr, void *curdiraddr);

Arguments

| new-dir-addr |
|--------------|
|--------------|

| OpenVMS usage: | char_string |
|----------------|--|
| type: | character-coded text string |
| access: | read only |
| mechanism: | by descriptor-fixed-length string descriptor |

A descriptor of the new default directory. The **new-dir-addr** argument is the address of the descriptor that points to the buffer containing the new directory specification that RMS will use to set the new process-default directory. If the default directory is not to be changed, the value of the **new-dir-addr** argument should be 0.

length-addr

| OpenVMS usage: | word_unsigned |
|----------------|-----------------|
| type: | word (unsigned) |
| access: | write only |
| mechanism: | by reference |

A word that is to receive the length of the current default directory. The **lengthaddr** argument is the address of the word that will receive the length. If you do not want this value returned, specify the value 0.

cur-dir-addr

| OpenVMS usage: | char_string |
|----------------|--|
| type: | character-coded text string |
| access: | write only |
| mechanism: | by descriptor-fixed-length string descriptor |

A descriptor of a buffer that is to receive the current default directory string. The **cur-dir-addr** argument is the address of the descriptor that points to the buffer area that is to receive the current directory string.

Description

The Set Default Directory service allows you to read and change the default directory string for the process. You should restore the previous default directory string to its original state unless you want the changed default directory string to last beyond the exit of your image. The new directory name string is checked for correct syntax.

There is no predefined macro of the form \$SETDDIR_G or \$SETDDIR_S to call this service.

On Alpha systems, the Set Default Directory service attempts to replace the default directory string with a DID abbreviation if the length of the resulting default directory exceeds 255 characters. If this happens, then in addition to the normal syntax check, the entire path to that specification, including the device, is verified and must exist for the call to succeed.

Required Access or Privileges

None

Required Quota None

none

Related Services

\$ALLOC, \$ASSIGN, \$BRKTHRU, \$BRKTHRUW, \$CANCEL, \$CREMBX, \$DALLOC, \$DASSGN, \$DELMBX, \$DEVICE_SCAN, \$DISMOU, \$GETDVI, \$GETDVIW, \$GETMSG, \$GETQUI, \$GETQUIW, \$INIT_VOL, \$MOUNT, \$PUTMSG, \$QIO, \$QIOW, \$SNDERR, \$SNDJBC, \$SNDJBCW, \$SNDOPR

| RMS\$_NORMAL | The service completed successfully. |
|--------------|---------------------------------------|
| RMS\$_DIR | The directory name contains an error. |
| RMS\$_IAL | The argument list is invalid. |

\$SETDFPROT Set Default File Protection

Allows you to read and write the default file protection for the process.

Format

SYS\$SETDFPROT [new-def-prot-addr], [cur-def-prot-addr]

C Prototype

int sys\$setdfprot (unsigned short int *newdefprotaddr, unsigned short int *curdefprotaddr);

Arguments

| new-def-prot-addr | |
|-------------------|-----------------|
| OpenVMS usage: | file_protection |
| type: | word (unsigned) |
| access: | read only |
| mechanism: | by reference |

A word that specifies the new default file protection specification. The **new-def-prot-addr** argument is the address of the word that specifies the desired protection. If you do not want the process-default file protection to be changed, specify the value 0.

cur-def-prot-addr

| OpenVMS usage: | file_protection |
|----------------|-----------------|
| type: | word (unsigned) |
| access: | write only |
| mechanism: | by reference |

A word that is to receive the current default file protection specification. The **cur-def-prot-addr** argument is the address of the word that receives the current process-default protection. If you do not want the current default file protection, specify the value 0.

Description

The Set Default File Protection service allows you to read and write the default file protection for the process. You should restore the old default file protection specification unless you want the changed default to last beyond the exit of your image.

There is no predefined macro of the form \$SETDEFPROT_G or \$SETDEFPROT_S to call this service.

Required Access or Privileges

None

Required Quota None

Related Services

\$ALLOC, \$ASSIGN, \$BRKTHRU, \$BRKTHRUW, \$CANCEL, \$CREMBX, \$DALLOC, \$DASSGN, \$DELMBX, \$DEVICE_SCAN, \$DISMOU, \$GETDVI, \$GETDVIW, \$GETMSG, \$GETQUI, \$GETQUIW, \$GET_SECURITY, \$INIT_VOL, \$MOUNT, \$PUTMSG, \$QIO, \$QIOW, \$SET_SECURITY, \$SNDERR, \$SNDJBC, \$SNDJBCW, \$SNDOPR

| RMS\$_NORMAL | The service completed successfully. |
|--------------|-------------------------------------|
| RMS\$_IAL | The argument list is invalid. |

\$SETEF Set Event Flag

Sets an event flag in a local or common event flag cluster. The condition value returned by \$SETEF indicates whether the specified flag was previously set or clear. After the event flag is set, processes waiting for the event flag to be set resume execution.

Format

SYS\$SETEF efn

C Prototype

int sys\$setef (unsigned int efn);

Argument

efn

| OpenVMS usage: | ef_number |
|----------------|---------------------|
| type: | longword (unsigned) |
| access: | read only |
| mechanism: | by value |

Number of the event flag to be set. The **efn** argument is a longword containing this number; however, \$SETEF uses only the low-order byte.

Two local event flag clusters are local to the process: cluster 0 and cluster 1. Cluster 0 contains event flag numbers 0 to 31, and cluster 1 contains event flag numbers 32 to 63.

There are two common event flag clusters: cluster 2 and cluster 3. Cluster 2 contains event flag numbers 64 to 95, and cluster 3 contains event flag numbers 96 to 127.

| SS\$_WASCLR | The service completed successfully. The specified event flag was previously 0. |
|--------------|---|
| SS\$_WASSET | The service completed successfully. The specified event flag was previously 1. |
| SS\$_ILLEFC | You specified an illegal event flag number. |
| SS\$_UNASEFC | The process is not associated with the cluster containing the specified event flag. |

\$SETEXV Set Exception Vector

Assigns a condition handler address to the primary, secondary, or last chance exception vectors, or removes a previously assigned handler address from any of these three vectors.

Format

SYS\$SETEXV [vector],[addres],[acmode],[prvhnd]

C Prototype

int sys\$setexv (unsigned int vector, int (*addres)(__unknown_params), unsigned int acmode, void *(*(prvhnd)));

Arguments

vector

| OpenVMS usage: | longword_unsigned |
|----------------|---------------------|
| type: | longword (unsigned) |
| access: | read only |
| mechanism: | by value |

Vector for which a condition handler is to be established or removed. The **vector** argument is a longword value. The value 0 (the default) specifies the primary exception vector; the value 1, the secondary vector; and the value 2, the last chance exception vector.

addres

| OpenVMS usage: | procedure |
|----------------|------------------------------|
| type: | procedure value |
| access: | call without stack unwinding |
| mechanism: | by reference |

Condition handler address to be established for the exception vector specified by the **vector** argument. The **addres** argument is a longword value containing the address of the condition handler routine.

If you do not specify **addres** or specify it as the value 0, the condition handler address already established for the specified vector is removed; that is, the contents of the longword vector is set to 0.

acmode

| OpenVMS usage: | access_mode |
|----------------|---------------------|
| type: | longword (unsigned) |
| access: | read only |
| mechanism: | by value |

Access mode for which the exception vector is to be modified. The **acmode** argument is a longword containing the access mode. The \$PSLDEF macro defines symbols for the four access modes.

The most privileged access mode used is the access mode of the caller. Exception vectors for access modes more privileged than the caller's access mode cannot be modified.

| prvhnd | |
|----------------|---------------------|
| OpenVMS usage: | procedure value |
| type: | longword (unsigned) |
| access: | write only |
| mechanism: | by reference |

Previous condition handler address contained by the specified exception vector. The **prvhnd** argument is the address of a longword into which \$SETEXV writes the handler's procedure value.

Description

The Set Exception Vector service (1) assigns a condition handler address to the primary, secondary, or last chance exception vectors or (2) removes a previously assigned handler address from any of these three vectors. A process cannot modify a vector associated with a more privileged access mode.

The operating system provides two different methods for establishing condition handlers:

- Using the call stack associated with each access mode. Each call frame includes a longword to contain the address of a condition handler associated with that frame.
- On VAX systems, the RTL routine LIB\$ESTABLISH establishes a condition handler; the RTL routine LIB\$REVERT removes a handler.
- Using the software exception vectors (by using \$SETEXV) associated with each access mode. These vectors are set aside in the control region (P1 space) of the process.

The modular properties associated with the first method do not apply to the second. The software exception vectors are intended primarily for performance monitors and debuggers. For example, the primary exception vector and the last chance exception vector are used by the OpenVMS Debugger for user mode access, and DCL uses the last chance exception vector for supervisor mode access.

User mode exception vectors are canceled at image exit.

Required Access or Privileges

None

Required Quota

None

Related Services \$DCLCMH, \$SETSFM, \$UNWIND

| SS\$_NORMAL | The service completed successfully. |
|-------------|--|
| SS\$_ACCVIO | The longword to receive the previous contents of |
| | the vector cannot be written by the caller. |

\$SETIME Set System Time

Changes the value of, or recalibrates, the system time. On Alpha systems, this service accepts 64-bit addresses.

Format

SYS\$SETIME [timadr]

C Prototype

int sys\$setime (struct _generic_64 *timadr);

Argument

| timadr | |
|----------------|------------------------------------|
| OpenVMS usage: | date_time |
| type: | quadword (unsigned) |
| access: | read only |
| mechanism: | by 32- or 64-bit reference (Alpha) |
| | by 32-bit reference (VAX) |

New absolute time value for the system time, specifying the number of 100nanosecond intervals since 00:00 o'clock, November 17, 1858. The **timadr** argument is the 32-bit address (on VAX systems) or the 32- or 64-bit address (on Alpha systems) of a quadword containing the new system time value. A negative (delta) time value is invalid.

If you do not specify the value of **timadr** or specify it as 0, \$SETIME recalibrates the system time using the time-of-year clock.

Description

The Set System Time service (1) changes the value of or (2) recalibrates the system time, which is defined by a quadword value that specifies the number of 100-nanosecond intervals since 00:00 o'clock, November 17, 1858.

System time is the reference used for nearly all timer-related software activities in the operating system. After changing or recalibrating the system clock, \$SETIME updates the timer queue by adjusting each element in the timer queue by the difference between the previous system time and the new system time.

The \$SETIME service saves the new time (for future bootstrap operations) in the system image SYS\$SYSTEM:SYS.EXE on VAX systems or SYS\$LOADABLE_IMAGES:SYS\$BASE_IMAGE.EXE on Alpha systems. To save the time, the service assigns a channel to the system boot device and calls \$QIOW. You need the LOG_IO user privilege to perform this operation.

Required Access or Privileges

To set system time, the calling process must have OPER, LOG_IO, and SYSPRV privileges.

Required Quota

None

System Service Descriptions \$SETIME

Related Services

\$ASCTIM, \$BINTIM, \$CANTIM, \$CANWAK, \$GETTIM, \$NUMTIM, \$SCHDWK, \$SETIMR

| SS\$_NORMAL | The service completed successfully. |
|---------------|---|
| SS\$_ACCVIO | The quadword that contains the new system time value cannot be read by the caller. |
| SS\$_IVTIME | The caller specified no time value or a negative time value and an invalid processor clock was found. |
| SS\$_NOIOCHAN | No I/O channel is available for assignment. |
| SS\$_NOPRIV | The process does not have the privileges to set the system time. |

\$SETIMR Set Timer

Sets the timer to expire at a specified time.

On Alpha systems, this service accepts 64-bit addresses.

Format

SYS\$SETIMR [efn] ,daytim ,[astadr] ,[reqidt] ,[flags]

C Prototype

Arguments

efn

| OpenVMS usage: | ef_number |
|----------------|---------------------|
| type: | longword (unsigned) |
| access: | read only |
| mechanism: | by value |

Event flag to be set when the timer expires. The **efn** argument is a longword value containing the number of the event flag; however, \$SETIMR uses only the low-order byte.

If you do not specify **efn**, event flag 0 is set.

When \$SETIMR first executes, it clears the specified event flag or event flag 0.

daytim

| OpenVMS usage: | date_time |
|----------------|-----------------------------|
| type: | quadword |
| access: | read only |
| mechanism: | by 64-bit reference (Alpha) |
| | by 32-bit reference (VAX) |

Time at which the timer expires. The **daytim** argument is the 64-bit address (on Alpha systems) or the 32-bit address (on VAX systems) of a quadword time value. A positive time value specifies an absolute time at which the timer expires; a negative time value specifies an offset (delta time) from the current time.

astadr

| OpenVMS usage: | ast_procedure |
|----------------|------------------------------|
| type: | procedure value |
| access: | call without stack unwinding |
| mechanism: | by 64-bit reference (Alpha) |
| | by 32-bit reference (VAX) |

AST service routine that is to execute when the timer expires. The **astadr** argument is the 64-bit address (on Alpha systems) or the 32-bit address (on VAX systems) of the procedure value of this routine. If you do not specify the value of **astadr** or specify it as 0 (the default), no AST routine executes.

The AST routine, if specified, executes at the access mode of the caller.

| reqidt | |
|----------------|---------------------|
| OpenVMS usage: | user_arg |
| type: | longword (unsigned) |
| access: | read only |
| mechanism: | by value |

Identification of the timer request. The **reqidt** argument is a longword value containing a number that uniquely identifies the timer request. If you do not specify **reqidt**, the value 0 is used.

To cancel a timer request, the identification of the timer request (as specified by **reqidt** in \$SETIMR) is passed to the Cancel Timer (\$CANTIM) service (as the **reqidt** argument).

If you want to cancel specific timer requests but not all timer requests, be sure to specify a nonzero value for **reqidt** in the \$SETIMR call; \$CANTIM interprets an identification value of 0 as a request to cancel all timer requests.

You can specify unique values for **reqidt** for each timer request or give the same value to related timer requests. This permits selective canceling of a single timer request, a group of related timer requests, or all timer requests.

If you specify the **astadr** argument in the \$SETIMR call, the value specified by the **reqidt** argument is passed as a parameter to the AST routine. If the AST routine requires more than one parameter, specify an address for the value of **reqidt**; the AST routine can then interpret that address as the beginning of a list of parameters.

flags

| OpenVMS usage: | mask_longword |
|----------------|---------------------|
| type: | longword (unsigned) |
| access: | read only |
| mechanism: | by value |

Longword of bit flags for the set timer operation. Currently, only bit 0 is used for the **flags** argument. When the low bit (bit 0) is set, it indicates that this timer request should be in units of CPU time, rather than elapsed time. When bit 0 is clear (the default), the timer request is in units of elapsed time. The **flags** argument is optional.

Description

The Set Timer service sets the timer to expire at a specified time. When the timer expires, an event flag is set and (optionally) an AST routine executes. This service requires dynamic memory and executes at the access mode of the caller, as does the AST routine if one is specified.

Required Access or Privileges

None

Required Quota

This service uses the process's timer queue entries (TQELM) quota. If you specify an AST routine, the service uses the AST limit (ASTLM) quota of the process.

Related Services

\$ASCTIM, \$BINTIM, \$CANTIM, \$CANWAK, \$GETTIM, \$NUMTIM, \$SCHDWK, \$SETIME

| SS\$_NORMAL | The service completed successfully. |
|--------------|---|
| SS\$_ACCVIO | The expiration time cannot be read by the caller. |
| SS\$_EXQUOTA | The process exceeded its quota for timer entries or its AST limit quota; or the system dynamic memory is insufficient for completing the request. |
| SS\$_ILLEFC | You specified an illegal event flag number. |
| SS\$_INSFMEM | The dynamic memory is insufficient for allocating a timer queue entry. |
| SS\$_UNASEFC | The process is not associated with the cluster containing the specified event flag. |

\$SETPRA Set Power Recovery AST

Establishes a routine to receive control after a power recovery is detected.

Format

SYS\$SETPRA astadr ,[acmode]

C Prototype

int sys\$setpra (int (*astadr)(__unknown_params), unsigned int acmode);

Arguments

astadr

| OpenVMS usage: | ast procedure |
|----------------|------------------------------|
| type: | procedure value |
| access: | call without stack unwinding |
| mechanism: | by reference |

Power recovery AST routine to receive control when a power recovery is detected. The **astadr** argument is the address of this routine.

If you specify **astadr** as the value 0, an AST is not delivered to the process when a power recovery is detected.

The system passes one parameter to the specified AST routine. This parameter is a longword value containing the length of time that the power was off, expressed as the number of 1/100th-of-a-second intervals that have elapsed.

acmode

| OpenVMS usage: | access_mode |
|----------------|---------------------|
| type: | longword (unsigned) |
| access: | read only |
| mechanism: | by value |

Access mode at which the power recovery AST routine is to execute. The **acmode** argument is a longword containing the access mode. The \$PSLDEF macro defines symbols for the access modes.

The most privileged access mode used is the access mode of the caller.

Description

The Set Power Recovery AST service establishes a routine to receive control after a power recovery is detected.

You can specify only one power recovery AST routine for a process. The AST entry point address is cleared at image exit.

The entry and exit conventions for the power recovery AST routine are the same as for all AST service routines.

Required Access or Privileges None

Required Quota

One unit of quota is deducted from the process's ASTLM.

Related Services

\$DCLAST, \$SETAST

For more information, refer to the chapter on AST services in the *OpenVMS Programming Concepts Manual*.

Condition Values Returned

SS\$_NORMALThe service completed successfully.SS\$_EXQUOTAThe process exceeded its quota for outstanding
AST requests.

\$SETPRI Set Priority

Changes the base priority of the process. The base priority is used to determine the order in which executable processes are to run.

Format

SYS\$SETPRI [pidadr], [prcnam], pri, [prvpri], [nullarg], [nullarg]

C Prototype

int sys\$setpri (unsigned int *pidadr, void *prcnam, unsigned int pri, unsigned int *prvpri, unsigned int *pol, unsigned int *prvpol);

Arguments

pidadr

| OpenVMS usage: | process_id |
|----------------|---------------------|
| type: | longword (unsigned) |
| access: | modify |
| mechanism: | by reference |

Process identification (PID) of the process whose priority is to be set. The **pidadr** argument is the address of the PID. The **pidadr** argument can refer to a process running on the local node or a process running on another node in the cluster.

prcnam

| OpenVMS usage: | process_name |
|----------------|--|
| type: | character-coded text string |
| access: | read only |
| mechanism: | by descriptor-fixed-length string descriptor |

Process name of the process whose priority is to be changed. The **prcnam** argument is the address of a character string descriptor pointing to the process name.

A process running on the local node can be identified with a 1- to 15-character string. To identify a process on a particular node on a cluster, specify the full process name, which includes the node name as well as the process name. The full process name can contain up to 23 characters.

You can use the **prcnam** argument only on behalf of processes in the same UIC group as the calling process. To set the priority for processes in other groups, you must specify the **pidadr** argument.

priOpenVMS usage:longword_unsignedtype:longword (unsigned)access:read onlymechanism:by value

New base priority to be established for the process. The **pri** argument is a longword value containing the new priority. Priorities that are not real time are in the range 0 through 15; real-time priorities are in the range 16 through 31.

If the specified priority is higher than the base priority of the target process, and if the caller does not have ALTPRI privilege, then the base priority of the target process is used.

prvpri

| OpenVMS usage: | longword_unsigned |
|----------------|---------------------|
| type: | longword (unsigned) |
| access: | write only |
| mechanism: | by reference |

Base priority of the process before the call to \$SETPRI. The **prvpri** argument is the address of a longword into which \$SETPRI writes the previous base priority of the process.

policy

| OpenVMS usage: | longword_unsigned |
|----------------|---------------------|
| type: | longword (unsigned) |
| access: | read only |
| mechanism: | by reference |

On Alpha systems, address of a longword containing the new scheduling policy for the process.

The \$JPIDEF macro defines the following symbols for the **policy** argument:

| Symbol | Meaning |
|------------------------|---|
| JPI\$K_DEFAULT_POLICY | The normal scheduling policy. The priority interval for this policy is defined as $[0n]$, such that priorities $[015]$ are interactive and priorities $[16n]$ are real time. |
| JPI\$K_PSX_FIFO_POLICY | POSIX FIFO scheduling policy. The priority interval for this policy is defined as [<i>nm</i>] real-time priorities. |
| JPI\$K_PSX_RR_POLICY | POSIX round-robin policy. The priority interval for this policy is defined as $[nm]$ real-time priorities. |

prvpol

| OpenVMS usage: | longword_unsigned |
|----------------|---------------------|
| type: | longword (unsigned) |
| access: | write only |
| mechanism: | by reference |

On Alpha systems, address of a longword into which the previous scheduling policy for the process is written. If the **policy** argument is null, no change in policy is requested and **prvpol** returns the current policy.

The valid priority intervals for specific scheduling policies might change in the future. Applications should, therefore, not use embedded numeric constants for scheduling priority, but should use the appropriate \$GETSYI item codes to fetch the legal priority intervals. The application can then dynamically select a priority value that is within the interval. The \$GETSYI item codes are:

- SYI\$_DEF_PRIO_MAX, SYI\$_DEF_PRIO_MIN
- SYI\$_PSXFIFO_PRIO_MAX, SYI\$_PSXFIFO_PRIO_MIN

• SYI\$_PSXRR_PRIO_MAX, SYI\$_PSXRR_PRIO_MIN

See the Item Codes section of the \$GETSYI service description for more information about these item codes.

| nullarg | |
|----------------|---------------------|
| OpenVMS usage: | null_arg |
| type: | longword (unsigned) |
| access: | read only |
| mechanism: | by value |

Placeholding argument reserved to Compaq.

Description

The Set Priority service changes the base priority of the process or, optionally, changes the scheduling policy of the process. The base priority is used to determine the order in which executable processes are to run.

The scheduling policy denotes the following:

- The basic scheduling discipline (FIFO, round-robin, and so forth).
- The preemption/compensation rules by which a running process is descheduled in favor of another process and, ultimately, rescheduled.

A source process can modify the priority or scheduling policy of a target process if *any* of the following are true:

- The source and target processes are in the same job tree.
- The source and target processes have the same UIC.
- The source process has WORLD privilege enabled.
- The source and target processes are in the same process group.

The value to which the priority of a process can be set can be subject to limitations. If the source has ALTPRI privilege enabled, the target can be set to any valid priority. Otherwise, the priority value specified by the source process is compared to the authorized priority of the target process and the smaller of the two values is used as the new base priority of the target process.

If you specify neither the **pidadr** nor the **prcnam** argument, \$SETPRI sets the base priority of the calling process.

If the longword at address **pidadr** is the value 0, the PID of the target process is returned.

The base priority of a process remains in effect until specifically changed or until the process is deleted.

To determine the priority set by the \$SETPRI service, use the Get Job/Process Information (\$GETJPI) service.

Required Access or Privileges

Depending on the operation, the calling process might need one of the following privileges to use \$SETPRI:

- GROUP privilege to change the priority of a process in the same group, unless the target process has the same UIC as the calling process.
- WORLD privilege to change the priority of any other process in the system.

• ALTPRI privilege to set any process's priority to a value greater than the target process's initial base priority. If a process does not have ALTPRI privilege, the priority value specified by the source process is compared to the authorized priority of the target process and the smaller of the two values is used as the new base priority of the target process.

Required Quota

None

Related Services

\$CANEXH, \$CREPRC, \$DCLEXH, \$DELPRC, \$EXIT, \$FORCEX, \$GETJPI, \$GETJPIW, \$HIBER, \$PROCESS_SCAN, \$RESUME, \$SETPRN, \$SETPRV, \$SETRWM, \$SUSPND, \$WAKE

| SS\$_NORMAL | The service completed successfully. |
|------------------|---|
| SS\$_ACCVIO | The process name string or string descriptor cannot be read by the caller, or the process identification or previous priority longword cannot be written by the caller. |
| SS\$_ILLPOLICY | An invalid scheduling policy was specified. |
| SS\$_ILLPRIPOL | Setting the process to the specified priority and/or policy would result in an illegal policy/priority combination. The illegal combination can occur between the SETPRI policy and priority parameters themselves, or it can occur between either of the parameters and the current policy and/or priority of the target process. |
| SS\$_INCOMPAT | The remote node is running an incompatible version of the operating system. |
| SS\$_IVLOGNAM | The process name string has a length of 0 or has more than 15 characters. |
| SS\$_NONEXPR | The specified process does not exist, or an invalid process identification was specified. |
| SS\$_NOPRIV | The process does not have the privilege to affect other processes. |
| SS\$_NOSUCHNODE | The process name refers to a node that is not currently recognized as part of the cluster. |
| SS\$_REMRSRC | The remote node has insufficient resources to respond to the request. (Bring this error to the attention of your system manager.) |
| SS\$_UNREACHABLE | The remote node is a member of the cluster but is not accepting requests. (This is normal for a brief period early in the system boot process.) |
| | |

\$SETPRN Set Process Name

Allows a process to establish or to change its own process name.

Format

SYS\$SETPRN [prcnam]

C Prototype

int sys\$setprn (void *prcnam);

Argument

prcnam

| OpenVMS usage: | process_name |
|----------------|--|
| type: | character-coded text string |
| access: | read only |
| mechanism: | by descriptor-fixed-length string descriptor |

Process name to be given to the calling process. The **prcnam** argument is the address of a character string descriptor pointing to a 1- to 15-character process name string. If you do not specify **prcnam**, the calling process is given no name.

Description

The Set Process Name service allows a process to establish or to change its own process name, which remains in effect until you change it (using \$SETPRN) or until the process is deleted. Process names provide an identification mechanism for processes executing with the same group number. A process can also be identified by its process identification (PID).

Required Access or Privileges

None

Required Quota

None

Related Services

\$CANEXH, \$CREPRC, \$DCLEXH, \$DELPRC, \$EXIT, \$FORCEX, \$GETJPI, \$GETJPIW, \$HIBER, \$PROCESS_SCAN, \$RESUME, \$SETPRI, \$SETPRV, \$SETRWM, \$SUSPND, \$WAKE

| SS\$_NORMAL | The service completed successfully. |
|---------------|--|
| SS\$_ACCVIO | The process name string or string descriptor cannot be read by the caller. |
| SS\$_DUPLNAM | The specified process name duplicates one already specified within that group. |
| SS\$_IVLOGNAM | The specified process name has a length of 0 or has more than 15 characters. |

\$SETPRT Set Protection on Pages

Allows a process to change the protection on a page or range of pages.

Format

SYS\$SETPRT inadr ,[retadr] ,[acmode] ,prot ,[prvprt]

C Prototype

int sys\$setprt (struct _va_range *inadr, struct _va_range *retadr, unsigned int acmode, unsigned int prot, unsigned char *prvprt);

Arguments

| inadr | |
|----------------|---------------------|
| OpenVMS usage: | address_range |
| type: | longword (unsigned) |
| access: | read only |
| mechanism: | by reference |

Starting and ending virtual addresses of the range of pages whose protection is to be changed. The **inadr** argument is the address of a 2-longword array containing, in order, the starting and ending process virtual addresses.

Addresses are adjusted up or down to fall on CPU-specific page boundaries. Only the virtual page number portion of each virtual address is used; the low-order byte-within-page bits are ignored.

If the starting and ending virtual addresses are the same, the protection is changed for a single page.

retadr

| OpenVMS usage: | address_range |
|----------------|--|
| type: | longword (unsigned) |
| access: | write only |
| mechanism: | by reference—array reference or descriptor |

Starting and ending virtual addresses of the range of pages whose protection was actually changed by \$SETPRT. The **retadr** argument is the address of a 2-longword array containing, in order, the starting and ending process virtual addresses.

If an error occurs while the protection is being changed, \$SETPRT writes into **retadr** the range of pages that were successfully changed before the error occurred. If no pages were affected before the error occurred, \$SETPRT writes the value -1 into each longword of the 2-longword array.

acmode

| OpenVMS usage: | access_mode |
|----------------|---------------------|
| type: | longword (unsigned) |
| access: | read only |
| mechanism: | by value |

Access mode associated with the call to \$SETPRT. The **acmode** argument is a longword containing the access mode. The \$PSLDEF macro defines symbols for the access modes.

The \$SETPRT service uses whichever of the following two access modes is least privileged: (1) the access mode specified by **acmode** or (2) the access mode of the caller. To change the protection of any page in the specified range, the resultant access mode must be equal to or more privileged than the access mode of the owner of that page.

prot

| OpenVMS usage: | page_protection |
|----------------|---------------------|
| type: | longword (unsigned) |
| access: | read only |
| mechanism: | by value |

Page protection to be assigned to the specified pages. The **prot** argument is a longword value containing the protection code. Only bits 0 to 3 are used; bits 4 to 31 are ignored.

The \$PRTDEF macro defines the following symbolic names for the protection codes:

| Symbol | Description |
|-------------|----------------------------------|
| PRT\$C_NA | No access |
| PRT\$C_KR | Kernel read only |
| PRT\$C_KW | Kernel write |
| PRT\$C_ER | Executive read only |
| PRT\$C_EW | Executive write |
| PRT\$C_SR | Supervisor read only |
| PRT\$C_SW | Supervisor write |
| PRT\$C_UR | User read only |
| PRT\$C_UW | User write |
| PRT\$C_ERKW | Executive read; kernel write |
| PRT\$C_SRKW | Supervisor read; kernel write |
| PRT\$C_SREW | Supervisor read; executive write |
| PRT\$C_URKW | User read; kernel write |
| PRT\$C_UREW | User read; executive write |
| PRT\$C_URSW | User read; supervisor write |

OpenVMS Alpha systems convert PRT\$C_NA to the next highest protection, kernel-read.

If you specify the protection as the value 0, the protection defaults to kernel read only.

prvprt

| OpenVMS usage: | page_protection |
|----------------|-----------------|
| type: | byte (unsigned) |
| access: | write only |
| mechanism: | by reference |

Protection previously assigned to the last page in the range. The **prvprt** argument is the address of a byte into which \$SETPRT writes the protection of this page. The **prvprt** argument is useful only when protection for a single page is being changed.

Description

The Set Protection on Pages service allows a process to change the protection on a page or range of pages.

Required Access or Privileges

None

Required Quota

If a process changes the protection for any pages in a private section from read only to read/write, \$SETPRT uses the paging file (PGFLQUOTA) quota of the process.

For pages in global sections, the new protection can alter only copy-on-reference pages.

Related Services

\$ADJSTK, \$ADJWSL, \$CRETVA, \$CRMPSC, \$DELTVA, \$DGBLSC, \$EXPREG, \$LCKPAG, \$LKWSET, \$MGBLSC, \$PURGWS, \$SETSTK, \$SETSWM, \$ULKPAG, \$ULWSET, \$UPDSEC, \$UPDSECW

| SS\$_NORMAL | The service completed successfully. |
|----------------|---|
| SS\$_ACCVIO | The input address array cannot be read by the caller; the output address array or the byte to receive the previous protection cannot be written by the caller; or an attempt was made to change the protection of a nonexistent page. |
| SS\$_EXQUOTA | The process exceeded its paging file quota while changing a page in a read-only private section to a read/write page. |
| SS\$_IVPROTECT | The specified protection code has a numeric value of 1, less than 0, or greater than 15. |
| SS\$_LENVIO | A page in the specified range is beyond the end of the program or control region. |
| SS\$_NOPRIV | A page in the specified range is in the system address space; an attempt was made to change the protection of a valid global page, of an invalid global noncopy-on-reference page, or a PFN global or private page. |
| SS\$_PAGOWNVIO | The process attempted to change the protection on a page owned by a more privileged access mode. |

\$SETPRT_64 (Alpha Only) Set Protection on Pages

On Alpha systems, allows a process to change the protection on a page or range of pages.

This service accepts 64-bit addresses.

Format

SYS\$SETPRT_64 start_va_64 ,length_64 ,acmode ,prot ,return_va_64 ,return_length_64 ,return_prot_64

C Prototype

int sys\$setprt_64 (void *start_va_64, unsigned __int64 length_64, unsigned int acmode, unsigned int prot, void *(*(return_va_64)), unsigned __int64 *return_length_64, unsigned int *return_prot_64);

Arguments

start_va_64

| OpenVMS usage: | address |
|----------------|------------------|
| type: | quadword address |
| access: | read only |
| mechanism: | by value |

The starting virtual address of the range of pages whose protection is to be changed. The specified virtual address will be rounded down to a CPU-specific boundary.

length_64

| OpenVMS usage: | byte count |
|----------------|---------------------|
| type: | quadword (unsigned) |
| access: | read only |
| mechanism: | by value |

Length of the virtual address space whose protection is to be changed. The specified length will be rounded up to a CPU-specific page boundary so that it includes all CPU-specific pages in the requested range.

acmode

| OpenVMS usage: | access_mode |
|----------------|---------------------|
| type: | longword (unsigned) |
| access: | read only |
| mechanism: | by value |

Access mode associated with the call to \$SETPRT_64. The **acmode** argument is a longword containing the access mode.

The \$PSLDEF macro in STARLET.MLB and the file PSLDEF.H in SYS\$STARLET_C.TLB define the following symbols and their values for the four access modes:

| Value | Symbolic Name | Access Mode | |
|-------|---------------|-------------|--|
| 0 | PSL\$C_KERNEL | Kernel | |
| 1 | PSL\$C_EXEC | Executive | |
| 2 | PSL\$C_SUPER | Supervisor | |
| 3 | PSL\$C_USER | User | |

The most privileged access mode used is the access mode of the caller. To change the protection of any page in the specified range, the resultant access mode must be equal to or more privileged than the access mode of the owner of that page.

prot

| OpenVMS usage: | page_protection |
|----------------|---------------------|
| type: | longword (unsigned) |
| access: | read only |
| mechanism: | by value |

Page protection to be assigned to the specified pages. The **prot** argument is a longword value containing the protection code. Only bits 0 to 3 are used; bits 4 to 31 are ignored.

The \$PRTDEF macro for MACRO-32 and the include file PRTDEF.H for C define the symbolic names for the protection codes.

return_va_64

| OpenVMS usage: | address |
|----------------|----------------------------|
| type: | quadword address |
| access: | write only |
| mechanism: | by 32- or 64-bit reference |

The lowest process virtual address of the range of pages whose protection was actually changed. The **return_va_64** argument is the 32- or 64-bit virtual address of a naturally aligned quadword into which the service returns the virtual address.

return_length_64

| OpenVMS usage: | byte count |
|----------------|----------------------------|
| type: | quadword (unsigned) |
| access: | write only |
| mechanism: | by 32- or 64-bit reference |

The length of the virtual address range whose protection was actually changed. The **return_length_64** argument is the 32- or 64-bit virtual address of a naturally aligned quadword into which the service returns the length of the virtual address range in bytes.

return_prot_64

| OpenVMS usage: | page_protection |
|----------------|----------------------------|
| type: | longword (unsigned) |
| access: | write only |
| mechanism: | by 32- or 64-bit reference |

Protection previously assigned to the last page in the range. The **return_prot_64** argument is the 32- or 64-bit virtual address of a naturally aligned longword into which \$SETPRT_64 writes the protection of this page. The **return_prot_64** argument is useful only when protection for a single page is being changed.

Description

The Set Protection on Pages service allows a process to change the protection on a page or range of pages. For pages in a global section, the new protection can alter only copy-on-reference pages.

If the condition value SS\$_ACCVIO is returned by this service, a value *cannot* be returned in the memory locations pointed to by the **return_va_64**, **return_length_64**, and **return_prot** arguments.

If a condition value other than SS\$_ACCVIO is returned, the returned address and returned length indicate the pages that were successfully changed before the error occurred. If no pages were changed, the **return_va_64** argument will contain the value -1, and a value *cannot* be returned in the memory location pointed to by the **return_length_64** argument.

Required Privileges

None

Required Quota

If a process changes the protection for any pages in a private section from read-only to read/write, \$SETPRT_64 uses the paging file (PGFLQUOTA) quota of the process.

Related Services

\$CRETVA_64, \$CRMPSC_FILE_64, \$CRMPSC_GFILE_64, \$CRMPSC_GPFILE_ 64, \$EXPREG_64, \$MGBLSC_64

| SS\$_NORMAL | The service completed successfully. |
|------------------|---|
| SS\$_ACCVIO | The return_va_64 or the return_length_64 argument cannot be written by the caller. |
| SS\$_EXPGFLQUOTA | The process exceeded its paging file quota while changing a page in a read-only private section to a read/write page. |
| SS\$_IVPROTECT | The specified protection code has a numeric value of 1 or is greater than 15. |
| SS\$_LENVIO | A page in the specified range is not in process private address space. |
| SS\$_NOSUCHPAG | An attempt was made to change the protection on a nonexistent page. |
| SS\$_PAGNOTINREG | A page in the specified range is not within the specified region. |
| SS\$_PAGTYPVIO | A page in the specified range is not in process private address space. |
| SS\$_PAGOWNVIO | The process attempted to change the protection on a page owned by a more privileged access mode. |

\$SETPRV Set Privileges

Enables or disables specified privileges for the calling process.

Format

SYS\$SETPRV [enbflg],[prvadr],[prmflg],[prvprv]

C Prototype

int sys\$setprv (char enbflg, struct _generic_64 *prvadr, char prmflg, struct _generic_64 *prvprv);

Arguments

| enbflg | |
|----------------|---------------------|
| OpenVMS usage: | boolean |
| type: | longword (unsigned) |
| access: | read only |
| mechanism: | by value |

Indicator specifying whether the specified privileges are to be enabled or disabled. The **enbfig** argument is a longword value. The value 1 indicates that the privileges specified in the **prvadr** argument are to be enabled. The value 0 (the default) indicates that the privileges are to be disabled.

prvadr

| OpenVMS usage: | mask_privileges |
|----------------|---------------------|
| type: | quadword (unsigned) |
| access: | read only |
| mechanism: | by reference |

Privileges to be enabled or disabled for the calling process. The **prvadr** argument is the address of a quadword bit vector wherein each bit corresponds to a privilege that is to be enabled or disabled.

Each bit has a symbolic name. The \$PRVDEF macro defines these names. You form the bit vector by specifying the symbolic name of each desired privilege in a logical OR operation. The following table provides the symbolic name and description of each privilege:

| /\$M_ACNT | Create processes for which no |
|---------------|----------------------------------|
| | accounting is done |
| /\$M_ALLSPOOL | Allocate a spooled device |
| /\$M_ALTPRI | Set (alter) any process priority |
| /\$V_AUDIT | Generate audit records |
| /\$M_BUGCHK | Make bugcheck error log entries |
| /\$M_BYPASS | Bypass all protection |
| | Change mode to executive |
| 7 | \$V_AUDIT \$M_BUGCHK |

| User Privilege | Symbolic Name | Description |
|----------------|--------------------|--|
| CMKRNL | PRV\$M_CMKRNL | Change mode to kernel |
| DIAGNOSE | PRV\$M_DIAGNOSE | Can diagnose devices |
| DOWNGRADE | PRV\$V_DOWNGRADE | Can downgrade classification |
| EXQUOTA | PRV\$M_EXQUOTA | Can exceed quotas |
| GROUP | PRV\$M_GROUP | Group process control |
| GRPNAM | PRV\$M_GRPNAM | Place name in group logical name table |
| GRPPRV | PRV\$V_GRPPRV | Group access by means of system protection field |
| IMPERSONATE | PRV\$M_IMPERSONATE | Create detached processes under another UIC |
| IMPORT | PRV\$V_IMPORT | Mount a nonlabeled tape volume |
| LOG_IO | PRV\$M_LOG_IO | Perform logical I/O operations |
| MOUNT | PRV\$M_MOUNT | Issue mount volume QIO |
| NETMBX | PRV\$M_NETMBX | Create a network device |
| OPER | PRV\$M_OPER | All operator privileges |
| PFNMAP | PRV\$M_PFNMAP | Map to section by physical page frame number |
| PHY_IO | PRV\$M_PHY_IO | Perform physical I/O operations |
| PRMCEB | PRV\$M_PRMCEB | Create permanent common event flag clusters |
| PRMGBL | PRV\$M_PRMGBL | Create permanent global sections |
| PRMMBX | PRV\$M_PRMMBX | Create permanent mailboxes |
| PSWAPM | PRV\$M_PSWAPM | Change process swap mode |
| READALL | PRV\$V_READALL | Possess read access to everything |
| SECURITY | PRV\$V_SECURITY | Can perform security functions |
| SETPRV | PRV\$M_SETPRV | Set any process privileges |
| SHARE | PRV\$M_SHARE | Can assign a channel to a nonshared device |
| SHMEM | PRV\$M_SHMEM | Allocate structures in memory shared by multiple processors |
| SYSGBL | PRV\$M_SYSGBL | Create system global sections |
| SYSLCK | PRV\$M_SYSLCK | Queue systemwide locks |
| SYSNAM | PRV\$M_SYSNAM | Place name in system logical name table |
| SYSPRV | PRV\$M_SYSPRV | Access files and other resources as if you have a system UIC |
| TMPMBX | PRV\$M_TMPMBX | Create temporary mailboxes |
| UPGRADE | PRV\$V_UPGRADE | Can upgrade classification |
| VOLPRO | PRV\$M_VOLPRO | Override volume protection |
| WORLD | PRV\$M_WORLD | World process control |

If you do not specify **prvadr** or assign it the value 0, the privileges are not altered.

| prmflg | |
|----------------|---------------------|
| OpenVMS usage: | boolean |
| type: | longword (unsigned) |
| access: | read only |
| mechanism: | by value |

Indicator specifying whether the privileges are to be affected permanently or temporarily. The **prmflg** argument is a longword value. The value 1 specifies that the privileges are to be affected permanently, that is, until you change them again by using \$SETPRV or until the process is deleted. The value 0 (the default) specifies that the privileges are to be affected temporarily, that is, until the current image exits (at which time the permanently enabled privileges of the process will be restored).

Setting the **prmflg** argument to nonzero changes privilege bits in both the CURPRIV mask and the PROCPRIV mask.

prvprv

| OpenVMS usage: | mask_privileges |
|----------------|---------------------|
| type: | quadword (unsigned) |
| access: | write only |
| mechanism: | by reference |

Privileges previously possessed by the calling process. The **prvprv** argument is the address of a quadword bit vector wherein each bit corresponds to a privilege that was previously either enabled or disabled. If you do not specify **prvprv** or assign it the value 0, the previous privilege mask is not returned.

Description

The Set Privileges service enables or disables specified privileges for the calling process.

The operating system maintains four separate privilege masks for each process:

- AUTHPRIV—Privileges that the process is authorized to enable, as designated by the system manager or the process creator. The AUTHPRIV mask never changes during the life of the process.
- PROCPRIV—Privileges that are designated as permanently enabled for the process. The PROCPRIV mask can be modified by \$SETPRV.
- IMAGPRIV—Privileges with which the current image is installed.
- CURPRIV—Privileges that are currently enabled. The CURPRIV mask can be modified by \$SETPRV.

When a process is created, its AUTHPRIV, PROCPRIV, and CURPRIV masks have the same contents. Whenever a system service (other than \$SETPRV) must check the process privileges, that service checks the CURPRIV mask.

When a process runs an installed image, the privileges with which that image was installed are enabled in the CURPRIV mask. When the installed image exits, the PROCPRIV mask is copied to the CURPRIV mask.

The \$SETPRV service can set bits only in the CURPRIV and PROCPRIV mask, but \$SETPRV checks the AUTHPRIV mask to see whether a process can set specified privilege bits in the CURPRIV or PROCPRIV masks. Consequently, a process can give itself the SETPRV privilege only if this privilege is enabled in the AUTHPRIV mask.

You can obtain each of a process's four privilege masks by calling the \$GETJPI (Get Job/Process Information) service and specifying the desired privilege mask or masks as item codes in the **itmlst** argument. You construct the item code for a privilege mask by prefixing the name of the privilege mask with the characters *JPIS*_ (for example, JPI\$_CURPRIV is the item code for the current privilege mask).

The DCL command SET PROCESS/PRIVILEGES also enables or disables specified privileges; refer to the *OpenVMS DCL Dictionary* for details.

Required Access or Privileges

To set a privilege permanently, the calling process must be authorized to set the specified privilege, or the process must be executing in kernel or executive mode.

To set a privilege temporarily, one of the following three conditions must be true:

- The calling process must be authorized to set the specified privilege.
- The calling process must be executing in kernel or executive mode.
- The image currently executing must be one that was installed with the specified privilege.

Required Quota

None

Related Services

\$CANEXH, \$CMKRNL, \$CREPRC, \$DCLEXH, \$DELPRC, \$EXIT, \$FORCEX, \$GETJPI, \$GETJPIW, \$HIBER, \$PROCESS_SCAN, \$RESUME, \$SETPRI, \$SETPRN, \$SETRWM, \$SUSPND, \$WAKE

| SS\$_NORMAL | The service completed successfully. All privileges were enabled or disabled as specified. |
|-----------------|---|
| SS\$_NOTALLPRIV | The service completed successfully. Not all specified privileges were enabled; see the Description section for details. |
| SS\$_ACCVIO | The privilege mask cannot be read or the previous privilege mask cannot be written by the caller. |
| SS\$_IVSTSFLG | You specified a value other than 1 or 0 in either the prmflg argument or the enblfg argument. |

\$SETRWM Set Resource Wait Mode

Allows a process to specify what action system services should take when system resources required for their execution are unavailable.

Caution

Disabling resource waiting should be performed with caution, as doing so can have unexpected effects on constituent sharable images and runtime libraries.

Format

SYS\$SETRWM [watflg]

C Prototype

int sys\$setrwm (char watflg);

Argument

watflg

| longword_unsigned |
|---------------------|
| longword (unsigned) |
| read only |
| by value |
| |

Indicator specifying whether system services should wait for required resources. The **watfig** argument is a longword value. The value 0 (the default) specifies that system services should wait until resources needed for their execution become available. The value 1 specifies that system services should return failure status immediately when resources needed for their execution are unavailable.

The operating system enables resource wait mode for all processes. You can disable resource wait mode only by calling \$SETRWM.

If resource wait mode is disabled, it remains disabled until it is explicitly reenabled or until the process is deleted.

Description

The Set Resource Wait Mode service allows a process to specify what action system services should take when system resources required for their execution are unavailable.

When resource wait mode is enabled, system services wait for the required system resources to become available and then continue execution. When resource wait mode is disabled, system services return to the caller when required system resources are unavailable. The condition value returned by \$SETRWM indicates whether resource wait mode was previously enabled or previously disabled.

The following system resources and process quotas are affected by resource wait mode:

• System dynamic memory

- UNIBUS adapter map registers
- Direct I/O limit (DIOLM) quota
- Buffered I/O limit (BIOLM) quota
- Buffered I/O byte count limit (BYTLM) quota

Caution _

Due to the process-wide implications of resource waiting, disabling resource waiting should be performed with caution.

Disabling resource wait mode can have unexpected effects on libraries or shareable images upon which your application may be directly or indirectly dependent. If resource waiting is disabled, these constituent libraries or shareable images may not perform as expected. It is possible that these constituent components are coded to assume resource waiting is enabled; therefore, they may not be coded to receive various quota-related errors such as SS\$_EXQUOTA.

Note that you should have full control over the entire program context down to the system calls before disabling resource wait mode.

Required Access or Privileges

None

Required Quota

None

Related Services

\$CANEXH, \$CREPRC, \$DCLEXH, \$DELPRC, \$EXIT, \$FORCEX, \$GETJPI, \$GETJPIW, \$HIBER, \$PROCESS_SCAN, \$RESUME, \$SETPRI, \$SETPRN, \$SETPRV, \$SUSPND, \$WAKE

| SS\$_WASCLR | The service completed successfully. Resource wait mode was previously enabled. |
|-------------|---|
| SS\$_WASSET | The service completed successfully. Resource wait mode was previously disabled. |

\$SETSHLV Set Automatic Unshelving

Controls whether a process automatically unshelves files.

Format

SYS\$SETSHLV [pidadr], [prcnam], [shlvflg]

C Prototype

int sys\$setshlv (unsigned int *pidadr, void *prcnam, unsigned int shlvflg);

Arguments

| pidadr | |
|----------------|---------------------|
| OpenVMS usage: | process_id |
| type: | longword (unsigned) |
| access: | modify |
| mechanism: | by reference |

Process identification (PID) of the process. The **pidadr** argument is the address of the PID. The **pidadr** argument can only refer to a process running on the local node. You cannot modify a process on a remote node.

You must specify the **pidadr** argument to modify a process whose UIC group number is different from that of the calling process.

prcnam

| OpenVMS usage: | process_name |
|----------------|--|
| type: | character-coded text string |
| access: | read only |
| mechanism: | by descriptor-fixed-length string descriptor |

Process name of the process. The **prcnam** argument is the address of a character string descriptor pointing to the process name. You identify a process with a 1- to 15-character string.

You can only use the **prcnam** argument to modify a process in the same UIC group as the calling process. To modify a process in another UIC group, you must specify the **pidadr** argument.

shlvflg

| OpenVMS usage: | longword_unsigned |
|----------------|---------------------|
| type: | longword (unsigned) |
| access: | read only |
| mechanism: | by value |

Value specifying whether automatic unshelving is to be turned on or off. The **shlvfig** argument is a longword containing this value. The value 0 turns automatic unshelving on. The value 1 turns automatic unshelving off.

System Service Descriptions \$SETSHLV

Description

The Set Automatic Unshelving service controls whether a process automatically unshelves files.

The **pidadr** and **prcnam** default to the current process. If the longword at address **pidadr** is 0, the PID of the target process is returned.

The setting for automatic unshelving is inherited by subprocesses.

The DCL command SET PROCESS/[NO]AUTOUNSHELVE also controls automatic unshelving for a process; refer to the *OpenVMS DCL Dictionary* for details.

Required Access or Privileges

Depending on the operation, the calling process might need one of the following privileges to use \$SETSHLV:

- GROUP privilege to modify a process in the same group, unless the target process has the same UIC as the calling process.
- WORLD privilege to modify any process in the system.

Required Quota

None

Related Services SGETJPI

| SS\$_WASCLR | The service completed successfully. Automatic unshelving was previously on. |
|------------------|---|
| SS\$_WASSET | The service completed successfully. Automatic unshelving was previously off. |
| SS\$_ACCVIO | An argument was not accessible by the caller. |
| SS\$_BADPARAM | The shlvfig argument was invalid. |
| SS\$_IVLOGNAM | The prcnam argument was invalid. The process name string had either 0 characters or more than 15 characters. |
| SS\$_NONEXPR | The specified process did not exist, or the specified process identification was invalid. |
| SS\$_NOPRIV | The caller did not have the privilege to modify other processes. |
| SS\$_REMOTE_PROC | The specified process was not on the local node. The service cannot modify a process on a remote node. |

\$SETSTK Set Stack Limits

Allows a process to change the size of its supervisor, executive, and kernel stacks by altering the values in the stack limit and base arrays held in P1 (per-process) space.

Format

SYS\$SETSTK inadr ,[retadr] ,[acmode]

C Prototype

int sys\$setstk (struct _va_range *inadr, struct _va_range *retadr, unsigned int acmode);

Arguments

inadr

| OpenVMS usage: | address_range |
|----------------|---------------------|
| type: | longword (unsigned) |
| access: | read only |
| mechanism: | by reference |

Range of addresses that express the stack's new limits. The **inadr** argument is the address of a 2-longword array containing, in order, the address of the top of the stack and the address of the base of the stack. Because stacks in P1 space expand from high to low addresses, the address of the base of the stack must be greater than the address of the top of the stack.

retadr

| OpenVMS usage: | address_range |
|----------------|---------------------|
| type: | longword (unsigned) |
| access: | write only |
| mechanism: | by reference |

Range of addresses that express the stack's previous limits. The **retadr** argument is the address of a 2-longword array into which \$SETSTK writes, in the first longword, the previous address of the top of the stack and, in the second longword, the previous address of the base of the stack.

acmode

| OpenVMS usage: | access_mode |
|----------------|---------------------|
| type: | longword (unsigned) |
| access: | read only |
| mechanism: | by value |

Access mode of the stack to be altered. The **acmode** argument is a longword containing the access mode. The \$PSLDEF macro defines symbols for the four access modes. The most privileged access mode used is the access mode of the caller.

If **acmode** specifies user mode, \$SETSTK performs no operation and returns the SS\$_NORMAL condition value.

System Service Descriptions \$SETSTK

Description

The Set Stack Limits service allows a process to change the size of its supervisor, executive, and kernel stacks by altering the values in the stack limit and base arrays held in P1 (per-process) space.

Required Access or Privileges

The calling process can adjust the size of stacks only for access modes that are equal to or less privileged than the access mode of the calling process.

Required Quota

None

Related Services

\$ADJSTK, \$ADJWSL, \$CRETVA, \$CRMPSC, \$DELTVA, \$DGBLSC, \$EXPREG, \$LCKPAG, \$LKWSET, \$MGBLSC, \$PURGWS, \$SETPRT, \$SETSWM, \$ULKPAG, \$ULWSET, \$UPDSEC, \$UPDSECW

| SS\$_NORMAL | The service completed successfully. |
|-------------|---|
| SS\$_ACCVIO | The input address array cannot be read by the |
| | caller; the input range is invalid; or the return |
| | address array cannot be written by the caller. |

\$SETSWM Set Process Swap Mode

Allows a process to control whether it can be swapped out of the balance set.

Format

SYS\$SETSWM [swpflg]

C Prototype

int sys\$setswm (char swpflg);

Argument

| swpflg | |
|----------------|---------------------|
| OpenVMS usage: | longword_unsigned |
| type: | longword (unsigned) |
| access: | read only |
| mechanism: | by value |

Indicator specifying whether the process can be swapped. The **swpfig** argument is a longword value. The value 0 (the default) enables process swap mode, meaning the process can be swapped. The value 1 disables process swap mode, meaning the process cannot be swapped.

Description

The Set Process Swap Mode service allows a process to control whether it can be swapped out of the balance set.

When the process swap mode is enabled, the process can be swapped out; when disabled, the process remains in the balance set until (1) process swap mode is reenabled or (2) the process is deleted.

The \$SETSWM service returns a condition value indicating whether process swap mode was enabled or disabled prior to the call to \$SETSWM.

Required Access or Privileges

To change its process swap mode, the calling process must have PSWAPM privilege.

Required Quota

None

Related Services

\$ADJSTK, \$ADJWSL, \$CRETVA, \$CRMPSC, \$DELTVA, \$DGBLSC, \$EXPREG, \$LCKPAG, \$LKWSET, \$MGBLSC, \$PURGWS, \$SETPRT, \$SETSTK, \$ULKPAG, \$ULWSET, \$UPDSEC, \$UPDSECW

To lock some but not necessarily all process pages into the balance set, use the Lock Pages in Memory (\$LCKPAG) service.

For more information, refer to the chapter on memory management in the *OpenVMS Programming Concepts Manual*.

System Service Descriptions \$SETSWM

| SS\$_WASCLR | The service completed successfully. The process was not previously locked in the balance set. |
|-------------|---|
| SS\$_WASSET | The service completed successfully. The process was previously locked in the balance set. |
| SS\$_NOPRIV | The process does not have the necessary PSWAPM privilege. |

\$SETUAI Set User Authorization Information

Modifies the user authorization file (UAF) record for a specified user.

Format

SYS\$SETUAI [nullarg], [contxt], usrnam, itmlst, [nullarg], [nullarg], [nullarg]

C Prototype

int sys\$setuai (unsigned int efn, unsigned int *contxt, void *usrnam, void *itmlst, struct _iosb *iosb, void (*astadr)(__unknown_params), int astprm);

Arguments

| nullarg | |
|----------------|---------------------|
| OpenVMS usage: | null_arg |
| type: | longword (unsigned) |
| access: | read only |
| mechanism: | by value |

Placeholding argument reserved to Compaq.

contxt

| OpenVMS usage: | longword |
|----------------|---------------------|
| type: | longword (unsigned) |
| access: | modify |
| mechanism: | by reference |

A longword used to maintain authorization file context. The **contxt** argument is the address of a longword to receive a \$SETUAI context value. On the initial call, this longword should contain the value -1. On subsequent calls, the value of the **contxt** argument from the previous call should be passed back in.

usrnam

| OpenVMS usage: | char_string |
|----------------|--|
| type: | character-coded text string |
| access: | read only |
| mechanism: | by descriptor-fixed-length string descriptor |

Name of the user whose UAF record is modified. The **usrnam** argument is the address of a descriptor pointing to a character text string containing the user name. The user name string can contain a maximum of 32 alphanumeric characters.

itmlst

| OpenVMS usage: | item_list_3 |
|----------------|---------------------|
| type: | longword (unsigned) |
| access: | read only |
| mechanism: | by reference |

Item list specifying which information from the specified UAF record is to be modified. The **itmlst** argument is the address of a list of one or more item descriptors, each of which specifies an item code. The item list is terminated by the item code 0 or by the longword 0.

The following diagram depicts the format of a single item descriptor:

| 31 | 15 0 |
|-----------------------|---------------|
| Item code | Buffer length |
| Buffer address | |
| Return length address | |

ZK-5186A-GE

The following table defines the item descriptor fields:

| Descriptor Field | Definition |
|-----------------------|---|
| Buffer length | A word specifying the length (in bytes) of the buffer in which \$SETUAI is to write the information. The length of the buffer varies, depending on the item code specified in the item code field of the item descriptor, and is given in the description of each item code. If the value of the buffer length field is too small, \$SETUAI truncates the data. |
| Item code | A word containing a user-supplied symbolic code specifying the item of information that \$SETUAI is to set. The \$UAIDEF macro defines these codes. |
| Buffer address | A longword address of the buffer that specifies the information to be set by \$SETUAI. |
| Return length address | A longword containing the user-supplied address of a word in which \$SETUAI writes the length in bytes of the information it actually set. |

The symbolic codes have the following format:

UAI\$_code

Item Codes

UAI\$_ACCOUNT

Sets, as a blank-padded 32-character string, the account name of the user.

An account name can include up to 8 characters. Because the account name is a blank-filled string, however, the buffer length field of the item descriptor should specify 32 (bytes).

UAI\$_ASTLM

Sets the AST queue limit.

Because this decimal number is a word in length, the buffer length field in the item descriptor should specify 2 (bytes).

UAI\$_BATCH_ACCESS_P

Sets, as a 3-byte value, the range of times during which batch access is permitted for primary days. Each bit set represents a 1-hour period, from bit 0 as midnight to 1 a.m., to bit 23 as 11 p.m. to midnight.

The buffer length field in the item descriptor should specify 3 (bytes).

UAI\$_BATCH_ACCESS_S

Sets, as a 3-byte value, the range of times during which batch access is permitted for secondary days. Each bit set represents a 1-hour period, from bit 0 as midnight to 1 a.m., to bit 23 as 11 p.m. to midnight.

The buffer length field in the item descriptor should specify 3 (bytes).

UAI\$_BIOLM

Sets the buffered I/O count limit.

Because this decimal number is a word in length, the buffer length field in the item descriptor should specify 2 (bytes).

UAI\$_BYTLM

Sets the buffered I/O byte limit.

Because the buffered I/O count limit is a longword decimal number, the buffer length field in the item descriptor should specify 4 (bytes).

UAI\$_CLITABLES

Sets, as a character string, the name of the user-defined CLI table for the account, if any.

Because the CLI table name can include up to 31 characters plus a size-byte prefix, the buffer length field of the item descriptor should specify 32 (bytes).

UAI\$_CPUTIM

Sets the maximum CPU time limit (per session) for the process in 10-millisecond units.

Because the maximum CPU time limit is a longword decimal number, the buffer length field in the item descriptor should specify 4 (bytes).

UAI\$_DEFCLI

Sets, as an OpenVMS RMS file name component, the name of the command language interpreter used to execute the specified batch job. The file specification set assumes the device name and directory SYS\$SYSTEM and the file type .EXE.

Because a file name can include up to 31 characters plus a size-byte prefix, the buffer length field in the item descriptor should specify 32 (bytes).

UAI\$_DEFDEV

Sets, as a 1- to 31-character string, the name of the default device.

Because the device name string can include up to 31 characters plus a size-byte prefix, the buffer length field in the item descriptor should specify 32 (bytes).

UAI\$_DEFDIR

Sets, as a 1- to 63-character string, the name of the default directory.

Because the directory name string can include up to 63 characters plus a size-byte prefix, the buffer length field in the item descriptor should specify 64 (bytes).

UAI\$_DEF_PRIV

Sets, as a quadword value, the default privileges for the user.

Because the default privileges are set as a quadword value, the buffer length field in the item descriptor should specify 8 (bytes).

UAI\$_DFWSCNT

Sets, in pages (on VAX systems) or pagelets (on Alpha systems), the default working set size.

Because the default working set size is a longword decimal number, the buffer length field in the item descriptor should specify 4 (bytes).

UAI\$_DIALUP_ACCESS_P

Sets, as a 3-byte value, the range of times during which dialup access is permitted for primary days. Each bit set represents a 1-hour period, from bit 0 as midnight to 1 a.m., to bit 23 as 11 p.m. to midnight.

The buffer length field in the item descriptor should specify 3 (bytes).

UAI\$_DIALUP_ACCESS_S

Sets, as a 3-byte value, the range of times during which dialup access is permitted for secondary days. Each bit set represents a 1-hour period, from bit 0 as midnight to 1 a.m., to bit 23 as 11 p.m. to midnight.

The buffer length field in the item descriptor should specify 3 (bytes).

UAI\$_DIOLM

Sets the direct I/O count limit.

Because this decimal number is a word in length, the buffer length field in the item descriptor should specify 2 (bytes).

UAI\$_ENCRYPT

Sets one of the values shown in the following table to identify the encryption algorithm for the primary password:

| Symbolic Name | Description |
|-------------------------------|---|
| UAI\$C_AD_II | Uses a CRC algorithm and returns a longword hash value. It was used in VAX VMS releases prior to Version 2.0. |
| UAI\$C_PURDY | Uses a Purdy algorithm over salted input. It expects a blank-padded user name and returns a quadword hash value. This algorithm was used during VAX VMS Version 2.0 field test. |
| UAI\$C_PURDY_V | Uses the Purdy algorithm over salted input. It expects a variable-length user name and returns a quadword hash value. This algorithm was used in VMS releases prior to Version 5.4. |
| UAI\$C_PURDY_S | Uses the Purdy algorithm over salted input. It expects a variable-length user name and returns a quadword hash value. This is the current algorithm that the operating system uses for all new password changes. |
| UAI\$C_PREFERED_ ALGORITHM | Represents the latest encryption algorithm that the operating system uses to encrypt new passwords. Currently, it equates to UAI\$C_PURDY_S. Compaq recommends that you use this symbol in source modules. |

Because the encryption algorithm is a byte in length, the buffer length field in the item descriptor should specify 1 (byte).

UAI\$_ENCRYPT2

Sets one of the following values, indicating the encryption algorithm for the secondary password. Refer to the UAIS_ENCRYPT item code for a description of the algorithms.

UAI\$C_AD_II UAI\$C_PURDY UAI\$C_PURDY_V UAI\$C_PURDY_S UAI\$C_PREFERED_ALGORITHM

UAI\$_ENQLM

Sets the lock queue limit.

Because this decimal number is a word in length, the buffer length field in the item descriptor should specify 2 (bytes).

UAI\$_EXPIRATION

Sets, as a quadword absolute time value, the expiration date and time of the account.

Because the absolute time value is a quadword in length, the buffer length field in the item descriptor should specify 8 (bytes).

UAI\$_FILLM

Sets the open file limit.

Because this decimal number is a word in length, the buffer length field in the item descriptor should specify 2 (bytes).

UAI\$_FLAGS

Sets, as a longword bit vector, the various login flags set for the user.

Each flag is represented by a bit. The \$UAIDEF macro defines the following symbolic names for these flags:

| Symbol | Description |
|--------------------------------|--|
| UAI\$V_AUDIT | All actions are audited. |
| UAI\$V_AUTOLOGIN | User can only log in to terminals defined by the Automatic Login facility (ALF). |
| UAI\$V_CAPTIVE | User is restricted to captive account. |
| UAI\$V_DEFCLI | User is restricted to default command interpreter. |
| UAI\$V_DISACNT | User account is disabled. Same as /FLAG = DISUSER qualifier in AUTHORIZE. |
| UAI\$V_DISCTLY | User cannot use Ctrl/Y. |
| UAI\$V_DISFORCE_PWD_ CHANGE | User will not be forced to change expired passwords at login. |
| UAI\$V_DISIMAGE | User cannot issue the RUN or MCR commands or use the foreign command mechanism in DCL. |
| UAI\$V_DISMAIL | Announcement of new mail is suppressed. |
| UAI\$V_DISPWDDIC | Automatic checking of user-selected passwords against the system dictionary is disabled. |

| Symbol | Description |
|---------------------|---|
| UAI\$V_DISPWDHIS | Automatic checking of user-selected passwords against previously used passwords is disabled. |
| UAI\$V_DISRECONNECT | User cannot reconnect to existing processes. |
| UAI\$V_DISREPORT | User will not receive last login messages. |
| UAI\$V_DISWELCOME | User will not receive the login welcome message. |
| UAI\$V_EXTAUTH | User is considered externally authenticated by an external user ID and password and not by the SYSUAF user name and password. The SYSUAF record is still used for checking login restrictions and quotas and for creating the user's OpenVMS process profile. |
| UAI\$V_GENPWD | User is required to use generated passwords. |
| UAI\$V_LOCKPWD | SET PASSWORD command is disabled. |
| UAI\$V_MIGRATEPWD | User's SYSUAF password was set using AUTHORIZE or SYS\$SETUAI and is likely to be inconsistent with the user's external user password. If password migration is enabled, the system will attempt to update the external authorization service the next time the user attempts a login. |
| UAI\$V_NOMAIL | Mail delivery to user is disabled. |
| UAI\$V_PWD_EXPIRED | Primary password is expired. |
| UAI\$V_PWD2_EXPIRED | Secondary password is expired. |
| UAI\$V_RESTRICTED | User is limited to operating under a restricted account. Clear the CAPTIVE flag (UAI\$V_ CAPTIVE), if set, before setting the RESTRICTED flag. (Refer to the <i>OpenVMS Guide to System</i> <i>Security</i> for a description of restricted and captive accounts.) |

UAI\$_JTQUOTA

Sets the initial byte quota with which the jobwide logical name table is to be created.

Because this quota is a longword decimal number, the buffer length field in the item descriptor should specify 4 (bytes).

UAI\$_LASTLOGIN_I

Sets, as a quadword absolute time value, the date of the last interactive login.

UAI\$_LASTLOGIN_N

Sets, as a quadword absolute time value, the date of the last noninteractive login.

UAI\$_LGICMD

Sets, as an OpenVMS RMS file specification, the name of the default login command file.

Because a file specification can include up to 63 characters plus a size-byte prefix, the buffer length field of the item descriptor should specify 64 (bytes).

UAI\$_LOCAL_ACCESS_P

Sets, as a 3-byte value, the range of times during which local interactive access is permitted for primary days. Each bit set represents a 1-hour period, from bit 0 as midnight to 1 a.m., to bit 23 as 11 p.m. to midnight.

The buffer length field in the item descriptor should specify 3 (bytes).

UAI\$_LOCAL_ACCESS_S

Sets, as a 3-byte value, the range of times during which local interactive access is permitted for secondary days. Each bit set represents a 1-hour period, from bit 0 as midnight to 1 a.m., to bit 23 as 11 p.m. to midnight.

The buffer length field in the item descriptor should specify 3 (bytes).

UAI\$_LOGFAILS

Sets the count of login failures.

Because this decimal number is a word in length, the buffer length field in the item descriptor should specify 2 (bytes).

UAI\$_MAXACCTJOBS

Sets the maximum number of batch, interactive, and detached processes that can be active at one time for all users of the same account. The value 0 represents an unlimited number.

Because this decimal number is a word in length, the buffer length field in the item descriptor should specify 2 (bytes).

UAI\$_MAXDETACH

Sets the detached process limit. The value 0 represents an unlimited number.

Because this decimal number is a word in length, the buffer length field in the item descriptor should specify 2 (bytes).

UAI\$_MAXJOBS

Sets the active process limit. A value of 0 represents an unlimited number.

Because this decimal number is a word in length, the buffer length field in the item descriptor should specify 2 (bytes).

UAI\$_NETWORK_ACCESS_P

Sets, as a 3-byte value, the range of times during which network access is permitted for primary days. Each bit set represents a 1-hour period, from bit 0 as midnight to 1 a.m., to bit 23 as 11 p.m. to midnight.

The buffer length field in the item descriptor should specify 3 (bytes).

UAI\$_NETWORK_ACCESS_S

Sets, as a 3-byte value, the range of times during which network access is permitted for secondary days. Each bit set represents a 1-hour period, from bit 0 as midnight to 1 a.m., to bit 23 as 11 p.m. to midnight.

The buffer length field in the item descriptor should specify 3 (bytes).

UAI\$_OWNER

Sets, as a character string, the name of the owner of the account.

Because the owner name can include up to 31 characters plus a size-byte prefix, the buffer length field of the item descriptor should specify 32 (bytes).

UAI\$_PASSWORD

Sets the specified plaintext string as the primary password for the user and updates the primary password change date. You must have SYSPRV privilege to set passwords for any user account (including your own).

The UAI\$_PASSWORD and UAI\$_PASSWORD2 item codes provide the building blocks for designing a site-specific SET PASSWORD utility. Note that if you create such a utility, you should also set the LOCKPWD bit in the user authorization file (UAF) to prevent users from using the DCL command SET PASSWORD and to prevent the LOGINOUT process from forcing password changes. If you create a site-specific SET PASSWORD utility, install the utility with SYSPRV privilege.

You must adhere to the following guidelines when specifying a password with UAI\$_PASSWORD or UAI\$_PASSWORD2:

- The password must meet the minimum password length defined for the user account.
- The password cannot exceed 32 characters in length.
- The password must be different from the previous password.

To clear the primary password, specify the value 0 in the buffer length field.

When you use \$SETUAI to change the password on an account that has the UAI\$V_EXTHAUTH flag set, the UAI\$V_MIGRATEPWD flag is set automatically.

UAI\$_PASSWORD2

Sets the specified plaintext string as the secondary password for the user and updates the secondary password change date. You must have SYSPRV privilege to set passwords for any user account (including your own).

To clear the secondary password, specify the value 0 in the buffer length field.

UAI\$_PBYTLM

Sets the paged buffer I/O byte count limit.

Because the paged buffer I/O byte count limit is a longword decimal number, the buffer length field in the item descriptor should specify 4 (bytes).

UAI\$_PGFLQUOTA

Sets, in pages (on VAX systems) or pagelets (on Alpha systems), the paging file quota.

Because the paging file quota is a longword decimal number, the buffer length field in the item descriptor should specify 4 (bytes).

UAI\$_PRCCNT

Sets the subprocess creation limit.

Because this decimal number is a word in length, the buffer length field in the item descriptor should specify 2 (bytes).

UAI\$_PRI

Sets the default base priority.

Because this decimal number is a byte in length, the buffer length field in the item descriptor should specify 1 (byte).

UAI\$_PRIMEDAYS

Sets, as a longword bit vector, the primary and secondary days of the week.

Each bit represents a day of the week, with the bit clear representing a primary day and the bit set representing a secondary day. The \$UAIDEF macro defines the following symbolic names for these bits:

UAI\$V_MONDAY UAI\$V_TUESDAY UAI\$V_WEDNESDAY UAI\$V_THURSDAY UAI\$V_FRIDAY UAI\$V_SATURDAY UAI\$V_SUNDAY

UAI\$_PRIV

Sets, as a quadword value, the names of the privileges that the user holds.

Because the privileges are set as a quadword value, the buffer length field in the item descriptor should specify 8 (bytes).

UAI\$_PWD

Sets, as a quadword value, the hashed primary password of the user.

Because the hashed primary password is set as a quadword value, the buffer length field in the item descriptor should specify 8 (bytes).

When you use \$SETUAI to change the password on an account that has the UAI\$V_EXTHAUTH flag set, the UAI\$V_MIGRATEPWD flag is set automatically.

UAI\$_PWD_DATE

Sets, as a quadword absolute time value, the date of the last password change.

Because this value is a quadword in length, the buffer length field in the item descriptor should specify 8 (bytes).

A value of -1 indicates that the password could be marked as preexpired.

UAI\$_PWD_LENGTH

Sets the minimum password length.

Because this decimal number is a byte in length, the buffer length field in the item descriptor should specify 1 (byte).

UAI\$_PWD_LIFETIME

Sets, as a quadword delta time value, the password lifetime.

Because this value is a quadword in length, the buffer length field in the item descriptor should specify 8 (bytes).

A quadword of 0 means that none of the password mechanisms will take effect.

UAI\$_PWD2

Sets, as a quadword value, the hashed secondary password of the user.

Because the hashed secondary password is set as a quadword value, the buffer length field in the item descriptor should specify 8 (bytes).

UAI\$_PWD2_DATE

Sets, as a quadword absolute time value, the last date the secondary password was changed.

System Service Descriptions \$SETUAI

Because this value is a quadword in length, the buffer length field in the item descriptor should specify 8 (bytes).

A value of -1 indicates that the password could be marked as preexpired.

UAI\$_QUEPRI

Sets the maximum job queue priority in the range 0 through 31.

Because this decimal number is a byte in length, the buffer length field in the item descriptor should specify 1 (byte).

UAI\$_REMOTE_ACCESS_P

Sets, as a 3-byte value, the range of times during which batch access is permitted for primary days. Each bit set represents a 1-hour period, from bit 0 as midnight to 1 a.m., to bit 23 as 11 p.m. to midnight.

The buffer length field in the item descriptor should specify 3 (bytes).

UAI\$_REMOTE_ACCESS_S

Sets, as a 3-byte value, the range of times during which batch access is permitted for secondary days. Each bit set represents a 1-hour period, from bit 0 as midnight to 1 a.m., to bit 23 as 11 p.m. to midnight.

The buffer length field in the item descriptor should specify 3 (bytes).

UAI\$_SALT

Sets the salt field of the user's record to the value you provide. The salt value is used in the operating system hash algorithm to generate passwords. \$SETUAI does not generate a new salt value for you.

Because this decimal number is a word in length, the buffer length field in the item descriptor should specify 2 (bytes).

By copying the item codes UAI\$_SALT, UAI\$_ENCRYPT, UAI\$_PWD, UAI\$_ PWD_DATE, and UAI\$_FLAGS, a site-security administrator can construct a utility that propagates password changes throughout the network. Note, however, that Compaq does not recommend using the same password on more than one node in a network.

UAI\$_SHRFILLM

Sets the shared file limit.

Because this decimal number is a word in length, the buffer length field in the item descriptor should specify 2 (bytes).

UAI\$_TQCNT

Sets the timer queue entry limit.

Because this decimal number is a word in length, the buffer length field in the item descriptor should specify 2 (bytes).

UAI\$_UIC

Sets, as a longword, the user identification code (UIC). For the format of the UIC, refer to the *OpenVMS Guide to System Security*.

UAI\$_USER_DATA

Sets up to 255 bytes of information in the user data area of the system user authorization file (SYSUAF). This is the supported method for modifying the user data area of the SYSUAF. Compaq no longer supports direct user modification of the SYSUAF. To clear all the information in the user data area of the SYSUAF, specify \$SETUAI with a buffer length field of 0.

UAI\$_WSEXTENT

Sets the working set extent, in pages (on VAX systems) or pagelets (on Alpha systems), specified for the specified job or queue.

Because the working set extent is a longword decimal number, the buffer length field in the item descriptor should specify 4 (bytes).

UAI\$_WSQUOTA

Sets the working set quota, in pages (on VAX systems) or pagelets (on Alpha systems), for the specified user.

Because the working set quota is a longword decimal number, the buffer length field in the item descriptor should specify 4 (bytes).

Description

The Set User Authorization Information service is used to modify the user authorization file (UAF) record for a specified user.

The UAI\$V_PWD_EXPIRED should only be set when the bit UAI\$V_DISFORCE_ PWD_CHANGE is set in the user's SYSUAF record and the comparison between the UAI\$_PWD_DATE and UAI\$_PWD_LIFETIME indicates a password is past its valid life.

For information about login and password expiration, see the Description section of the \$GETUAI system service.

Required Access or Privileges

The following list describes the privileges you need to use the \$SETUAI service:

- BYPASS or SYSPRV—Allows modification of any record in the UAF (user authorization file).
- GRPPRV—Allows modification of any record in the UAF whose UIC group matches that of the requester. Note, however, that you cannot change a UAF record whose UIC matches exactly the requester's UIC. Group managers with GRPPRV privilege are limited in the extent to which they can modify the UAF records of users in the same group; values such as privileges and quotas can be changed only if the modification does not exceed the values set in a group manager's UAF record.
- No privilege—Does not allow access to any UAF record.

Required Quota

None

Related Services \$GETUAI

Condition Values Returned

| SS\$_NORMAL | The service completed successfully. |
|---------------|---|
| SS\$_ACCVIO | The item list or input buffer cannot be read by the caller; or the return length buffer, output buffer, or status block cannot be written by the caller. |
| SS\$_BADPARAM | The function code is invalid; the item list contains an invalid item code; a buffer descriptor has an invalid length; or the reserved parameter has a nonzero value. |
| SS\$_NOGRPPRV | The user does not have the privileges required to modify the authorization information for other members of the UIC group. |
| SS\$_NOSYSPRV | The user does not have the privileges required to modify the authorization information associated with the user or for users outside of the user's UIC group. |
| RMS\$_RSZ | The UAF record is smaller than required; the caller's SYSUAF is likely corrupt. |

This service can also return OpenVMS RMS status codes associated with operations on indexed files. For a description of RMS status codes that are returned by this service, refer to the *OpenVMS Record Management Services Reference Manual*.

\$SETUP_AVOID_PREEMPT Setup for Process Preemption Avoidance

Performs initial setup for process preemption avoidance.

Format

SYS\$SETUP_AVOID_PREEMPT enable

C Prototype

int sys\$setup_avoid_preempt (int enable);

Arguments

. .

| enable | |
|----------------|---------------------|
| OpenVMS usage: | longword_unsigned |
| type: | longword (unsigned) |
| access: | read only |
| mechanism: | by value |

Enables or disables preemption avoidance. If the **enable** argument is set to 1, preemption avoidance is enabled; if 0, preemption avoidance is disabled.

Description

The Setup for Process Preemption Avoidance service is a kernel-mode initialization routine that locks the necessary internal data structures in memory so scheduling routines can access them above pageable IPL. A process or thread can then set or clear the indicator bit by calling the \$AVOID_PREEMPT service.

In addition, if the process or thread has ALTPRI privilege, \$SETUP_AVOID_ PREEMPT sets a bit in the PKTA (a per-kernel-thread data area) to mark that the process or thread can prevent preemption by other processes or threads having the same base priority but not those that have a higher base priority.

Note that without ALTPRI, this service will still function successfully, but will only enable the \$AVOID_PREEMPT service to avoid preemptions due to quantum end.

Required Access or Privileges None

Required Quota None

Related Services \$AVOID_PREEMPT

Condition Values Returned

SS\$_NORMAL The service completed successfully.

Also, any values returned by the \$LKWSET or \$UNLKSET services.

\$SET_DEVICE Set Device Characteristics

Modifies the characteristics of a device or the paths used to access that device.

For synchronous completion, use the Set Device Characteristics and Wait (\$SET_ DEVICEW) service. The \$SET_DEVICEW service is identical to the \$SET_ DEVICE service, except that \$SET_DEVICEW returns to the caller only after the requested action has taken effect.

For additional information about system service completion, refer to the Synchronize (\$SYNCH) service.

Format

SYS\$SET_DEVICE [efn] [,chan] [,devnam] ,itmlst [,iosb] [,astadr] [,astprm] [,nullarg]

C Prototype

int sys\$set_device (unsigned int efn, unsigned short int chan, void *devnam, void *itmlst, struct _iosb *iosb, void (*astadr)(__unknown_params), int astprm, struct_generic_64 *nullarg);

Arguments

| efn | |
|----------------|---------------------|
| OpenVMS usage: | ef_number |
| type: | longword (unsigned) |
| access: | read only |
| mechanism: | by value |

Number of the event flag to be set when \$SET_DEVICE returns the requested information. The **efn** argument is a longword containing this number; however, \$SET_DEVICE uses only the low-order byte.

Upon request initiation, \$SET_DEVICE clears the specified event flag (or event flag 0 if **efn** was not specified). Then, when \$SET_DEVICE returns the requested information, it sets the specified event flag (or event flag 0).

chan

| OpenVMS usage: | channel |
|----------------|-----------------|
| type: | word (unsigned) |
| access: | read only |
| mechanism: | by value |

Number of the I/O channel assigned to the device about which information is desired. The **chan** argument is a word containing this number.

To identify a device to \$SET_DEVICE, you can specify either the **chan** or **devnam** parameters, but you should not specify both. If you specify both arguments, the **chan** argument is used.

If you specify neither **chan** nor **devnam**, \$SET_DEVICE uses a default value of 0 for **chan**.

| devnam | |
|----------------|--|
| OpenVMS usage: | device_name |
| type: | character-coded text string |
| access: | read only |
| mechanism: | by 32- or 64-bit descriptor-fixed-length string descriptor |

The name of the device about which \$SET_DEVICE is to modify the characteristics or path settings. The **devnam** argument is the address of a character string descriptor pointing to this name string.

The device name string can be either a physical device name or a logical name. If the first character in the string is an underscore (_), the string is considered a physical device name; otherwise, the string is considered a logical name and logical name translation is performed until either a physical device name is found or the system default number of translations has been performed.

If the device name string contains a colon (:), the colon and the characters that follow it are ignored.

To identify a device to \$SET_DEVICE, you can specify either the **chan** or **devnam** argument, but you should not specify both. If both arguments are specified, the **chan** argument is used.

If you specify neither **chan** nor **devnam**, \$SET_DEVICE uses a default value of 0 for **chan**.

itmlst

| OpenVMS usage: | item_list_3 |
|----------------|---------------------|
| type: | longword (unsigned) |
| access: | read only |
| mechanism: | by reference |

Item list specifying which information about the device is to be returned. The **itmlst** argument is the address of a list of item descriptors, each of which describes an item of information. The list of item descriptors is terminated by a longword of 0.

Currently, \$SET_DEVICE allows only one valid item list entry.

The following diagram depicts the format of a single item descriptor:

| 31 | 15 0 | |
|-----------------------|---------------|--|
| Item code | Buffer length | |
| Buffer address | | |
| Return length address | | |

ZK-5186A-GE

See the **itmlst** argument in the \$GETDVI system service description for information on the meaning of these fields in the item list.

iosb

| OpenVMS usage: | io_status_block |
|----------------|---------------------|
| type: | quadword (unsigned) |
| access: | write only |
| mechanism: | by reference |

I/O status block that is to receive the final completion status. The **iosb** argument is the address of the quadword I/O status block. See **iosb** in the \$GETDVI system service description for more information.

astadr

| OpenVMS usage: | ast_procedure |
|----------------|------------------------------|
| type: | procedure value |
| access: | call without stack unwinding |
| mechanism: | by reference |

AST service routine to be executed when \$SET_DEVICE completes. The **astadr** argument is the address of this routine.

If you specify **astadr**, the AST routine executes at the same access mode as the caller of the \$SET_DEVICE service.

astprm

| OpenVMS usage: | user_arg |
|----------------|---------------------|
| type: | longword (unsigned) |
| access: | read only |
| mechanism: | by value |

AST parameter to be passed to the AST service routine specified by the **astadr** argument. The **astprm** argument is the longword parameter.

nullarg

| OpenVMS usage: | null_arg |
|----------------|---------------------|
| type: | quadword (unsigned) |
| access: | read only |
| mechanism: | by reference |

Placeholding argument reserved to Compaq and should be zero.

Item Codes

SDV\$_MP_SWITCH_PATH

Forces an immediate I/O path switch for the specified device. The active path will be switched from the current I/O path to the path name specified in the buffer for this item code. Note that issuing \$SET_DEVICE with SDV\$_MP_SWITCH_PATH will initiate the process of switching the path. A delay may occur between when the service completes and when the path switch is complete. A synchronous version of this service, \$SET_DEVICEW, is available that will wait until the path switch attempt is complete before returning to the caller.

The path name specified in this and the following item codes must be fully specified. It may be in either uppercase or lowercase, however the entire name must be specified.

The Return Length field in this and the following item codes should set to zero.

The SDVDEF macro contains these item codes.

SDV\$_MP_DISABLE_PATH

Disables the path specified in the buffer for this item code so that it will no longer be considered as a switch candidate. Note that this does not apply to the current path, which cannot be disabled. The reasons one might want to disable a path include the following:

- You know a specific path is broken or that a failover to that path will cause some members of the cluster to lose access.
- To prevent automatic switching to a selected path while it is being serviced.

SDV\$_MP_ENABLE_PATH

Re-enables the path name specified in the buffer for this item code as a switch candidate.

Description

The Set Device service modifies the characteristics of devices or I/O paths that have been established to those devices. For Multipath, the service allows the user to switch the current I/O path to a different available path and to enable and disable paths from being used for I/O.

Required Access or Privileges

None.

Required Quota None.

Related Services \$ASSIGN, \$DASSGN, \$DEVICE_SCAN, \$DEVICE_PATH_SCAN, \$GETDVI, \$GETDVIW

| SS\$_NORMAL | The service completed successfully. |
|-----------------|--|
| SS\$_ACCVIO | The device name string descriptor, device name string, or itmlst argument cannot be read; or the buffer or return length longword cannot be written. |
| SS\$_BADPARAM | The item list contains an invalid item code, or the buffer length field in an item descriptor specified insufficient space for the return length information. |
| SS\$_EXQUOTA | Quota for pool has been exceeded. |
| SS\$_IVCHAN | You specified an invalid channel number, that is, a channel number larger than the number of channels. |
| SS\$_IVDEVNAM | The device name string contains invalid characters, or neither the devnam nor chan argument was specified. |
| SS\$_NOOPER | Caller does not have OPER privileges. |
| SS\$_NOPRIV | The specified channel is not assigned or was assigned from a more privileged access mode. |
| SS\$_NOSUCHDEV | The specified device does not exist on the host system. |
| SS\$_NOSUCHPATH | The specified pathname does not exist on the host system. |

SS\$_PATHAMBIG

The specified pathname is ambiguous for this device.

\$SET_DEVICEW Set Device Characteristics and Wait

Modifies the characteristics of a device or the paths used to access that device.

The \$SET_DEVICEW completes synchronously; that is, it returns to the caller only after the requested action has taken effect.

Format

SYS\$SET_DEVICEW [efn] [,chan] [,devnam] ,itmlst [,iosb] [,astadr] [,astprm] [,nullarg]

C Prototype

int sys\$set_devicew (unsigned int efn, unsigned short int chan, void *devnam, void *itmlst, struct _iosb *iosb, void (*astadr)(__unknown_params), int astprm, struct_generic_64 *nullarg);

\$SET_IMPLICIT_AFFINITY (Alpha Only) Modify Process Implicit Affinity

On Alpha systems, controls or retrieves the activation state for the implicit affinity system capability of a specific kernel thread or of the global process default.

This service accepts 64-bit addresses.

Format

SYS\$SET_IMPLICIT_AFFINITY [pidadr] [,prcnam] [,state] [,cpu_id] [,prev_mask]

C Prototype

int sys\$set_implicit_affinity (unsigned int *pidadr, void *prcnam, struct _generic_64 *state, int cpu_id, struct _generic_64 *prev_mask);

Arguments

pidadr

| OpenVMS usage: | process_id |
|----------------|----------------------------|
| type: | longword (unsigned) |
| access: | read only |
| mechanism: | by 32- or 64-bit reference |

Process identification (PID) of a kernel thread whose implicit affinity is to be modified or returned. The **pidadr** argument is the 32- or 64-bit address of a longword that contains the PID.

Process selection is made through a combination of the **pidadr** and **prcnam** arguments. If neither are specified or if both have a zero value, the service operations are made to the user capability mask of the current kernel thread of the current calling process. The **pidadr** argument takes precedence over the **prcnam** argument where both are supplied in the service call.

If the bit constant CAP\$M_IMPLICIT_DEFAULT_ONLY is specified in the **state** argument, then the implicit affinity state portion of the default capability mask is modified or returned instead.

prcnam

| OpenVMS usage: | process_name |
|----------------|--|
| type: | character-coded text string |
| access: | read only |
| mechanism: | by 32- or 64-bit descriptor-fixed-length string descriptor |

Process name of the process whose implicit affinity capability state is to be modified or returned. The **prcnam** argument is the 32- or 64-bit address of a character string descriptor pointing to the process name string. A process can be identified with a 1- to 15-character string. The service operations are made to the user capability mask of the initial thread of the specified process.

If **pidadr** and **prcnam** are both specified, then **pidadr** is modified or returned and **prcnam** is ignored. If neither argument is specified, then the context of the current kernel thread of the calling process is modified or returned.

| state | |
|----------------|----------------------------|
| OpenVMS usage: | mask_quadword |
| type: | quadword (unsigned) |
| access: | read only |
| mechanism: | by 32- or 64-bit reference |
| | |

State options that can be selected for the affected thread's implicit affinity. The **state** argument is a pointer to a quadword bit vector wherein a bit corresponds to a requested state for the implicit affinity feature. Only the bits specified below are used; the remainder of the quadword bits are reserved.

Each option (bit) has a symbolic name, defined in the \$CAPDEF macro. The **state** argument is constructed by performing a logical OR operation using the symbolic names of each desired option.

The following table describes the symbolic name of each option:

| Symbolic Name | Description |
|------------------------------------|---|
| CAP\$M_IMPLICIT_DEFAULT_ ONLY | Indicates the specified operations are to be performed on the global cell instead of on a specific kernel thread. This bit supersedes any individual kernel thread specified in pidadr or prcnam . Specifying this bit constant applies the implicit affinity operations to all newly created processes. |
| CAP\$M_IMPLICIT_AFFINITY_SET | Indicates that the implicit affinity capability bit is to be set for the specified kernel thread. This is mutually exclusive with CAP\$M_IMPLICIT_AFFINITY_ CLEAR. |
| CAP\$M_IMPLICIT_AFFINITY_ CLEAR | Indicates that the implicit affinity capability bit is to be cleared for the specified kernel thread. This is mutually exclusive with CAP\$M_IMPLICIT_ AFFINITY_SET. |

cpu_id

| OpenVMS usage: | longword |
|----------------|---------------------|
| type: | longword (unsigned) |
| access: | read only |
| mechanism: | by value |

Identifier of the CPU requested as the first CPU on which this kernel thread is to execute. The **cpu_id** is a longword containing this number, which is in the supported range of individual CPUs from 0 to SYI\$_MAX_CPUS -1.

If no explicit CPU is needed, specifying a value of -1 in this argument indicates the system is to select the initial association based on system dynamics and load balancing.

Note that, regardless of what explicit CPU is supplied to this argument, it will be taken only as a suggestion. This service will attempt to make the requested association, but it will be superseded by another CPU if the system dynamics are adversely affected by the operation.

| prev_mask | |
|----------------|----------------------------|
| OpenVMS usage: | mask_quadword |
| type: | quadword (unsigned) |
| access: | write only |
| mechanism: | by 32- or 64-bit reference |

Previous implicit affinity state mask for the specified kernel thread before execution of this call to \$SET_IMPLICIT_AFFINITY. The **prev_mask** argument is the 32- or 64-bit address of a quadword into which \$SET_IMPLICIT_AFFINITY writes a bit mask specifying the implicit affinity state.

The current state of the kernel thread's current implicit affinity feature can be determined by testing the returned mask with the symbolic bit definitions described for the **state** argument. These bit definitions are found in the SCAPDEF macro.

Description

The Modify Process Implicit Affinity system service modifies or returns the implicit affinity state for the specified kernel thread or from the system default process creation cell.

Setting a kernel thread's implicit affinity function indicates to the system that it is to schedule the process in ways that will maximize the cache and TB performance in the current symmetric multiprocessing (SMP) configuration. This might tend to bias the process towards specific CPUs more than the standard scheduling algorithm would normally have allowed.

Required Access or Privileges

The caller must have the ALTPRI privilege to call SYS\$SET_IMPLICIT_ AFFINITY to modify its own implicit affinity capability bit. To modify another process' capability mask, the caller must have:

ALTPRI—To modify any process with a matching UIC ALTPRI and GROUP—To modify any process in the same UIC group ALTPRI and WORLD—To modify any process

To call SYS\$SET_IMPLICIT_AFFINITY simply to retrieve the state of a specific process or global bit, the caller need only have the following privileges:

None—To retrieve the state of itself or any process with a matching UIC GROUP—To retrieve the state of any process in the same UIC group WORLD—To retrieve the state of any process

Related Services

\$CPU_CAPABILITIES, \$PROCESS_CAPABILITIES, \$PROCESS_AFFINITY

Condition Values Returned

| SS\$_NORMAL | The service completed successfully. |
|-------------------|---|
| SS\$_BADPARAM | One or more arguments has an invalid value. |
| SS\$_ACCVIO | The service cannot access the locations specified by one or more arguments. |
| SS\$_NOSUCHTHREAD | The specified kernel thread does not exist. |

System Service Descriptions \$SET_IMPLICIT_AFFINITY (Alpha Only)

| SS\$_NONEXPR | The specified process does not exist, or an invalid process identification was specified. |
|---------------|---|
| SS\$_IVLOGNAM | The process name string has a length of 0 or more than 15 characters. |
| SS\$_NOPRIV | Insufficient privilege for attempted operation. |
| SS\$_CPUCAP | No CPU can run the specified process with new capabilities. |
| SS\$_INSFARG | Fewer than the required number of arguments were specified or no operation was specified. |

\$SET_PROCESS_PROPERTIESW (Alpha Only) Sets Simple Value

Sets a simple value associated with a process.

Format

SYS\$SET_PROCESS_PROPERTIESW mbz1 ,mbz2 ,mbz3 ,property ,value ,prev_value

C Prototype:

```
int sys$set_process_propertiesw (unsigned int mbz1, unsigned int mbz2, unsigned
int mbz3, unsigned int property, unsigned __int64
value, unsigned __int64 *prev_value);
```

Arguments

mbz1,mbz2,mbz3

Reserved for future use by Compaq. Must be specified as 0.

property

| OpenVMS usage: | integer |
|----------------|---------------------|
| type: | longword (unsigned) |
| access: | read only |
| mechanism: | by value |

A constant that selects which property to set.

Valid values for property are defined by the \$PPROPDEF macro as follows:

| Property Code | Description |
|--------------------|--|
| PPROP\$C_HOME_RAD: | The Resource Affinity Domain (RAD) to which the process is assigned. Newly mapped memory in the process will come from the home RAD of the process. Currently mapped memory will not move into the new home RAD unless \$PURGWS is issued. Valid values are integers between 0 and the maximum RAD on the system. Valid home RADs must also contain either memory or CPUs. |
| | Note: OpenVMS support for RADs is available only on the new AlphaServer GS series systems. For more information about using RADs, refer to the <i>OpenVMS</i> <i>Alpha Partitioning and Galaxy Guide</i> . |

System Service Descriptions \$SET_PROCESS_PROPERTIESW (Alpha Only)

| Property Code | Description |
|----------------------------|---|
| PPROP\$C_PARSE_STYLE_TEMP: | The type of command parsing to use. This value is set only for the life of the image. The value reverts to the permanent style on image rundown. Valid values are: PARSE_STYLE\$C_TRADITIONAL and PARSE_STYLE\$C_EXTENDED. |
| PPROP\$C_PARSE_STYLE_PERM: | The type of command parsing to use. This value is set for the life of the process unless the style is set again. Valid values are: PARSE_STYLE\$C_TRADITIONAL and PARSE_STYLE\$C_EXTENDED. |

value

| OpenVMS usage: | integer |
|----------------|---------------------|
| type: | quadword (unsigned) |
| access: | read |
| mechanism: | by value |

New property value.

prev_value

| OpenVMS usage: | access_mode |
|----------------|---|
| type: | quadword (unsigned) address of a quadword value |
| access: | write |
| mechanism: | by reference |

The address of a quadword that will receive the previous value of the property.

Description

The \$SET_PROCESS_PROPERTIESW system service sets a simple value associated with a process.

This service is used for changing process properties that have a maximum of a single quadword. You can only change one property value at a time per call to this service.

Required Access or Privileges

None.

Required Quota None.

Related Services \$GETJPI

Condition Values Returned

| SS\$_NORMAL | The service completed successfully. |
|-------------|-------------------------------------|
| SS\$_ACCVIO | Access violation. |

\$SET_RESOURCE_DOMAIN Set Resource Domain

Controls the association between a calling process and resource domains.

Format

SYS\$SET_RESOURCE_DOMAIN func ,rsdm_id ,domain_number ,[nullarg] ,[access] ,[acmode]

C Prototype

| int sys\$set_resource_domain | (unsigned int func, unsigned int *rsdm_id, unsigned |
|------------------------------|---|
| | int domain_number, unsigned int nullarg, unsigned int |
| | access, unsigned int acmode); |

Arguments

func

| OpenVMS usage: | function_code |
|----------------|---------------------|
| type: | longword (unsigned) |
| access: | read only |
| mechanism: | by value |

Function code specifying the action that \$SET_RESOURCE_DOMAIN is to perform. The **func** argument is a longword containing this function code. See the Function Codes section for a description of \$SET_RESOURCE_DOMAIN function codes.

| rsdm_id | |
|----------------|--|
| OpenVMS usage: | longword |
| type: | longword (unsigned) |
| access: | write only to join, read only to leave |
| mechanism: | by reference |
| meenamonn | by reference |

Resource domain identification. The **rsdm_id** argument is the address of a longword specifying the association of the calling process with the resource domain.

The RSDM\$_JOIN_DOMAIN function returns a resource domain identification. The RSDM\$_LEAVE function requires the **rsdm_id** argument as input to specify which resource domain association the process is leaving.

The resource domain identification can be used as input to the \$ENQ and \$ENQW system services.

domain_number

| OpenVMS usage: | longword |
|----------------|---------------------|
| type: | longword (unsigned) |
| access: | read only |
| mechanism: | by value |

Domain number that identifies the resource domain. The **domain_number** argument is a longword value containing the resource domain number.

The **domain_number** argument is required for the RSDM\$_JOIN_DOMAIN function but ignored for the RSDM\$_LEAVE function.

| nullarg | |
|----------------|---------------------|
| OpenVMS usage: | null_arg |
| type: | longword (unsigned) |
| access: | read only |
| mechanism: | by value |

Placeholder reserved to Compaq. You must specify 0.

access

| OpenVMS usage: | mask_longword |
|----------------|---------------------|
| type: | longword (unsigned) |
| access: | read only |
| mechanism: | by value |

Types of access desired when using the lock management services within the resource domain. The **access** argument is a longword bit mask specifying the access types required; these can include read, write, and lock.

The following table lists the symbols that the \$RSDMDEF macro defines, their descriptions, and the lock management system services that might require each type of access:

| Symbol | Access Description | System Service |
|---------------|-------------------------|--|
| RSDM\$M_READ | Read lock value blocks | \$DEQ, \$ENQ, \$ENQW, \$GETLKI, \$GETLKIW |
| RSDM\$M_WRITE | Write lock value blocks | \$DEQ, \$ENQ, \$ENQW, |
| RSDM\$M_LOCK | Take locks | \$ENQ, \$ENQW |

The service grants the desired access, provided your process has the necessary access rights to the resource domain. If you do not specify the **access** argument or if you specify 0, \$SET_RESOURCE_DOMAIN attempts to access the domain in the following order:

- 1. Read, write, lock
- 2. Read, lock
- 3. Write, lock
- 4. Lock

The access attempt terminates with the first success.

The **access** argument defaults to 0. It is ignored for the RSDM\$_LEAVE function.

acmode

| OpenVMS usage: | access_mode |
|----------------|---------------------|
| type: | longword (unsigned) |
| access: | read only |
| mechanism: | by value |

Access mode requested for the association to the resource domain. The most privileged access mode granted is the access mode of the caller. Locks cannot be taken from access modes less privileged than the access mode of the association. The **acmode** argument is a longword containing the access mode. The **\$PSLDEF** macro defines the following symbols for the access modes:

| Symbolic Name | Access Mode | Privilege Rank | |
|------------------|----------------|-------------------|--|
| PSL\$C_KERNEL | Kernel | High | |
| PSL\$C_EXEC | Executive | _ | |
| PSL\$C_SUPER | Supervisor | _ | |
| PSL\$C_USER | User | Low | |

The **acmode** argument is optional for the RSDM\$_JOIN_DOMAIN function. If you do not specify the **acmode** argument, the access mode is set to the access mode of the calling process. The **acmode** argument is ignored for the RSDM\$_ LEAVE function.

Function Codes

RSDM\$_JOIN_DOMAIN

A process has the option of forming multiple associations with one or more resource domains. Each association can have different access rights to the resource domain, such as to read lock value blocks or to write lock value blocks. This request sets up a new association with a resource domain.

\$SET_RESOURCE_DOMAIN verifies the desired access against the security profile of the resource domain. If the desired access is allowed, a new association to the resource domain is created, and a resource domain identification for the association is returned.

This function code returns the following condition values:

SS\$_NORMAL SS\$_BADPARAM SS\$_EXQUOTA SS\$_INSFMEM SS\$_NOOBJSRV SS\$_NOPRIV

RSDM\$_LEAVE

This operation requests that a process end an association with a resource domain.

A process must leave a resource domain association in the same mode as, or in a more privileged mode than, the mode in which it joined the resource domain.

Before a process can end its association with a resource domain, it must release all locks taken using that association.

This function code returns the following condition values:

SS\$_NORMAL SS\$_BADPARAM SS\$_IVMODE SS\$_RSDM_ACTIVE SS\$_RSDMNOTFOU

Description

The Set Resource Domain system service enables a process to use the lock management system services \$DEQ, \$ENQ, \$ENQW, \$GETLKI, and \$GETLKIW.

The lock management services enable processes with the appropriate access rights to take and release locks on resource names and to perform other functions related to lock management. Applications use resource names to represent resources to which they want to synchronize access. A resource domain is a namespace for resource names. A process must join a resource domain to take and release locks and to read and write value blocks associated with resources in that resource domain.

When a process requests to join a resource domain, \$SET_RESOURCE_DOMAIN performs an access check. After \$SET_RESOURCE_DOMAIN verifies the desired access to the resource domain, the service creates an association between the resource domain and the calling process. The association is represented by a resource domain identification. A process can request different types of access to the same resource domain; the type of access is a characteristic of the association with the resource domain.

Each time a process joins a resource domain, a new association is created.

Processes use their resource domain identifications when using \$ENQ or \$ENQW to request a new lock.

The service can grant the following three types of access to resource domains:

- The right to read lock value blocks
- The right to write lock value blocks
- The right to take and release locks

Required Access or Privileges

None

Required Quota

\$SET_RESOURCE_DOMAIN uses system dynamic memory, which uses BYTLM quota, for the creation of the resource domain data structures.

Related Services \$DEQ, \$ENQ, \$ENQW, \$GETLKI, \$GETLKIW

Condition Values Returned

| SS\$_NORMAL | The service completed successfully. |
|---------------|--|
| SS\$_BADPARAM | The func , the domain_number , or the rsdm_id argument was specified incorrectly. |
| SS\$_EXQUOTA | The caller has insufficient BYTLM quota. |
| SS\$_INSFMEM | There is insufficient memory to join the resource domain. |
| SS\$_IVMODE | An attempt was made to leave an association created by a more privileged access mode. |

System Service Descriptions \$SET_RESOURCE_DOMAIN

| SS\$_NOOBJSRV | The audit server process, which maintains the security profile for resource domains, is not running. The process access rights to the domain cannot be determined, so access is denied. |
|------------------|--|
| SS\$_NOPRIV | Access to the resource domain was denied. |
| SS\$_RSDM_ACTIVE | Unable to leave the resource domain because there are locks still associated with this resource domain. |
| SS\$_RSDMNOTFOU | The resource domain was not found. |

\$SET_SECURITY Set Security Characteristics

Modifies the security characteristics of a protected object.

Format

SYS\$SET_SECURITY [clsnam],[objnam],[objhan],[flags],[itmlst],[contxt],[acmode]

C Prototype

int sys\$set_security (void *clsnam, void *objnam, unsigned int *objhan, unsigned int flags, void *itmlst, unsigned int *contxt, unsigned int *acmode);

Arguments

| clsnam | |
|----------------|-----------------------------|
| OpenVMS usage: | char_string |
| type: | character-coded text string |
| access: | read only |
| mechanism: | by descriptor |

Name of the object class. The **clsnam** argument is the address of a descriptor pointing to a string that contains the name of the object class.

The following is a list of the protected object class names:

CAPABILITY COMMON_EVENT_CLUSTER DEVICE FILE GLXGRP_GLOBAL_SECTION GLXSYS_GLOBAL_SECTION GROUP_GLOBAL_SECTION ICC_ASSOCIATION LOGICAL_NAME_TABLE QUEUE RESOURCE_DOMAIN SECURITY_CLASS SYSTEM_GLOBAL_SECTION VOLUME

objnam

OpenVMS usage:char_stringtype:character-coded text stringaccess:read onlymechanism:by descriptor

Name of the protected object whose associated security profile is going to be retrieved. The **objnam** argument is the address of a descriptor pointing to a string containing the name of the protected object.

The format of an object name is class specific. The following table lists object names and describes their formats:

| Object Class | Object Name Format |
|-----------------------|--|
| CAPABILITY | A character string. Currently, the only capability object is VECTOR. |
| COMMON_EVENT_CLUSTER | Name of the event flag cluster, as defined in the Associate Common Event Flag Cluster (\$ASCEFC) system service. |
| DEVICE | Standard device specification, described in the <i>OpenVMS User's Manual</i> . |
| FILE | Standard file specification, described in the <i>OpenVMS User's Manual</i> . |
| GROUP_GLOBAL_SECTION | Section name, as defined in the Create and Map Section (\$CRMPSC) system service. |
| ICC_ASSOCIATION | ICC security object name <i>node::association_name</i> . The special node name, ICCS::, refers to entries in the clusterwide registry. For registry entries, the <i>Access</i> Access Type does not apply. |
| LOGICAL_NAME_TABLE | Table name, as defined in the Create Logical Name Table (\$CRELNT) system service. |
| QUEUE | Standard queue name, as described in the Send to Job Controller (\$SNDJBC) system service. |
| RESOURCE_DOMAIN | An identifier or octal string enclosed in brackets. |
| SECURITY_CLASS | Any class name shown in the Object Class column of this table, or a class name followed by a period (.) and the template name. Use the DCL command SHOW SECURITY to display possible template names. |
| SYSTEM_GLOBAL_SECTION | Section name, as defined in the Create and Map Section (\$CRMPSC) system service. |
| VOLUME | Volume name or name of the device on which the volume is mounted. |

objhan

| OpenVMS usage: | object_handle |
|----------------|---------------------|
| type: | longword (unsigned) |
| access: | read only |
| mechanism: | by reference |

Data structure identifying the object to address. The **objhan** argument is an address of a longword containing the object handle. You can use the **objhan** argument as an alternative to the **objnam** argument; for example, a channel number clearly specifies the file open on the channel and can serve as an object handle.

| Object Class | Object Handle Format |
|----------------------|----------------------------|
| COMMON_EVENT_CLUSTER | Event flag number |
| DEVICE | Channel number |
| FILE | Channel number |
| RESOURCE_DOMAIN | Resource domain identifier |
| VOLUME | Channel number |

The following table shows the format of the object classes:

flags

| OpenVMS usage: | flags |
|----------------|---------------|
| type: | mask_longword |
| access: | read only |
| mechanism: | by value |

Mask specifying processing options. The **flags** argument is a longword bit vector wherein a bit, when set, specifies the corresponding option. The **flags** argument requires the **contxt** argument.

The following table describes each flag:

| Symbolic Name | Description |
|---------------|--|
| OSS\$M_LOCAL | Do not update the master profile for the specified object. This flag allows you to call \$SET_SECURITY several times to modify a local copy of a profile; once the modifications are satisfactory, you can clear the OSS\$M_LOCAL flag, set the OSS\$M_RELCTX flag, and have \$SET_SECURITY update the master profile. The flag applies only to calls made with the contxt argument. |
| OSS\$M_RELCTX | Release the context structure at the completion of this request. |

The \$OSSDEF macro defines symbolic names for the flag bits. You construct the **flags** argument by specifying the symbolic names of each desired option.

| item_list_3 |
|---------------------|
| longword (unsigned) |
| read only |
| by reference |
| |

Item list specifying which information about the process or processes is to be modified. The **itmlst** argument is the address of a list of item descriptors, each of which describes an item of information. The list of item descriptors is terminated by a longword of 0.

With the item list, the user modifies the protected object's characteristics. The user defines which security characteristics to modify. If this argument is not present, only the **flags** argument is processed. Without the **itmlst** argument, you can *only* manipulate the security profile locks or release **contxt** resources.

The following data structure depicts the format of a single item descriptor:

| 31 | 15 0 |
|-----------------------|---------------|
| Item code | Buffer length |
| Buffer address | |
| Return length address | |

ZK-5186A-GE

Descriptor Field Definition A word containing an integer specifying the **Buffer length** length (in bytes) of the buffer from which \$SET SECURITY is to read the information. The length of the buffer needed depends on the item code specified in the item code field of the item descriptor. If the value of buffer length is too small, \$SET SECURITY truncates the data. Item code A word containing a symbolic code specifying the item of information that \$SET_SECURITY is to modify. The \$OSSDEF macro defines these codes. A description of each item code is given in the Item Codes section. **Buffer address** A longword containing the address of the buffer from which \$SET SECURITY is to read the information. **Return length address** Not used.

The following table defines the item descriptor fields:

contxt

| OpenVMS usage: | context |
|----------------|---------------------|
| type: | longword (unsigned) |
| access: | modify |
| mechanism: | by reference |

Value used to maintain protected object processing context when dealing with a single protected object across multiple \$GET_SECURITY/\$SET_SECURITY calls. Whenever the context value is nonzero, the class name, object name, or object handle arguments are disregarded. An input value of 0 indicates that a new context should be established.

Because an active context block consumes process memory, be sure to release the context block by setting the RELCTX flag when the profile processing is complete. \$SET_SECURITY sets the context argument to 0 once the context is released.

acmode

| OpenVMS usage: | access_mode |
|----------------|---------------------|
| type: | longword (unsigned) |
| access: | read only |
| mechanism: | by reference |

Access mode to be used in the object protection check. The **acmode** argument is the address of a longword containing the access mode. The **acmode** argument

defaults to kernel mode; however, the system compares **acmode** with the caller's access mode and uses the least privileged mode. The access modes are defined in the system macro \$PSLDEF library.

Compaq recommends that this argument be omitted (passed as zero).

Item Codes

The following table provides a summary of item codes that are valid as an item descriptor in the **itmlst** argument. The table lists the \$SET_SECURITY item codes and gives a corresponding description. Complete descriptions of each item code are provided after the table.

| Item Code | Description |
|---------------------------|--|
| OSS\$_ACL_ADD_ENTRY | Adds an access control entry (ACE) |
| OSS\$_ACL_DELETE | Deletes all unprotected ACEs in an ACL |
| OSS\$_ACL_DELETE_ALL | Deletes the ACL, including protected ACEs |
| OSS\$_ACL_DELETE_ENTRY | Deletes an ACE |
| OSS\$_ACL_FIND_ENTRY | Locates an ACE |
| OSS\$_ACL_FIND_NEXT | Positions the next ACE |
| OSS\$_ACL_FIND_TYPE | Locates an ACE of the specified type |
| OSS\$_ACL_MODIFY_ENTRY | Replaces an ACE at the current position |
| OSS\$_ACL_POSITION_BOTTOM | Sets a marker that points to the end of the ACL |
| OSS\$_ACL_POSITION_TOP | Sets a marker that points to the beginning of the ACL |
| OSS\$_OWNER | Sets the UIC or general identifier of the object's owner |
| OSS\$_PROTECTION | Sets the protection code of the object |

OSS\$_ACL_ADD_ENTRY

Adds an access control entry (ACE) pointed to by the buffer address so that it is in front of the current ACE in the access control list (ACL). See OSS\$_ACL_ POSITION for more information on explicit access control list positioning.

OSS\$_ACL_DELETE

Deletes all unprotected ACEs in an ACL.

OSS\$_ACL_DELETE_ALL

Deletes an entire ACL, including protected ACEs.

OSS\$_ACL_DELETE_ENTRY

Deletes an ACE pointed to by the buffer address or, if the buffer address is specified as 0, the ACE at the current position.

OSS\$_ACL_FIND_ENTRY

Locates an ACE pointed to by the buffer address. OSS\$_ACL_FIND_ENTRY sets the position within the ACL for succeeding ACL operations; for example, for a deletion or modification of the ACE. If the buffer address is 0, it returns SS\$_ACCVIO.

OSS\$_ACL_FIND_NEXT

Advances the current position to the next ACE in the ACL.

OSS\$_ACL_FIND_TYPE

Returns an ACE of a particular type if there is one in the buffer pointed to by the buffer address. OSS\$_ACL_FIND_TYPE sets the position within the ACL for succeeding ACL operations. If the buffer address is 0, it returns SS\$_ACCVIO.

OSS\$_ACL_MODIFY_ENTRY

Replaces an ACE at the current position with the ACE pointed to by the buffer address.

OSS\$_ACL_POSITION_BOTTOM

Sets the ACL position to point to the bottom of the ACL.

OSS\$_ACL_POSITION_TOP

Sets the ACL position to point to the top of the ACL.

OSS\$_OWNER

Sets the owner UIC of the selected object to the value in the buffer. The buffer size must be 4 bytes.

OSS\$_PROTECTION

Sets the selected object's protection code to the value in the buffer. The buffer size must be 2 bytes.

Description

The Set Security service modifies the security characteristics of a protected object. Security characteristics include such information as the protection code, the owner, and the access control list (ACL).

The security management services, \$SET_SECURITY and \$GET_SECURITY, maintain a single master copy of a profile for every protected object in an OpenVMS Cluster system. They also ensure that only one process at a time can modify an object's security profile.

When you call \$SET_SECURITY, the service performs the following steps:

- 1. It selects the specified protected object.
- 2. It fetches a local copy of the object's security profile, unless the service is operating on an existing context.
- 3. It modifies the local profile.
- 4. It updates the master copy of the profile if the local flag is clear and there was no error.
- 5. It deletes the local copy of the profile and returns if RELCTX is specified or if no context is specified.

There are different ways of identifying which protected object \$SET_SECURITY should process:

- Whenever the contxt argument has a nonzero value, \$SET_SECURITY uses the context to select the object and ignores the class name, object name, and object handle.
- With some types of objects, such as a file or a device, it is possible to select an object on the basis of its **objhan** and **clsnam** values.

• When the **clsnam** and **objnam** arguments are provided, \$SET_SECURITY uses an object's class name and object name to select the object.

The context for a security management operation can be established through either \$GET_SECURITY or \$SET_SECURITY. Whenever the context is set by one service, the other service can use it provided the necessary locks are being held. A caller to \$GET_SECURITY needs to set the write lock flag (OSS\$M_ WLOCK) to inspect a profile value, maintain the lock on the object's profile, and then modify some value through a call to \$SET_SECURITY.

There are many situations in which the **contxt** argument is essential. By establishing a context for an ACL operation, for example, a caller can retain an ACL position across calls to \$GET_SECURITY so that a set of ACEs can be read and modified sequentially. A security context is released by a call to \$SET_SECURITY or \$GET_SECURITY that sets the OSS\$M_RELCTX flag. Once the context is deleted, the user-supplied context longword is reset to 0.

Required Access or Privileges

Control access to the object is required.

Required Quota None

Related Services \$GET_SECURITY

Condition Values Returned

| SS\$_NORMAL | The service completed successfully. |
|------------------|--|
| SS\$_ACCVIO | The parameter cannot be read and the buffer cannot be written. |
| SS\$_BADPARAM | You specified an invalid object, attribute code, or item size. |
| SS\$_INSFARG | The clsnam and objnam arguments are not specified, the clsnam and objhan arguments are not specified, or the contxt argument is not specified. |
| SS\$_INVBUFLEN | The buffer size for one of the item codes was invalid. |
| SS\$_INVCLSITM | The item code that you specified is not supported for the class. |
| SS\$_INVFILFOROP | An invalid file name was specified; the file name contained either a node or wildcard specification. |
| SS\$_MMATORB | The attempted update cannot be performed. The object profile was changed by another process. |
| SS\$_NOCLASS | The named object class does not exist. |
| SS\$_OBJLOCKED | The selected object is currently write locked. |

\$SET_SYSTEM_EVENT (Alpha Only) Set System Event

Establishes a request for notification when an OpenVMS system event occurs.

Format

SYS\$SET_SYSTEM_EVENT event ,astadr ,astprm ,acmode ,flags ,handle

C Prototype

| int sys\$set_system_event | (unsigned int event, void (*astadr)(unknown_params), |
|---------------------------|---|
| | int astprm, unsigned int acmode, unsigned int flags, struct |
| | _generic_64 * handle); |

Arguments

| OpenVMS usage: | event_code |
|----------------|---------------------|
| type: | longword (unsigned) |
| access: | read only |
| mechanism: | by value |

Event code indicating the type of system event for which an AST is to be delivered. The **event** argument is a value indicating which type of event is of interest.

Each event type has a symbolic name. The \$SYSEVTDEF macro defines the following symbolic names:

| Symbolic Name | Description |
|---------------------------|--|
| SYSEVT\$C_ADD_MEMBER | One or more OpenVMS instances have joined the OpenVMS Galaxy sharing community. |
| SYSEVT\$C_DEL_MEMBER | One or more OpenVMS instances have left the OpenVMS Galaxy sharing community. |
| SYSEVT\$C_ADD_ACTIVE_CPU | One or more processors have become active within this OpenVMS instance. |
| SYSEVT\$C_DEL_ ACTIVE_CPU | One or more processors have become inactive within this OpenVMS instance. |
| SYSEVT\$C_ADD_CONFIG_CPU | One or more CPUs have been added to the set of available CPUs for this OpenVMS instance. |
| SYSEVT\$C_DEL_CONFIG_CPU | One or more processors have been removed from this OpenVMS instance. |
| SYSEVT\$C_TDF_CHANGE | The system's time differential factor has changed. |

astadr

OpenVMS usage:ast_proceduretype:procedure valueaccess:call without stack unwindingmechanism:by 32-bit or 64-bit reference

Notification AST routine to receive control after a change in OpenVMS system configuration occurs.

astprm

| OpenVMS usage: | user_arg |
|----------------|-----------|
| type: | quadword |
| access: | read only |
| mechanism: | by value |

The quadword AST parameter to be passed to the AST routine.

acmode

| OpenVMS usage: | access_mode |
|----------------|---------------------|
| type: | longword (unsigned) |
| access: | read only |
| mechanism: | by value |

Access mode at which the system event AST is to execute. The **acmode** argument is a longword containing the access mode.

Each access mode has a symbolic name. The \$PSLDEF macro defines the following symbols for the four access modes.

| Symbolic Name | Description |
|---------------|-------------|
| PSL\$C_KERNEL | Kernel |
| PSL\$C_EXEC | Executive |
| PSL\$C_SUPER | Supervisor |
| PSL\$C_USER | User |

The value of the access mode is maximized with the access mode of the caller.

flags

Defined in SYSEVTDEF.

SYSEVT\$M_REPEAT_NOTIFY

When this flag is set, event notification is repeated.

handle

| OpenVMS usage: | handle |
|----------------|---------------------|
| type: | quadword (unsigned) |
| access: | read/write |
| mechanism: | by reference |

The virtual address of a naturally aligned quadword for the event handle.

Description

The Set System Event service establishes a request for notification when a system event occurs. It may create a new system event notification object, add an event to a new or existing object, and enable notification on a new or existing object.

If the **handle** specified is zero, a new system notification request object is created, and a handle for the new object is returned.

If the **event** specified is non-zero, that event is added to the set of events which trigger notification on the notification object.

The service will verify that the input parameters specify a valid request and enable the object for notification. Notification is accomplished by AST delivery. After the AST has been delivered, notification must again be enable on the object before another notification (AST delivery) can occur if **flag** is not set.

Errors are returned in the following cases:

- If quotas are exceeded, an error is returned. It is important to note that this routine returns an error and will not retry an attempt to get quota if quota is exhausted on the first attempt.
- See the Condition Values Returned section for types of errors that can be returned.
- If the **astadr** argument is omitted, and a new notification object is being created, SS\$_BADPARAM is returned.
- If the **event** argument is incorrectly specified, SS\$_BADPARAM is returned.
- If the access mode parameter is more privileged than the mode of the caller, the mode of the caller is used.
- If specified, the **handle** argument must be writeable from the mode of the caller. SS\$_ACCVIO is returned if this is not the case.

Required Access or Privileges None

Required Quota ASTLM

Related Services \$CLEAR_SYSTEM_EVENT

Condition Values Returned

| SS\$_NORMAL | The service completed successfully. |
|---------------|---|
| SS\$_ACCVIO | The service cannot access the locations specified by one or more arguments. |
| SS\$_BADPARAM | One of more arguments has an invalid value. |
| SS\$_EXASTLM | The process exceeded its quota for outstanding ASTs. |
| SS\$_INSFMEM | The system dynamic memory is insufficient to complete the service. |

\$SHOW_INTRUSION Show Intrusion Information

Searches for and returns information about records in the intrusion database matching the caller's specifications.

Format

SYS\$SHOW_INTRUSION user_criteria ,intruder ,intruder_len ,breakin_block ,[flags] ,[context]

C Prototype

| int sys\$show_intrusion | (void *user_criteria, void *intruder, unsigned short int |
|-------------------------|--|
| | *intruder_len, void *breakin_block, unsigned int flags, |
| | unsigned int *context); |

Arguments

user_criteria

| OpenVMS usage: | char_string or item_list_3 |
|----------------|--|
| type: | character-coded text string or longword (unsigned) |
| access: | read only |
| mechanism: | by descriptor-fixed-length string descriptor or by reference |

If the CIA\$M_ITEMLIST flag is FALSE:

The **user_criteria** argument is the description of intruder or suspect. The **user_criteria** argument is the address of a character-string descriptor pointing to a buffer containing the user criteria to match an intrusion record's user specification in the intrusion database.

The **user_criteria** argument is a character string of between 1 and 1058 bytes containing characters to match the user specification on records in the intrusion database.

A user specification is any combination of the suspect's or intruder's source node name, source user name, source DECnet for OpenVMS address, local failed user name, local terminal, or the string UNKNOWN. The user specification for an intrusion record is based on the input to the \$SCAN_INTRUSION service and the settings of the LGI system parameter. For more information, refer to the *OpenVMS Guide to System Security*.

Wildcards are allowed for the **user_criteria** argument. For more information about using wildcards to scan the intrusion database, see the Description section.

If the CIA\$M_ITEMLIST flag is TRUE:

The **user_criteria** argument is now the address of an 32-bit item list. If the item list is used, one item, the CIA\$_USER_CRITERIAL item, must be present in the item list.

The following table lists the valid item descriptions for the **user_criteria** argument:

| Item | Description |
|----------------------|---|
| CIA\$_OUTPUT_LIST | Address of an 8192-byte buffer into which the service writes the associated node information for the returned intrusion record. |
| CIA\$_SCSNODE_LIST | Address of a list of 8-character null-padded SCS nodenames for which the caller wants to see intrusion information about. |
| CIA\$_USER_CRITERIAL | Address of a buffer, 1-1058 bytes long, containing the intruder or suspect. |

If a CIA\$_SCSNODE_LIST item is provided, an intrusion record will only be returned if it originated on one of the nodes specified. If a CIA\$_SCSNODE_ LIST item is not provided, records from all nodes will be candidates for display. Multiple CIA\$_SCSNODE_LIST items are permitted in the item list.

If a CIA\$_OUTPUT_LIST item is provided, the item is filled with node-count records on return. The returned intrusion record will have a breakin block with a valid attempt-count field. The node-count records will have the name and attempt-count for each node represented.

intruder

| OpenVMS usage: | char_string |
|----------------|--|
| type: | character-coded text string |
| access: | write only |
| mechanism: | by descriptor-fixed-length string descriptor |

User specification of the matched intruder or suspect record in the intrusion database. The **intruder** argument is the address of a character-string descriptor pointing to a buffer to receive the user specification of the matched record in the intrusion database.

The **intruder** argument is a 1058-byte string that will receive the user specification of a record in the intrusion database that matches the specifications in the **user_criteria** and **flags** arguments.

intruder_len

| OpenVMS usage: | string length |
|----------------|---------------------|
| type: | longword (unsigned) |
| access: | write only |
| mechanism: | by reference |

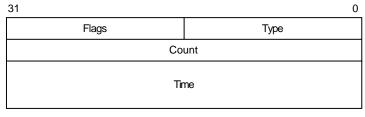
Length of returned string in the intrusion buffer. The **intruder_len** argument is the address of a longword to receive the length of the returned intrusion buffer.

The possible range of the **intruder_len** argument is 0 to 1058 bytes. If the longword specified by the argument contains a 0 after the call to the service, either the service did not find a record that matched the user criteria in the intrusion database, or there are no more matching items in the intrusion database.

breakin_block

| OpenVMS usage: | record |
|----------------|---|
| type: | block of 2 words (unsigned), 1 longword (unsigned), and |
| | 1 quadword (unsigned) |
| access: | write only |
| mechanism: | by reference |

Block to receive various information in the intrusion database about a record matching the user criteria. The **breakin_block** argument is the address of a structure with the following format:



ZK-6171A-GE

The following table defines the break-in block fields:

| Field | Description |
|-------|--|
| Туре | Unsigned word containing the type of the matched record. The possible values for the type field are TERM_USER, TERMINAL, USERNAME, and NETWORK. These constants are defined in \$CIADEF in STARLET. |
| Flags | Boolean set to TRUE (1) if the matched record is an intruder. If the value is set to FALSE (0), the matched record is only a suspect. |
| Count | Unsigned longword containing the number of login failures or break-in attempts made by the specified intruder or suspect. |
| Time | Quadword time format indicating the time when the record will expire. |

flags

| OpenVMS usage: | mask_longword |
|----------------|---------------------|
| type: | longword (unsigned) |
| access: | read only |
| mechanism: | by value |

Type of records in the intrusion database about which information is to be returned. The **flags** argument is a longword bit mask wherein each bit corresponds to an option.

Each option has a symbolic name. The \$CIADEF macro defines the following valid names:

| Symbolic Name | Description |
|------------------|---|
| CIA\$M_ALL | All records will be shown. If the flags argument is omitted, this value is assumed. |
| CIA\$M_INTRUDERS | Only intruder records matching the criteria specified by the user_criteria argument will be returned. The value of the flag field in the break-in block will always be 1. |

| Symbolic Name | Description |
|-----------------|--|
| CIA\$M_ITEMLIST | If FALSE, the user_criteria argument is a character string. If TRUE, this argument is a 32-bit item list. |
| CIA\$M_SUSPECTS | Only suspect records matching the criteria specified by the user_criteria argument will be returned. The value of the flag field in the break-in block will always be 0. |

Each of these options is mutually exclusive.

context

| OpenVMS usage: | context |
|----------------|---------------------|
| type: | longword (unsigned) |
| access: | write only |
| mechanism: | by reference |

Context information to keep between related calls to the \$SHOW_INTRUSION service. The **context** argument is the address of a longword that receives a context from the service.

The initial value contained in the unsigned longword pointed to by the **context** argument must be 0. The contents of the unsigned longword must not be changed after the service has set its value. If the contents of the **context** argument are changed between calls to the service, SS\$_BADCONTEXT will be returned.

Contexts become invalid after one-half hour of non-use. This means that if you call the \$SHOW_INTRUSION service with a wildcard in the **user_criteria** argument and do not call the service to get the next matching record within one-half hour, the context becomes invalid. If the context has become invalid, you must restart your search of the intrusion database from the beginning by resetting the context to 0.

Description

The Show Intrusion service returns information about records in the intrusion database that match the criteria you specify.

You can retrieve information about multiple records in the intrusion database by specifying wildcards for the **user_criteria** argument. For example, specifying an asterisk (*) for the **user_criteria** argument and CIA\$M_ALL_RECORDS for the **flags** argument will return information about all records in the database. Specifying TTA4* for the **user_criteria** argument and CIA\$M_SUSPECTS_ONLY for the **flags** argument will return information about all suspects who have had failures on terminal TTA4.

If you specify a wildcard string for the **user_criteria** argument, you must also include a **context** argument. Because the service can only return information about one intrusion record at a time, you must call the service repeatedly to retrieve information about more than one record. The service will return SS\$_ NOMOREITEMS when information about all of the matching records has been returned. No intrusion information is returned from the call that returns SS\$_ NOMOREITEMS.

Required Access or Privileges

SECURITY privilege is required.

Required Quota None

Related Services \$DELETE_INTRUSION, \$SCAN_INTRUSION

Condition Values Returned

| SS\$_NORMAL | The service completed successfully. |
|------------------|--|
| SS\$_ACCVIO | The user_criteria or context argument cannot be read, or the intruder , intruder_len , breakin_block , or context argument cannot be written. |
| SS\$_BADBUFLEN | The length of one of the specified arguments is out of range. |
| SS\$_BADCONTEXT | The context argument did not contain a 0 on the first call to the service. The context argument's value changed between consecutive calls to the service. |
| SS\$_BADPARAM | An invalid value was specified in the flags argument, or mutually exclusive options were specified in the flags argument. |
| SS\$_NOMOREITEMS | All items matching the specified criteria have been returned. |
| SS\$_NOSECURITY | The caller does not have SECURITY privilege. |

This service can also return any of the following messages passed from the security server:

| SECSRV\$_ NOSUCHINTRUDER | No records matching the specified criteria were found in the intrusion database. |
|------------------------------|--|
| SECSRV\$_ SERVERNOTACTIVE | The security server is not currently active. Try the request again later. |

\$SIGNAL_ARRAY_64 Signal Array

Returns the address of a 64-bit signal array. A 32-bit signal array and a mechanism array are passed to a condition handler when it is called. \$SIGNAL_ARRAY_64 provides the address of the 64-bit signal array, which might be required for programs that use 64-bit address space.

This service accepts 64-bit addresses.

Format

SYS\$SIGNAL_ARRAY_64 mcharg, sigarg_64

C Prototype

int sys\$signal_array_64 (unsigned __int64 mcharg, unsigned __int64 sigarg_64);

Arguments

mcharg

| OpenVMS usage: | mechanism array |
|----------------|---|
| type: | vector quadword (unsigned) |
| access: | read only |
| mechanism: | by 32- or 64-bit reference, array reference |

The mechanism array. The **mcharg** argument is the 32- or 64-bit address of this array, which was passed to the condition handler. \$SIGNAL_ARRAY_64 uses this structure to determine the 64-bit signal array address.

sigarg_64

| OpenVMS usage: | 64-bit signal array |
|----------------|---|
| type: | vector quadword (unsigned) |
| access: | write only |
| mechanism: | by 32- or 64-bit reference, array reference |

The 32- or 64-bit address of the 64-bit signal array is returned in this argument.

Description

\$SIGNAL_ARRAY_64 provides the address of the 64-bit version of the signal array for condition handlers that need it. It is normally needed only by applications that use 64-bit address space and want to handle errors involving addresses in that region.

For example, if an access violation occurs on a 64-bit address, the 32-bit signal array passed to the handler will contain only the low 32 bits of the effective address, because each entry is a longword. The 64-bit signal array, which can be obtained using this service, contains quadword entries, so the 64-bit address can be fully expressed.

Required Access or Privileges None Required Quota

None

System Service Descriptions \$SIGNAL_ARRAY_64

Related Services

\$PUTMSG, which accepts either a 32-bit or 64-bit signal array as an argument.

Condition Values Returned

| SS\$_NORMAL | The service completed succesfully. |
|---------------|---|
| SS\$_ACCVIO | The sigarg_64 argument cannot be written. |
| SS\$_BADPARAM | The mcharg argument is not a mechanism array in the expected format. |

\$SNDERR Send Message to Error Logger

Writes a user-specified message to the system error log file, preceding it with the date and time.

Format

SYS\$SNDERR msgbuf

C Prototype

int sys\$snderr (void *msgbuf);

Argument

| msgbuf | |
|----------------|--|
| OpenVMS usage: | char_string |
| type: | character-coded text string |
| access: | read only |
| mechanism: | by descriptor-fixed-length string descriptor |

Message to be written to the error log file. The **msgbuf** argument is the address of a character string descriptor pointing to the message text.

Description

The Send Message to Error Logger service writes a user-specified message to the system error log file, preceding it with the date and time. The \$SNDERR service requires system dynamic memory.

Required Access or Privileges

To send a message to the error log file, the calling process must have BUGCHK privilege.

Required Quota

None

Related Services

\$ALLOC, \$ASSIGN, \$BRKTHRU, \$BRKTHRUW, \$CANCEL, \$CREMBX, \$DALLOC, \$DASSGN, \$DELMBX, \$DEVICE_SCAN, \$DISMOU, \$GETDVI, \$GETDVIW, \$GETMSG, \$GETQUI, \$GETQUIW, \$INIT_VOL, \$MOUNT, \$PUTMSG, \$QIO, \$QIOW, \$SNDJBC, \$SNDJBCW, \$SNDOPR

Condition Values Returned

| SS\$_NORMAL | The service completed successfully. |
|--------------|---|
| SS\$_ACCVIO | The message buffer or buffer descriptor cannot be read by the caller. |
| SS\$_INSFMEM | The system dynamic memory is insufficient for completing the service. |
| SS\$_NOPRIV | The process does not have the required BUGCHK privilege. |

\$SNDJBC Send to Job Controller

Creates, stops, and manages queues and the batch and print jobs in those queues. The \$SNDJBC service completes asynchronously; to synchronize the completion of most operations, use the Send to Job Controller and Wait (\$SNDJBCW) service.

Format

SYS\$SNDJBC [efn],func [,nullarg] [,itmlst] [,iosb] [,astadr] [,astprm]

C Prototype

int sys\$sndjbc (unsigned int efn, unsigned short int func, unsigned int nullarg, void *itmlst, struct _iosb *iosb, void (*astadr)(__unknown_params), int astprm);

Arguments

efn

| OpenVMS usage: | ef_number |
|----------------|---------------------|
| type: | longword (unsigned) |
| access: | read only |
| mechanism: | by value |

Number of the event flag to be set when \$SNDJBC completes. The **efn** argument is a longword containing this number; however, \$SNDJBC uses only the low-order byte.

When you queue the request, \$SNDJBC clears the specified event flag (or event flag 0 if **efn** was not specified). Then, when the operation completes, \$SNDJBC sets the specified event flag (or event flag 0).

funcOpenVMS usage:function_codetype:word (unsigned)access:read onlymechanism:by value

Function code specifying the function that \$SNDJBC is to perform. The **func** argument is a word containing this function code. The \$SJCDEF macro defines the names of each function code.

You can specify only one function code in a single call to \$SNDJBC. Most function codes require or allow for additional information to be passed in the call. You pass this information by using the **itmlst** argument, which specifies a list of one or more item descriptors. Each item descriptor in turn specifies an item code, which modifies, restricts, or otherwise affects the action designated by the function code.

nullarg

| OpenVMS usage: | null_arg |
|----------------|---------------------|
| type: | longword (unsigned) |
| access: | read only |
| mechanism: | by value |

Placeholding argument reserved to Compaq.

| itmlst | |
|----------------|---------------------|
| OpenVMS usage: | item_list_3 |
| type: | longword (unsigned) |
| access: | read only |
| mechanism: | by reference |

Item list supplying information to be used in performing the function specified by the **func** argument. The **itmlst** argument is the address of the item list. The item list consists of one or more item descriptors, each of which specifies an item code. The item list is terminated by an item code of 0 or by a longword of 0. The following diagram depicts the structure of a single item descriptor:

| 31 | 15 0 | |
|-----------------------|---------------|--|
| Item code | Buffer length | |
| Buffer address | | |
| Return length address | | |

ZK-5186A-GE

The following table defines the item descriptor fields:

| Descriptor Field | Definition |
|-----------------------|--|
| Buffer length | A word specifying the length of the buffer; the buffer either supplies information to be used by \$SNDJBC or receives information from \$SNDJBC. The required length of the buffer varies, depending on the item code specified, and is given in the description of each item code. |
| Item code | A word containing an item code, which identifies the nature of the information supplied for use by \$SNDJBC or received from \$SNDJBC. Each item code has a symbolic name. The \$SJCDEF macro defines these symbol names. |
| Buffer address | A longword containing the address of the buffer that specifies or receives the information. |
| Return length address | A longword containing the address of a word to receive the length (in bytes) of information returned by \$SNDJBC. If you specify this address as 0, no length is returned. |

The item codes' symbolic names have the following format:

SJC\$_code

There are three types of item code:

• Boolean item code. Boolean item codes specify a true or false value: the form SJC\$_code specifies a true value; SJC\$_NO_code specifies a false value. The default value for the Boolean item codes is false. For all Boolean item codes, the buffer length, buffer address, and return length fields of the item descriptor must be 0.

- Input value item code. Input value item codes specify an input value to be used by \$SNDJBC. The buffer length and buffer address fields of the item descriptor must be nonzero; the return length field must be 0. Specific buffer length requirements are given in the description of each item code.
- Output value item code. Output value item codes specify a buffer for information returned by \$SNDJBC. The buffer length and buffer address fields of the item descriptor must be nonzero; the return length field can be 0 or nonzero. Specific buffer length requirements are given in the description of each item code.

Several item codes specify a queue name, form name, or characteristic name. For these item codes, the buffer must specify a string containing from 1 to 31 characters, exclusive of spaces, tabs, and null characters, which are ignored. Allowable characters in the string are uppercase alphabetic characters, lowercase alphabetic characters (which are converted to uppercase), numeric characters, the dollar sign (\$), and the underscore (_).

iosb

| OpenVMS usage: | io_status_block |
|----------------|---------------------|
| type: | quadword (unsigned) |
| access: | write only |
| mechanism: | by reference |

I/O status block into which SNDJBC writes the completion status after the requested operation has completed. The ${\bf iosb}$ argument is the address of the I/O status block.

At request initiation, \$SNDJBC sets the value of the quadword I/O status block to 0. When the requested operation completes, \$SNDJBC writes a condition value in the first longword of the I/O status block. It writes the value 0 into the second longword; this longword is unused and reserved for future use.

The condition values returned by \$SNDJBC in the I/O status block are usually condition values from the JBC facility. These condition values are defined by the \$JBCMSGDEF macro. In some cases, the condition value returned by \$SNDJBC can be an error return from a system service or an OpenVMS RMS service that is used in executing the request. For the SJC\$_SYNCHRONIZE_JOB request, the condition value returned is the completion status of the requested job.

The condition values returned from the JBC facility are listed in the Condition Values Returned in the I/O Status Block section.

Though this argument is optional, Compaq strongly recommends that you specify it, for the following reasons:

- If you are using an event flag to signal the completion of the service, you can test the I/O status block for a condition value to be sure that the event flag was not set by an event other than service completion.
- If you are using the \$SYNCH service to synchronize completion of the service, the I/O status block is a required argument for \$SYNCH.
- The condition value returned in R0 and the condition value returned in the I/O status block provide information about different aspects of the call to the \$SNDJBC service. The condition value returned in R0 gives you information about the success or failure of the service call itself; the condition value returned in the I/O status block gives you information about the success or failure of the service operation. Therefore, to accurately assess the success or

failure of the call to SNDJBC, you must check the condition values returned in both R0 and the I/O status block.

astadr

| OpenVMS usage: | ast_procedure |
|----------------|------------------------------|
| type: | procedure value |
| access: | call without stack unwinding |
| mechanism: | by reference |

AST service routine to be executed when \$SNDJBC completes. The **astadr** argument is the address of this routine.

If specified, the AST routine executes at the same access mode as the caller of \$SNDJBC.

astprm

| OpenVMS usage: | user_arg |
|----------------|---------------------|
| type: | longword (unsigned) |
| access: | read only |
| mechanism: | by value |

AST parameter to be passed to the AST service routine specified by the **astadr** argument. The **astprm** argument is this longword parameter.

Function Codes

This section describes the various function codes that are applicable to the \$SNDJBC system service.

SJC\$_ABORT_JOB

Aborts the execution of the current job from an output execution queue or the job you specified from a batch queue. By default, the job is deleted. However, for a restartable job, you can requeue it to the same queue or to another queue.

You must specify one of the following input value item codes:

SJC\$_ENTRY_NUMBER SJC\$_QUEUE

You must specify the following input value item code for batch jobs:

SJC\$_ENTRY_NUMBER

You can specify the following optional input value or Boolean item codes:

| SJC\$_DESTINATION_QUEUE | — |
|-------------------------|---------------|
| SJC\$_HOLD | SJC\$_NO_HOLD |
| SJC\$_PRIORITY | — |
| SJC\$_REQUEUE | _ |

SJC\$_ADD_FILE

Adds a file to the open job owned by the requesting process. You use this operation as part of a sequence of calls to the \$SNDJBC service to create a job with one or more files. The first call in the sequence specifies the SJC\$_CREATE_JOB operation to create an open job. Each subsequent SJC\$_ADD_FILE request associates an additional file with the job. Finally, you make an SJC\$_CLOSE_JOB request to complete the batch or print job specification.

To create a job that contains only one file, you can make a single call to \$SNDJBC that specifies the SJC\$_ENTER_FILE function code.

You must specify one of the following input value item codes:

SJC\$_FILE_IDENTIFICATION SJC\$_FILE_SPECIFICATION

You can specify the following input value or Boolean item codes:

| SJC\$_DELETE_FILE | SJC\$_NO_DELETE_FILE |
|--------------------------|-----------------------------|
| SJC\$_DOUBLE_SPACE | SJC\$_NO_DOUBLE_SPACE |
| SJC\$_FILE_BURST | SJC\$_NO_FILE_BURST |
| SJC\$_FILE_COPIES | — |
| SJC\$_FILE_FLAG | SJC\$_NO_FILE_FLAG |
| SJC\$_FILE_SETUP_MODULES | SJC\$_NO_FILE_SETUP_MODULES |
| SJC\$_FILE_TRAILER | SJC\$_NO_FILE_TRAILER |
| SJC\$_FIRST_PAGE | SJC\$_NO_FIRST_PAGE |
| SJC\$_LAST_PAGE | SJC\$_NO_LAST_PAGE |
| SJC\$_PAGE_HEADER | SJC\$_NO_PAGE_HEADER |
| SJC\$_PAGINATE | SJC\$_NO_PAGINATE |
| SJC\$_PASSALL | SJC\$_NO_PASSALL |
| | |

SJC\$_ALTER_JOB

Alters the parameters of an existing job that is not currently executing.

You must specify the following input value item code:

SJC\$_ENTRY_NUMBER

You can specify the following input value or Boolean item codes:

| SJC\$_AFTER_TIME | SJC\$_NO_AFTER_TIME |
|-----------------------------|-----------------------------|
| SJC\$_CHARACTERISTIC_NAME | SJC\$_NO_CHARACTERISTICS |
| SJC\$_CHARACTERISTIC_NUMBER | _ |
| _ | SJC\$_NO_CHECKPOINT_DATA |
| SJC\$_CLI | SJC\$_NO_CLI |
| SJC\$_CPU_LIMIT | SJC\$_NO_CPU_LIMIT |
| _ | SJC\$_NO_DELETE_FILE |
| SJC\$_DESTINATION_QUEUE | _ |
| SJC\$_DOUBLE_SPACE | SJC\$_NO_DOUBLE_SPACE |
| SJC\$_FILE_BURST | SJC\$_NO_FILE_BURST |
| SJC\$_FILE_COPIES | _ |
| SJC\$_FILE_FLAG | SJC\$_NO_FILE_FLAG |
| SJC\$_FILE_SETUP_MODULES | SJC\$_NO_FILE_SETUP_MODULES |
| SJC\$_FILE_TRAILER | SJC\$_NO_FILE_TRAILER |
| SJC\$_FIRST_PAGE | SJC\$_NO_FIRST_PAGE |
| SJC\$_FORM_NAME | _ |
| SJC\$_FORM_NUMBER | _ |

SJC\$_HOLD SJC\$_NO_HOLD SJC\$_JOB_COPIES SJC\$_JOB_DEFAULT_RETAIN SJC\$_JOB_ERROR_RETAIN SJC\$_JOB_NAME SJC\$_JOB_RETAIN SJC\$_JOB_RETAIN_TIME SJC\$_LAST_PAGE SJC\$_NO_LAST_PAGE SJC\$_LOG_DELETE SJC\$ NO LOG DELETE SJC\$ LOG QUEUE SJC\$_LOG_SPECIFICATION SJC\$_NO_LOG_SPECIFICATION SJC\$_NO_LOG_SPOOL SJC\$_LOG_SPOOL SJC\$_LOWERCASE SJC\$_NO_LOWERCASE SJC\$_NOTE SJC\$_NO_NOTE SJC\$_NOTIFY SJC\$_NO_NOTIFY SJC\$_OPERATOR_REQUEST SJC\$_NO_OPERATOR_REQUEST SJC\$_PAGE_HEADER SJC\$_NO_PAGE_HEADER SJC\$_PAGINATE SJC\$_NO_PAGINATE SJC\$_PARAMETER_1 through 8 SJC\$ NO PARAMETERS SJC\$ NO PASSALL SJC^{\$}PASSALL SJC\$_PRIORITY SJC\$_QUEUE SJC§_RESTART SJC\$ NO RESTART SJC\$ NO WSDEFAULT SJC\$ WSDEFAULT SJC\$_WSEXTENT SJC\$_NO_WSEXTENT SJC\$_WSQUOTA SJC\$_NO_WSQUOTA

If you specify the SJC\$_QUEUE item code, the \$SNDJBC service verifies that the selected job entry exists on the specified queue before modifying the job.

SJC\$_ALTER_QUEUE

Alters the parameters of a queue. The execution of current jobs is unaffected.

You must specify the following input value item code:

SJC\$_QUEUE

You can specify the following input value or Boolean item codes:

| SJC [§] BASE PRIORITY | _ |
|--------------------------------|--------------------------|
| SJC\$_CHARACTERISTIC_NAME | SJC\$_NO_CHARACTERISTICS |
| SJC\$_CHARACTERISTIC_NUMBER | _ |
| SJC\$_CLOSE_QUEUE | _ |
| SJC\$_CPU_DEFAULT | SJC\$_NO_CPU_DEFAULT |
| SJC\$_CPU_LIMIT | SJC\$_NO_CPU_LIMIT |
| SJC\$_DEFAULT_FORM_NAME | _ |
| SJC\$ DEFAULT FORM NUMBER | _ |

SJC\$ FILE BURST SJC\$_NO_FILE_BURST SJC\$_FILE_BURST_ONE SJC\$_NO_FILE_FLAG SJC\$_FILE_FLAG SJC\$_FILE_FLAG_ONE SJC\$_FILE_TRAILER SJC\$_NO_FILE_TRAILER SJC\$_FILE_TRAILER_ONE SJC\$ FORM NAME SJC\$_FORM_NUMBER SJC\$ GENERIC SELECTION SJC\$ NO GENERIC SELECTION SJC\$ JOB BURST SJC\$ NO JOB BURST SJC\$_JOB_FLAG SJC\$_NO_JOB_FLAG SJC\$_JOB_LIMIT SJC\$ JOB RESET MODULES SJC\$ NO JOB RESET MODULES SJC\$_JOB_SIZE_MAXIMUM SJC\$_NO_JOB_SIZE_MAXIMUM SJC\$_JOB_SIZE_MINIMUM SJC\$_NO_JOB_SIZE_MINIMUM SJC\$_JOB_SIZE_SCHEDULING SJC\$ NO JOB SIZE SCHEDULING SJC\$_JOB_TRAILER SJC\$_NO_JOB_TRAILER SJC\$_OPEN_QUEUE SJC\$_OWNER_UIC SJC\$ NO PAGINATE SJC^{\$}PAGINATE SJC\$_PROTECTION SJC\$_QUEUE_DESCRIPTION SJC\$_NO_QUEUE_DESCRIPTION SJC\$ RECORD BLOCKING SJC\$ NO RECORD BLOCKING SJC\$ RETAIN ALL JOBS SJC\$ NO RETAIN JOBS SJC\$_RETAIN_ERROR_JOBS SJC\$ SWAP SJC\$_NO_SWAP SJC\$_NO_WSDEFAULT SJC\$_WSDEFAULT SJC\$_WSEXTENT SJC\$_NO_WSEXTENT SJC\$_WSQUOTA SJC\$_NO_WSQUOTA

SJC\$_ASSIGN_QUEUE

Assigns a logical queue to an execution queue. The SJC\$_QUEUE item code specifies the logical queue; the SJC\$_DESTINATION_QUEUE item code specifies the execution queue.

You must specify the following input value item codes:

SJC\$_DESTINATION_QUEUE SJC\$_QUEUE

SJC\$_BATCH_CHECKPOINT

Establishes a checkpoint in a batch job. No operation is performed if the requesting process is not a batch process.

You must specify the following input value item code:

SJC\$_CHECKPOINT_DATA

SJC\$_CLOSE_DELETE

Deletes the open job owned by the requesting process. No item codes are allowed.

SJC\$_CLOSE_JOB

Completes the specification of the open job owned by the requesting process and places the job in the queue specified in the SJC\$_CREATE_JOB request that opened the job. If the SJC\$_CLOSE_JOB request completes successfully, the job is no longer an open job; it becomes a normal batch or print job.

You can specify the following output value item code:

SJC\$_JOB_STATUS_OUTPUT

SJC\$_CREATE_JOB

Creates an open job for the requesting process. If the process already owns an open job, that job is deleted.

An open job is a batch or print job that has not yet been completely specified. After you make the SJC\$_CREATE_JOB request to open the job, you can make subsequent calls to \$SNDJBC using the SJC\$_ADD_FILE function code to specify the files associated with the job. Finally, you can complete the job specification with an SJC\$_CLOSE_JOB request. If the SJC\$_CREATE_JOB operation completes successfully, the open job created is given an entry number; the job is not assigned to the queue specified in the SJC\$_CREATE_JOB operation until the SJC\$_CLOSE_JOB request completes successfully.

You must specify the following input value item code:

SJC\$_QUEUE

You can specify the following input value or Boolean item codes:

| SJC\$_ACCOUNT_NAME | _ |
|-----------------------------|--------------------------|
| SJC\$_AFTER_TIME | SJC\$_NO_AFTER_TIME |
| SJC\$_CHARACTERISTIC_NAME | SJC\$_NO_CHARACTERISTICS |
| SJC\$_CHARACTERISTIC_NUMBER | — |
| SJC\$_CLI | SJC\$_NO_CLI |
| SJC\$_CPU_LIMIT | SJC\$_NO_CPU_LIMIT |
| SJC\$_FILE_BURST | SJC\$_NO_FILE_BURST |
| SJC\$_FILE_BURST_ONE | — |
| SJC\$_FILE_FLAG | SJC\$_NO_FILE_FLAG |
| SJC\$_FILE_FLAG_ONE | — |
| SJC\$_FILE_TRAILER | SJC\$_NO_FILE_TRAILER |
| SJC\$_FILE_TRAILER_ONE | — |
| SJC\$_FIRST_PAGE | SJC\$_NO_FIRST_PAGE |
| SJC\$_FORM_NAME | — |
| SJC\$_FORM_NUMBER | — |
| SJC\$_HOLD | SJC\$_NO_HOLD |
| SJC\$_JOB_COPIES | — |
| SJC\$_JOB_DEFAULT_RETAIN | — |
| SJC\$_JOB_ERROR_RETAIN | — |
| | |

| SJC\$_JOB_NAME | _ |
|-----------------------------|----------------------------|
| SJC\$_JOB_RETAIN | _ |
| SJC\$_JOB_RETAIN_TIME | _ |
| SJC\$_LAST_PAGE | SJC\$_NO_LAST_PAGE |
| SJC\$_LOG_DELETE | SJC\$_NO_LOG_DELETE |
| SJC\$_LOG_QUEUE | _ |
| SJC\$_LOG_SPECIFICATION | SJC\$_NO_LOG_SPECIFICATION |
| SJC\$_LOG_SPOOL | SJC\$_NO_LOG_SPOOL |
| SJC\$_LOWERCASE | SJC\$_NO_LOWERCASE |
| SJC\$_NOTE | SJC\$_NO_NOTE |
| SJC\$_NOTIFY | SJC\$_NO_NOTIFY |
| SJC\$_OPERATOR_REQUEST | SJC\$_NO_OPERATOR_REQUEST |
| SJC\$_PARAMETER_1 through 8 | SJC\$_NO_PARAMETERS |
| SJC\$_PRIORITY | _ |
| SJC\$_RESTART | SJC\$_NO_RESTART |
| SJC\$_UIC | _ |
| SJC\$_USERNAME | _ |
| SJC\$_WSDEFAULT | SJC\$_NO_WSDEFAULT |
| SJC\$_WSEXTENT | SJC\$_NO_WSEXTENT |
| SJC\$_WSQUOTA | SJC\$_NO_WSQUOTA |
| | |

You can specify the following output value item code:

SJC\$_ENTRY_NUMBER_OUTPUT

SJC\$_CREATE_QUEUE

Creates a queue. If the queue already exists and is not stopped, this request performs no operation. However, if the queue already exists and is stopped, the request alters the parameters of the queue based on the item codes specified in the request; if you specify the SJC\$_CREATE_START item code, the request starts the queue.

You must specify the following input value item code:

SJC\$_QUEUE

You can specify the following input value or Boolean item codes:

| SJC\$_AUTOSTART_ON | _ |
|-----------------------------|--------------------------|
| SJC\$_BASE_PRIORITY | _ |
| SJC\$_BATCH | SJC\$_NO_BATCH |
| SJC\$_CHARACTERISTIC_NAME | SJC\$_NO_CHARACTERISTICS |
| SJC\$_CHARACTERISTIC_NUMBER | — |
| SJC\$_CLOSE_QUEUE | — |
| SJC\$_CPU_DEFAULT | SJC\$_NO_CPU_DEFAULT |
| SJC\$_CPU_LIMIT | SJC\$_NO_CPU_LIMIT |
| SJC\$_CREATE_START | _ |
| SJC\$_DEFAULT_FORM_NAME | _ |

SJC\$_DEFAULT_FORM_NUMBER SJC\$_DEVICE_NAME SJC\$_FILE_BURST SJC\$_NO_FILE_BURST SJC\$_FILE_BURST_ONE SJC\$_FILE_FLAG SJC\$_NO_FILE_FLAG SJC\$ FILE FLAG ONE SJC\$_FILE_TRAILER SJC\$_NO_FILE_TRAILER SJC\$_FILE_TRAILER_ONE SJC\$ FORM NAME SJC\$ FORM NUMBER SJC\$_GENERIC_QUEUE SJC\$_NO_GENERIC_QUEUE SJC\$_GENERIC_SELECTION SJC\$_NO_GENERIC_SELECTION SJC\$_GENERIC_TARGET ____ SJC\$_JOB_BURST SJC\$_NO_JOB_BURST SJC\$_JOB_FLAG SJC\$_NO_JOB_FLAG SJC\$_JOB_LIMIT SJC\$_JOB_RESET_MODULES SJC\$_NO_JOB_RESET_MODULES SJC\$_JOB_SIZE_MAXIMUM SJC\$_NO_JOB_SIZE_MAXIMUM SJC\$ JOB SIZE MINIMUM SJC\$ NO JOB SIZE MINIMUM SJC\$ NO JOB SIZE SJC\$_JOB_SIZE_SCHEDULING SCHEDULING SJC\$ NO JOB TRAILER SJC\$ JOB TRAILER SJC\$_LIBRARY_SPECIFICATION SJC\$ NO LIBRARY **SPECIFICATION** SJC\$_OPEN_QUEUE SJC\$_OWNER_UIC SJC\$ PAGINATE SJC\$_NO_PAGINATE SJC\$_PRINTER ____ SJC\$_PROCESSOR SJC\$_NO_PROCESSOR SJC\$ PROTECTION SJC\$_QUEUE_DESCRIPTION SJC\$_NO_QUEUE_DESCRIPTION SJC\$_QUEUE_MANAGER_NAME SJC\$ RECORD BLOCKING SJC\$ NO RECORD BLOCKING SJC\$_NO_RETAIN_JOBS SJC\$ RETAIN ALL JOBS SJC\$_RETAIN_ERROR_JOBS ____ SJC\$ SCSNODE NAME ____ SJC\$ SERVER SJC\$_SWAP SJC\$_NO_SWAP SJC\$_TERMINAL SJC\$_NO_TERMINAL SJC\$_WSDEFAULT SJC\$_NO_WSDEFAULT SJC\$ WSEXTENT SJC\$_NO_WSEXTENT SJC\$_WSQUOTA SJC\$_NO_WSQUOTA

SJC\$_DEASSIGN_QUEUE

Deassigns a logical queue from an execution queue.

You must specify the following input value item code:

SJC\$_QUEUE

SJC\$_DEFINE_CHARACTERISTIC

Defines a characteristic name and number and inserts this definition into the queue file. The characteristic name can be up to 31 characters in length. Each characteristic name must have a unique number in the range 0 to 127. If the characteristic name is already defined, the request alters the definition of the characteristic.

A job cannot execute on an execution queue unless the queue possesses all the characteristics possessed by the job; the queue can possess additional characteristics and the job will still execute.

You must specify the following input value item codes:

SJC\$_CHARACTERISTIC_NAME SJC\$_CHARACTERISTIC_NUMBER

SJC\$_DEFINE_FORM

Defines a form name and number, as well as other physical attributes of the paper stock used in printers, and inserts this definition into the system job queue file. If the form name is already defined, this request alters the definition of the form.

Forms are used only by output execution queues and print jobs. A print job cannot execute unless the stock name of a form specified for the queue is the same as the stock name specified for the job. The stock name of a form, which you specify by using the SJC\$_FORM_STOCK item code, specifies the paper stock used by the printer. Other item codes specify printing parameters for a job such as the margins, length of paper, and so on.

Each form must have a unique number. Numbers can range from 0 to 9999. When a new queue file is created, the system supplies the definition of a form named DEFAULT with number 0 and default characteristics.

You must specify the following input value item codes:

SJC\$_FORM_NAME SJC\$_FORM_NUMBER

You can specify the following input value or Boolean item codes:

| SJC\$_FORM_DESCRIPTION | _ |
|--------------------------|---------------------------------|
| SJC\$_FORM_LENGTH | _ |
| SJC\$_FORM_MARGIN_BOTTOM | _ |
| SJC\$_FORM_MARGIN_LEFT | _ |
| SJC\$_FORM_MARGIN_RIGHT | _ |
| SJC\$_FORM_MARGIN_TOP | _ |
| SJC\$_FORM_SETUP_MODULES | SJC\$_NO_FORM_SETUP_ MODULES |
| SJC\$_FORM_SHEET_FEED | SJC\$_NO_FORM_SHEET_FEED |

SJC\$_FORM_STOCK—SJC\$_FORM_TRUNCATESJC\$_NO_FORM_TRUNCATESJC\$_FORM_WIDTH—SJC\$_FORM_WRAPSJC\$_NO_FORM_WRAPSJC\$_PAGE_SETUP_MODULESSJC\$_NO_PAGE_SETUP_

MODULES

SJC\$_DELETE_CHARACTERISTIC

Deletes the definition of a characteristic name.

You must specify the following input value item code:

SJC\$_CHARACTERISTIC_NAME

SJC\$_DELETE_FORM

Deletes the definition of a form name. There must be no queues or jobs that reference the form.

You must specify the following input value item code:

SJC\$_FORM_NAME

SJC\$_DELETE_JOB

Deletes a job from the system job queue file. If the job is currently executing, it is aborted. If you specify the SJCS_QUEUE item code, the \$SNDJBC service verifies that the selected job entry exists on the specified queue before deleting the job.

You must specify the following input value item code:

SJC\$_ENTRY_NUMBER

You can specify the following input value item code:

SJC\$_QUEUE

If you specify the SJC\$_QUEUE item code, the \$SNDJBC service verifies that the selected job entry exists on the specified queue before deleting the job.

SJC\$_DELETE_QUEUE

Deletes a queue and all of the jobs in the queue. The queue must be stopped, and there must be no other queues or jobs that reference the queue.

You must specify the following input value item code:

SJC\$_QUEUE

SJC\$_DELETE_QUEUE_MANAGER

Removes all references to the specified queue manager from the shared master file. It also deletes the queue and journal files associated with the queue manager. A queue manager must be stopped to be deleted.

You must specify the following input value item code:

SJC\$_QUEUE_MANAGER_NAME

SJC\$_DISABLE_AUTOSTART

Disables autostart on a node. By default, SJC\$_DISABLE_AUTOSTART affects the requesting node. To disable autostart on a node other than the node from which the \$SNDJBC request is sent, use the SJC\$_SCSNODE_NAME item code to specify the affected node.

Disabling autostart on a node forces the appropriate queue manager to perform these tasks:

- Prevent autostart queues from failing over to the node.
- Mark all of that queue manager's autostart queues on the node as "stop pending" in preparation for a planned shutdown, allowing jobs currently executing on the queues to complete.
- Force all autostart queues with failover lists to fail over to the next available node in the queue manager's failover list on which autostart is enabled. Each queue fails over when all jobs currently executing on any of that queue manager's queues on the node have completed.

You can specify the following input value item codes:

SJC\$_QUEUE_MANAGER_NAME SJC\$_SCSNODE_NAME

For more information, refer to the OpenVMS System Manager's Manual.

SJC\$_ENABLE_AUTOSTART

Notifies the appropriate queue manager process that a node has progressed sufficiently in its startup procedure that batch and print jobs should execute.

By default, SJC\$_ENABLE_AUTOSTART affects the requesting node. To enable autostart on a node other than the node from which the \$SNDJBC request is sent, use the SJC\$_SCSNODE_NAME item code to specify the affected node. Once autostart is enabled, the queue manager starts all autostart-active queues on the appropriate node.

When a node reboots, autostart is disabled until the SJC\$_ENABLE_AUTOSTART request is entered.

You can specify the following input value item codes:

SJC\$_QUEUE_MANAGER_NAME SJC\$_SCSNODE NAME

For more information, refer to the OpenVMS System Manager's Manual.

SJC\$_ENTER_FILE

Creates a job containing one file and places the job in the specified queue. To create a job with more than one file, you must make a sequence of calls to the \$SNDJBC service using the SJC\$_CREATE_JOB, SJC\$_ADD_FILE, and SJC\$_CLOSE_JOB function codes.

You must specify the following input value item code:

SJC\$_QUEUE

You must specify one of the following input value item codes:

SJC\$_FILE_IDENTIFICATION SJC\$_FILE_SPECIFICATION

You can specify the following input value or Boolean item codes:

| SJC\$_ACCOUNT_NAME | _ |
|---------------------------|--------------------------|
| SJC\$_AFTER_TIME | SJC\$_NO_AFTER_TIME |
| SJC\$_CHARACTERISTIC_NAME | SJC\$_NO_CHARACTERISTICS |

SJC\$_CHARACTERISTIC_NUMBER SJC\$ CLI SJC\$_NO_CLI SJC\$_CPU_LIMIT SJC\$_NO_CPU_LIMIT SJC\$_DELETE_FILE SJC\$_NO_DELETE_FILE SJC\$_NO_DOUBLE_SPACE SJC\$_DOUBLE_SPACE SJC\$ FILE BURST SJC\$_NO_FILE_BURST SJC\$_FILE_COPIES SJC\$_FILE_FLAG SJC\$_NO_FILE_FLAG SJC\$_FILE_SETUP_MODULES SJC\$ NO FILE SETUP MODULES SJC\$_FILE_TRAILER SJC\$ NO FILE TRAILER SJC\$_FIRST_PAGE SJC\$_NO_FIRST_PAGE SJC\$_FORM_NAME ___ SJC\$_FORM_NUMBER _ SJC\$_HOLD SJC\$_NO_HOLD SJC\$_JOB_COPIES SJC\$_JOB_DEFAULT_RETAIN SJC\$_JOB_ERROR_RETAIN SJC\$_JOB_NAME SJC\$ JOB RETAIN ____ SJC\$ JOB RETAIN TIME SJC\$_LAST_PAGE SJC\$ NO LAST PAGE SJC\$ LOG DELETE SJC\$ NO LOG DELETE SJC\$ LOG QUEUE SJC\$ LOG SPECIFICATION SJC\$ NO LOG SPECIFICATION SJC\$ LOG SPOOL SJC\$ NO LOG SPOOL SJC\$_LOWERCASE SJC\$_NO_LOWERCASE SJC\$_NOTE SJC\$_NO_NOTE SJC\$_NOTIFY SJC\$_NO_NOTIFY SJC\$_OPERATOR_REQUEST SJC\$_NO_OPERATOR_REQUEST SJC\$_PAGE_HEADER SJC\$_NO_PAGE_HEADER SJC\$ PAGINATE SJC\$ NO PAGINATE SJC\$_PARAMETER_1 through 8 SJC\$_NO_PARAMETERS SJC\$_PASSALL SJC\$_NO_PASSALL SJC^{\$}PRIORITY ____ SJC\$ RESTART SJC\$ NO RESTART SJC^{\$_}UIC ____ SJC\$ USERNAME ____ SJC\$ WSDEFAULT SJC\$_NO_WSDEFAULT SJC\$_WSEXTENT SJC\$_NO_WSEXTENT SJC\$_WSQUOTA SJC\$_NO_WSQUOTA

You can specify the following output value item codes:

SJC\$_ENTRY_NUMBER_OUTPUT SJC\$_JOB_STATUS_OUTPUT

SJC\$_MERGE_QUEUE

Requeues all jobs in the queue specified by the item code SJC\$_QUEUE to the queue specified by the item code SJC\$_DESTINATION_QUEUE. The execution of current jobs is unaffected.

You must specify the following input value item codes:

SJC\$_DESTINATION_QUEUE SJC\$_QUEUE

SJC\$_PAUSE_QUEUE

Pauses the execution of current jobs in the specified queue and prevents the starting of jobs in that queue.

You must specify the following input value item code:

SJC\$_QUEUE

SJC\$_RESET_QUEUE

Resets the specified queue by (1) terminating and deleting each executing job that is not restartable, (2) terminating and requeuing each executing job that is restartable, and (3) stopping the queue.

You must specify the following input value item code:

SJC\$_QUEUE

SJC\$_START_ACCOUNTING

This request performs two functions. If you specify the SJC\$_ACCOUNTING_ TYPES item code, the request enables recording of the specified types of accounting records; if you do not specify SJC\$_ACCOUNTING_TYPES, the request starts the accounting manager and opens the system accounting file.

You can specify the following input value or Boolean item codes:

SJC\$_ACCOUNTING_TYPES SJC\$_NEW_VERSION

SJC\$_START_QUEUE

Permits the starting of jobs in the specified queue. If the queue was paused, current jobs are resumed.

You must specify the following input value item code:

SJC\$_QUEUE

You can specify the following input value or Boolean item codes:

| SJC\$_ALIGNMENT_MASK | — |
|-----------------------------|--------------------------|
| SJC\$_ALIGNMENT_PAGES | _ |
| SJC\$_AUTOSTART_ON | _ |
| SJC\$_BASE_PRIORITY | _ |
| SJC\$_BATCH | SJC\$_NO_BATCH |
| SJC\$_CHARACTERISTIC_NAME | SJC\$_NO_CHARACTERISTICS |
| SJC\$_CHARACTERISTIC_NUMBER | _ |
| SJC\$_CLOSE_QUEUE | _ |
| SJC\$_CPU_DEFAULT | SJC\$_NO_CPU_DEFAULT |

SJC\$_CPU_LIMIT SJC\$_DEFAULT_FORM_NAME SJC\$_DEFAULT_FORM_NUMBER SJC\$_DEVICE_NAME SJC\$_FILE_BURST SJC\$_FILE_BURST_ONE SJC\$_FILE_FLAG SJC\$_FILE_FLAG_ONE SJC\$_FILE_TRAILER SJC\$ FILE TRAILER ONE SJC\$_FORM_NAME SJC\$_FORM_NUMBER SJC\$_GENERIC_QUEUE SJC\$_GENERIC_SELECTION SJC\$_GENERIC_TARGET SJC\$_JOB_BURST SJC\$_JOB_FLAG SJC\$_JOB_LIMIT SJC\$ JOB RESET MODULES SJC\$ JOB SIZE MAXIMUM SJC\$_JOB_SIZE_MINIMUM SJC\$_JOB_SIZE_SCHEDULING SJC\$ JOB TRAILER SJC\$ LIBRARY SPECIFICATION SJC\$_NEXT_JOB SJC\$_OPEN_QUEUE SJC\$_OWNER_UIC SJC\$ PAGINATE SJC\$ PROCESSOR SJC\$_PROTECTION SJC\$ QUEUE DESCRIPTION SJC\$ RECORD BLOCKING SJC\$_RELATIVE_PAGE SJC\$ RETAIN ALL JOBS SJC\$ RETAIN ERROR JOBS

SJC\$_SCSNODE_NAME SJC\$_SEARCH_STRING SJC\$_NO_CPU_LIMIT _ ____ SJC\$_NO_FILE_BURST SJC\$_NO_FILE_FLAG SJC\$ NO FILE TRAILER _ SJC\$_NO_GENERIC_QUEUE SJC\$_NO_GENERIC_SELECTION ____ SJC\$_NO_JOB_BURST SJC\$_NO_JOB_FLAG _ SJC\$ NO JOB RESET MODULES SJC\$ NO JOB SIZE MAXIMUM SJC\$_NO_JOB_SIZE_MINIMUM SJC\$ NO JOB SIZE SCHEDULING SJC\$_NO_JOB_TRAILER SJC\$ NO LIBRARY **SPECIFICATION** SJC\$_NO_PAGINATE SJC\$_NO_PROCESSOR SJC\$ NO QUEUE DESCRIPTION SJC\$_NO_RECORD_BLOCKING ____

SJC\$_NO_RETAIN_JOBS

- _
- _

—

| SJC\$_SWAP | SJC\$_NO_SWAP |
|-------------------|--------------------|
| SJC\$_TERMINAL | SJC\$_NO_TERMINAL |
| SJC\$_TOP_OF_FILE | _ |
| SJC\$_WSDEFAULT | SJC\$_NO_WSDEFAULT |
| SJC\$_WSEXTENT | SJC\$_NO_WSEXTENT |
| SJC\$_WSQUOTA | SJC\$_NO_WSQUOTA |

SJC\$_START_QUEUE_MANAGER

Starts the clusterwide queue manager for the batch and print queuing system. It also opens the queue database.

The SJC\$_START_QUEUE_MANAGER request has the following five uses:

- To create a queue database and initially start the queue manager, issue a SJC\$_START_QUEUE_MANAGER request with the SJC\$_NEW_VERSION item code. See the description of the SJC\$_NEW_VERSION item code for more information. Once the queue manager has been started, it will remain running unless it is explicitly stopped with an SJC\$_STOP_QUEUE_MANAGER request.
- If an SJC\$_STOP_QUEUE_MANAGER request has been specified, issue a SJC\$_START_QUEUE_MANAGER request to restart the queue manager.
- In an OpenVMS Cluster environment, issue an SJC\$_START_QUEUE_ MANAGER request with the SJC\$_QUEUE_MANAGER_NODES item code to modify the list of preferred nodes on which the queue manager can run. See the description of the SJC_QUEUE_MANAGER_NODES item code for more information.
- In a cluster, issue an SJC\$_START_QUEUE_MANAGER request to ensure that the queue manager process is executing on the most preferred, available node. If the queue manager is not running on the most preferred, available node, the queue manager will be moved to that node without interruption of service. If you are using the default node list (*), the queue manager will not move. For more information, see the description of the SJC\$_QUEUE_MANAGER_NODES item code.
- To create additional queue managers, issue an SJC\$_START_QUEUE_ MANAGER request with the SJC\$_ADD_QUEUE_MANAGER and SJC\$_ QUEUE_MANAGER_NAME item codes. Note that the queue manager name must be different from the name of any queue manager currently defined. For more information about creating multiple queue managers, refer to the *OpenVMS System Manager's Manual*.

You can specify the following input value or Boolean item codes:

SJC\$_ADD_QUEUE_MANAGER SJC\$_NEW_VERSION SJC\$_QUEUE_DIRECTORY SJC\$_QUEUE_MANAGER_NAME SJC\$_QUEUE_MANAGER_NODES

SJC\$_STOP_ACCOUNTING

This request performs two functions. If you specify the SJC\$_ACCOUNTING_ TYPES item code, the request disables recording of the specified types of accounting records. If you do not specify SJC\$_ACCOUNTING_TYPES, the request stops the accounting manager and closes the system accounting file. You can specify the following input value item code:

SJC\$_ACCOUNTING_TYPES

SJC\$_STOP_ALL_QUEUES_ON_NODE

Stops all queues on a specific node. By default, all queues on the requesting node are stopped. To stop all queues on a node other than the node from which the \$SNDJBC request is sent, use the SJC\$_SCSNODE_NAME item code to specify the affected node.

Besides stopping all queues on a specific node, this request aborts each job that is currently executing. Aborted jobs that are restartable are requeued. Queues for which an autostart list has been specified fail over to the first available node in the list for which autostart is enabled.

You can specify the following input value item codes:

SJC\$_QUEUE_MANAGER_NAME SJC\$_SCSNODE_NAME

SJC\$_STOP_QUEUE

Prevents the starting of jobs in the specified queue. The execution of current jobs is unaffected.

You must specify the following input value item code:

SJC\$_QUEUE

SJC\$_STOP_QUEUE_MANAGER

Shuts down the appropriate queue manager. It disables autostart on all nodes; stops all queues; aborts each job that is currently executing, requeuing those jobs that are restartable; and closes the files of the queue database.

You can specify the following input value item code:

SJC\$_QUEUE_MANAGER_NAME

SJC\$_SYNCHRONIZE_JOB

Waits for the completion of a job, then sets the event flag, executes the completion AST if you specified **astadr**, and returns the completion status of the job to the I/O Status Block, provided you specified the **iosb** argument.

You must specify one of the following input value item codes:

SJC\$_ENTRY_NUMBER SJC\$_QUEUE

If SJC\$_QUEUE queue is specified, then you must also specify one of the following:

SJC\$_ENTRY_NUMBER SJC\$_JOB_NAME

SJC\$_WRITE_ACCOUNTING

Writes an accounting record.

You must specify the following input value item code:

SJC\$_ACCOUNTING_MESSAGE

Item Codes

SJC\$_ACCOUNT_NAME

Input value item code that specifies the account name of the user on behalf of whom the request is made. The buffer must specify a string from 1 to 8 characters. By default, the account name for batch and print jobs is taken from the requesting process.

You need CMKRNL privilege to use this item code.

(Valid for SJC\$_CREATE_JOB, SJC\$_ENTER_FILE function codes)

SJC\$_ACCOUNTING_MESSAGE

Input value item code. It causes the contents of the buffer to be placed in a "user message" accounting record. The buffer must specify a string from 1 to 255 characters.

(Valid for SJC\$_WRITE_ACCOUNTING function code)

SJC\$_ACCOUNTING_TYPES

Input value item code. It enables or disables accounting-record types. When an accounting-record type is enabled, the event designated by that type will be recorded in the accounting record. The buffer must contain a longword bit vector wherein each bit set specifies an accounting-record type. Undefined bits must be 0.

The \$SJCDEF macro defines the symbolic names for the accounting-record types. Following is a list of each accounting-record type and the system event to which it corresponds:

| Accounting-Record Type | Corresponding System Event |
|---------------------------|----------------------------|
| SJC\$V_ACCT_IMAGE | Image terminations |
| SJC\$V_ACCT_LOGIN_FAILURE | Login failures |
| SJC\$V_ACCT_MESSAGE | User messages sent |
| SJC\$V_ACCT_PRINT | Print job terminations |
| SJC\$V_ACCT_PROCESS | Process terminations |

The following accounting-record types, when enabled, provide additional information about image and process termination; specifically, they describe the type of image or process that has terminated:

| Accounting-Record Type | Type of Image or Process | |
|-------------------------|--------------------------|--|
| SJC\$V_ACCT_BATCH | Batch process | |
| SJC\$V_ACCT_DETACHED | Detached process | |
| SJC\$V_ACCT_INTERACTIVE | Interactive process | |
| SJC\$V_ACCT_NETWORK | Network process | |
| SJC\$V_ACCT_SUBPROCESS | Subprocess | |

(Valid for SJC\$_START_ACCOUNTING, SJC\$_STOP_ACCOUNTING function codes)

SJC\$_ADD_QUEUE_MANAGER

Boolean item code. It specifies that a new queue manager process should be defined in the master file. The operating system allows no more than five queue managers in a cluster.

(Valid for SJC\$_START_QUEUE_MANAGER function code)

SJC\$_AFTER_TIME

SJC\$_NO_AFTER_TIME

The SJC\$_AFTER_TIME item code is an input value item code. It specifies that the job can execute only if the system time is greater than or equal to the quadword time value contained in the buffer. The buffer must contain either an absolute time value or a delta time value; \$SNDJBC converts delta time values to absolute time values by adding the current system time. The time value specified must be in the future, or it will be set to the current time.

The SJC\$_NO_AFTER_TIME item code is a Boolean item code. It cancels the effect of a SJC\$_AFTER_TIME item code previously specified for the job; the job can execute immediately. It is the default.

(Valid for SJC\$_ALTER_JOB, SJC\$_CREATE_JOB, SJC\$_ENTER_FILE function codes)

SJC\$_ALIGNMENT_MASK

Boolean item code. It is meaningful only for output execution queues and only when the SJC\$_ALIGNMENT_PAGES item code is also specified. The SJC\$_ ALIGNMENT_MASK item code causes the data printed on form alignment pages to be masked: all alphabetic characters are replaced with the letter X and all numeric characters with the number 9.

(Valid for SJC\$_START_QUEUE function code)

SJC\$_ALIGNMENT_PAGES

Input value item code. It is meaningful only for output execution queues. It specifies that the queue be placed in form-alignment state and that a number of alignment pages be printed. The buffer must contain a longword value in the range 1 to 20; this value specifies how many alignment pages are to be printed.

(Valid for SJC\$_START_QUEUE function code)

SJC\$_AUTOSTART_ON

Input value item code. For a batch queue, it uses as its value a comma-separated list of the nodes on which the specified queue can be located. Each node name must be followed by a double colon (::).

For an output queue, it uses as its value a comma-separated list of the names of the nodes and devices to which the specified queue's output can be sent. Each node name must be followed by a double colon, and each device name can be followed by the optional colon [:].

By specifying this item code, you designate a queue as an autostart queue. If you specify more than one node name (within an OpenVMS Cluster environment), the queue can automatically fail over if the node on which the queue is running is removed from the cluster.

This item code cannot be used with the SJC\$_SCSNODE_NAME and SJC\$_ DEVICE_NAME item codes.

For more information, refer to the OpenVMS System Manager's Manual.

(Valid for SJC\$_CREATE_QUEUE, SJC\$_START_QUEUE function codes)

SJC\$_BASE_PRIORITY

Input value item code. It is meaningful only for execution queues. It specifies the base priority of batch processes initiated from a batch execution queue or of a symbiont process connected to an output execution queue. A symbiont process can control several queues; however, the base priority of the symbiont process is established by the first queue to which it is connected. The buffer must contain a longword value in the range 0 to 15; this value specifies the base priority.

By default, the base priority is the value of the system parameter DEFPRI.

(Valid for SJC\$_ALTER_QUEUE, SJC\$_CREATE_QUEUE, SJC\$_START_ QUEUE function codes)

SJC\$_BATCH

SJC\$_NO_BATCH

The SJC\$_BATCH item code is a Boolean item code. It specifies that the queue is a batch execution queue or a generic batch queue, and thus can process only batch jobs.

The SJC\$_BATCH, SJC\$_PRINTER, SJC\$_SERVER, and SJC\$_TERMINAL item codes are mutually exclusive. If none of these item codes are specified, the default is SJC\$_PRINTER.

The SJC\$_NO_BATCH item code is a Boolean item code. It specifies that the queue is not a batch queue but rather an output execution or generic output queue, and thus can process only print jobs. It is the default.

For the SJC\$_START_QUEUE function code, SJC\$_BATCH and SJC\$_NO_ BATCH are supported for compatibility with VAX VMS Version 4.n, but might not be supported in the future.

(Valid for SJC\$_CREATE_QUEUE, SJC\$_START_QUEUE function codes)

SJC\$_CHARACTERISTIC_NAME SJC\$_CHARACTERISTIC_NUMBER SJC\$_NO_CHARACTERISTICS

The SJC\$_CHARACTERISTIC_NAME and SJC\$_CHARACTERISTIC_NUMBER item codes are both input value item codes. Both specify characteristics for jobs or queues, and they can be used interchangeably. The characteristics are user defined.

The SJC\$_DEFINE_CHARACTERISTIC and SJC\$_DELETE_

CHARACTERISTIC function codes include and delete, respectively, a specified characteristic from the system job queue file. A job cannot execute on an execution queue unless the queue possesses all the characteristics possessed by the job; the queue can possess additional characteristics and the job will still execute.

The SJC\$_CHARACTERISTIC_NAME and SJC\$_CHARACTERISTIC_NUMBER item codes can appear as many times as necessary in a single call to \$SNDJBC; the set of characteristics so defined in the call completely replaces the set of characteristics defined by a prior call. The SJC\$_NO_CHARACTERISTICS item code cancels all defined characteristics for the job or queue. By default, a queue or job has no defined characteristics. The string can contain uppercase or lowercase characters (lowercase are converted to uppercase), numeric characters, dollar signs (\$), and underscores (_). If the string is a logical name, SYS\$SNDJBC translates it iteratively until the equivalence string is found or the number of translations allowed by the system has been performed. The maximum length of the final character string is 31 characters; spaces, tabs, and null characters are ignored.

For SJC\$_CHARACTERISTIC_NUMBER, the buffer must contain a longword value in the range 0 to 127. This number identifies a characteristic.

SJC\$_NO_CHARACTERISTICS is a Boolean item code.

(The following function codes are valid for SJC_CHARACTERISTIC_NAME item code:

SJC\$_ALTER_JOB SJC\$_ALTER_QUEUE SJC\$_CREATE_JOB SJC\$_CREATE_QUEUE SJC\$_DEFINE_CHARACTERISTIC SJC\$_DELETE_CHARACTERISTIC SJC\$_ENTER_FILE SJC\$_START_QUEUE)

(The following function codes are valid for SJC\$_CHARACTERISTIC_NUMBER item code:

SJC\$_ALTER_JOB SJC\$_ALTER_QUEUE SJC\$_CREATE_JOB SJC\$_CREATE_QUEUE SJC\$_DEFINE_CHARACTERISTIC SJC\$_ENTER_FILE SJC\$_START_QUEUE)

SJC\$_CHECKPOINT_DATA

Input value item code. It specifies the value of the DCL symbol BATCH\$RESTART for a batch job that is restarted. The buffer must contain a string no longer than 255 characters; this string is the value of the symbol BATCH\$RESTART.

(Valid for SJC\$_BATCH_CHECKPOINT function code)

SJC\$_NO_CHECKPOINT_DATA

Boolean item code. It cancels a previous specification of the BATCH\$RESTART symbol; the SJC\$_NO_CHECKPOINT_DATA item code also cancels a checkpoint in a print job so that the entire job is reprinted. By default, the BATCH\$RESTART symbol is undefined.

(Valid for SJC\$_ALTER_JOB function code)

SJC\$_CLI

SJC\$_NO_CLI

The SJC\$_CLI item code is an input value item code. It is meaningful only for batch jobs. It specifies that the command language interpreter to be executed is SYS\$SYSTEM:name.EXE, where *name* is a valid OpenVMS RMS file name. The buffer must specify a name string from 1 to 39 characters.

The SJC\$_NO_CLI item code is a Boolean item code. It specifies that the command language interpreter to be executed is the one specified in the user authorization file. It is the default.

(Valid for SJC\$_ALTER_JOB, SJC\$_CREATE_JOB, SJC\$_ENTER_FILE function codes)

SJC\$_CLOSE_QUEUE

The SJC\$_CLOSE_QUEUE item code is a Boolean item code. It specifies that jobs cannot be entered in the queue. If the queue is closed, you can specify the SJC\$_OPEN_QUEUE item code to permit jobs to be entered in the queue. By default, the queue is open.

Whether a queue is open or closed is independent of any other queue states (such as paused, stalled, stopped).

(Valid for SJC\$_ALTER_QUEUE, SJC\$_CREATE_QUEUE, SJC\$_START_ QUEUE function codes)

SJC\$_CPU_DEFAULT SJC\$_NO_CPU_DEFAULT

The SJC\$_CPU_DEFAULT item code is an input value item code. It is meaningful only for batch execution queues. It specifies the default CPU time limit in 10-millisecond units. The buffer contains this longword value. The value 0 specifies unlimited CPU time. You can specify a value that represents up to 497 days of CPU time.

The SJC\$_NO_CPU_DEFAULT item code is a Boolean item code. It is meaningful only for batch execution queues. It specifies that no default CPU time limit is to apply to the job. It is the default.

A CPU time limit for the process is included in each user record in the system user authorization file (UAF). You can also specify any or all of the following: a CPU time limit for individual jobs, a default CPU time limit for all jobs in a given queue, and a maximum CPU time limit for all jobs in a given queue. Table SYS2–6 shows the action taken when you specify a value for SJC\$_CPU_DEFAULT.

| CPU Time Limit Specified for Job? | Default CPU Time Limit Specified for Queue? | Maximum CPU Time Specified for Queue? | Action Taken |
|---|---|---|---|
| No | No | No | Use UAF value |
| Yes | No | No | Use smaller of job's limit and UAF value |
| Yes | Yes | No | Use smaller of job's limit and UAF value |
| Yes | No | Yes | Use smaller of job's limit and maximum |
| Yes | Yes | Yes | Use smaller of job's limit and maximum |
| | | | (continued on next page) |

Table SYS2–6 CPU Time Limit Decision Table

| CPU Time Limit Specified for Job? | Default CPU Time Limit Specified for Queue? | Maximum CPU Time Specified for Queue? | Action Taken |
|---|---|---|--|
| No | Yes | Yes | Use smaller of queue's default and maximum |
| No | No | Yes | Use maximum |
| No | Yes | No | Use smaller of UAF value and queue's default |

Table SYS2–6 (Cont.) CPU Time Limit Decision Table

(Valid for SJC\$_ALTER_QUEUE, SJC\$_CREATE_QUEUE, SJC\$_START_ QUEUE function codes)

SJC\$_CPU_LIMIT SJC\$_NO_CPU_LIMIT

The SJC\$_CPU_LIMIT item code is an input value item code. It is meaningful only for batch execution queues and batch jobs. It specifies the maximum CPU time limit for batch jobs in 10-millisecond units. The buffer must contain this longword value. The value 0 specifies unlimited CPU time. You can specify a value that represents up to 497 days of CPU time.

The SJC\$_NO_CPU_LIMIT item code is a Boolean item code. It is meaningful only for batch execution queues and batch jobs. It specifies that no maximum CPU time limit is to apply to the job. It is the default.

For information about the action taken when you specify a value for SJC\$_CPU_ LIMIT, refer to the description of the SJC\$_CPU_DEFAULT item code and to Table SYS2–6.

(Valid for SJC\$_ALTER_JOB, SJC\$_ALTER_QUEUE, SJC\$_CREATE_JOB, SJC\$_CREATE_QUEUE, SJC\$_ENTER_FILE, SJC\$_START_QUEUE function codes)

SJC\$_CREATE_START

Boolean item code. It specifies that a queue be started after it is created. By default, a queue remains stopped after it is created.

(Valid for SJC\$_CREATE_QUEUE function code)

SJC\$_DEFAULT_FORM_NAME

SJC\$_DEFAULT_FORM_NUMBER

The SJC\$_DEFAULT_FORM_NAME and SJC\$_DEFAULT_FORM_NUMBER item codes are input value item codes. They specify the default form for a specific output queue by name and by number, respectively.

When you specify a default form for an output queue, the queue uses the queuespecific default form, rather than the systemwide default form, to process any job that does not explicitly specify a form.

For SJC\$_DEFAULT_FORM_NAME, the buffer must specify a form name. The string can contain uppercase or lowercase characters (lowercase are converted to uppercase), numeric characters, dollar signs (\$), and underscores (_). If the string is a logical name, SYS\$SNDJBC translates it iteratively until the equivalence string is found or the number of translations allowed by the system

has been performed. The maximum length of the final character string is 31 characters; spaces, tabs, and null characters are ignored.

For SJC\$_DEFAULT_FORM_NUMBER, the buffer must specify a longword value. You should use only one of these item codes to identify a default form for the queue.

(Valid for SJC\$_ALTER_QUEUE, SJC\$_CREATE_QUEUE, SJC\$_START_ QUEUE function codes)

SJC\$_DELETE_FILE SJC\$_NO_DELETE_FILE

The SJC\$_DELETE_FILE item code is a Boolean item code. It specifies that a file should be deleted after the job completes. The file that is deleted is the batch or print file submitted for execution. You cannot specify this item code with the SJC\$_ALTER_JOB function code, which alters the parameters for an already existing job; you can make a file deletion request only when a job is first submitted to the queue.

The SJC\$_NO_DELETE_FILE item code is a Boolean item code. It specifies that a file should not be deleted after execution of the job. It is the default. You can specify this item code with the SJC\$_ALTER_JOB function code; this makes it possible to cancel a file deletion request that was made when the job was first submitted to the queue.

(Valid for SJC\$_ADD_FILE, SJC\$_ENTER_FILE function codes)

SJC\$_DESTINATION_QUEUE

Input value item code. When you specify the SJC\$_ASSIGN_QUEUE function code, SJC\$_DESTINATION_QUEUE specifies the name of the execution queue to which the logical queue is assigned. When you specify the SJC\$_ABORT_____JOB, SJC\$_ALTER_JOB, or SJC\$_MERGE_QUEUE function code, SJC\$_____DESTINATION_QUEUE specifies the name of the queue into which jobs are placed. By default, jobs remain in the original queue.

The string can contain uppercase or lowercase characters (lowercase are converted to uppercase), numeric characters, dollar signs (\$), and underscores (_). If the string is a logical name, SYS\$SNDJBC translates it iteratively until the equivalence string is found or the number of translations allowed by the system has been performed. The maximum length of the final character string is 31 characters; spaces, tabs, and null characters are ignored.

(Valid for SJC\$_ABORT_JOB, SJC\$_ALTER_JOB, SJC\$_ASSIGN_QUEUE, and SJC\$_MERGE_QUEUE function codes)

SJC\$_DEVICE_NAME

Input value item code. It specifies the name of the device managed by the output execution queue. The buffer must specify a string from 1 to 31 characters. In an OpenVMS Cluster environment, the SJC\$_SCSNODE_NAME item code is used to specify the name of the node on which the device is located.

This item code cannot be used with the SJC\$_AUTOSTART_ON item code.

(Valid for SJC\$_CREATE_QUEUE, SJC\$_START_QUEUE function codes)

SJC\$_DOUBLE_SPACE

SJC\$_NO_DOUBLE_SPACE

The SJC\$_DOUBLE_SPACE item code is a Boolean item code. It is meaningful only for output execution queues. It specifies that the symbiont should print the file with double spacing.

The SJC\$_NO_DOUBLE_SPACE item code is a Boolean item code. It specifies that the symbiont should print the file with single spacing. It is the default.

(Valid for SJC\$_ADD_FILE, SJC\$_ALTER_JOB, SJC\$_ENTER_FILE function codes)

SJC\$_ENTRY_NUMBER

Input value item code. It specifies the entry number of the job on which to perform the function. The buffer must contain this entry number.

(Valid for SJC\$_ABORT_JOB, SJC\$_ALTER_JOB, SJC\$_DELETE_JOB, SJC\$_ SYNCHRONIZE function codes)

SJC\$_ENTRY_NUMBER_OUTPUT

Output value item code. The buffer must specify a longword into which \$SNDJBC will write the entry number of a created job.

(Valid for SJC\$_CREATE_JOB, SJC\$_ENTER_FILE function codes)

SJC\$_FILE_BURST

SJC\$_FILE_BURST_ONE

SJC\$_NO_FILE_BURST

The SJC\$_FILE_BURST item code is a Boolean item code. It is meaningful only for output execution queues. It specifies that burst and flag pages are to be printed preceding a file. If you specify SJC\$_FILE_BURST for a job, it specifies the default for all files in the job; if you specify it for an output execution queue, it specifies the default for all jobs executed from that queue.

The SJC\$_FILE_BURST_ONE item code is a Boolean item code. It is meaningful only for output execution queues. It specifies that a burst page is to be printed preceding a file. If you specify SJC\$_FILE_BURST_ONE for a job, this item code specifies that a burst page is to be printed preceding only the first copy of the first file in the job; if you specify SJC\$_FILE_BURST_ONE for an output execution queue, the item code specifies this behavior as the default for all jobs executed from that queue.

The SJC\$_NO_FILE_BURST item code is a Boolean item code. It is meaningful only for output execution queues. It specifies that no burst page should be printed. It is the default.

(The following function codes are valid for SJC\$_FILE_BURST item code:

SJC\$_ADD_FILE SJC\$_ALTER_JOB SJC\$_ALTER_QUEUE SJC\$_CREATE_JOB SJC\$_CREATE_QUEUE SJC\$_ENTER_FILE SJC\$_START_QUEUE)

(The following function codes are valid for SJC\$_FILE_BURST_ONE item code:

SJC\$_ALTER_QUEUE SJC\$_CREATE_JOB SJC_CREATE_QUEUE SJC_START_QUEUE)

SJC\$_FILE_COPIES

Input value item code. It is meaningful only for output execution queues. It specifies the number of times a file is printed. By default, a file is repeated once. The buffer must specify a longword value from 1 to 255; this value is the repeat count.

(Valid for SJC\$_ADD_FILE, SJC\$_ALTER_JOB, SJC\$_ENTER_FILE function codes)

SJC\$_FILE_FLAG SJC\$_FILE_FLAG_ONE SJC\$_NO_FILE_FLAG

The SJC\$_FILE_FLAG item code is a Boolean item code. It is meaningful only for output execution queues. It specifies that a flag page is to be printed preceding a file. If you specify SJC\$_FILE_FLAG for a job, this item code indicates the default for all files in the job; if you specify it for an output execution queue, SJC\$_FILE_FLAG indicates the default for all jobs executed from that queue.

The SJC\$_FILE_FLAG_ONE item code is a Boolean item code. It is meaningful only for output execution queues. It specifies that a flag page is to be printed preceding a file. If you specify SJC\$_FILE_FLAG_ONE for a job, this item code specifies that a flag page is to be printed preceding only the first copy of the first file in the job; if you specify SJC\$_FILE_FLAG_ONE for an output execution queue, it indicates this behavior as the default for all jobs executed from that queue.

The SJC\$_NO_FILE_FLAG item code is a Boolean item code. It is meaningful only for output execution queues. It specifies that no flag page should be printed by default for jobs within the queue.

(The following function codes are valid for SJC\$_FILE_FLAG item code:

SJC\$_ADD_FILE SJC\$_ALTER_JOB SJC\$_ALTER_QUEUE SJC\$_CREATE_JOB SJC\$_CREATE_QUEUE SJC\$_ENTER_FILE SJC\$_START_QUEUE)

(The following function codes are valid for SJC\$_FLAG_ONE item code:

SJC\$_ALTER_QUEUE SJC\$_CREATE_JOB SJC\$_CREATE_QUEUE SJC\$_START_QUEUE)

SJC\$_FILE_IDENTIFICATION

Input value item code. It specifies the file to be processed. The buffer contains a 28-byte value that identifies the file to be processed. This value specifies (in order) the following three file-identification fields in the OpenVMS RMS NAM block: the 16-byte NAM\$T_DVI field, the 6-byte NAM\$W_FID field, and the 6-byte NAM\$W_DID field. These fields occur consecutively in the NAM block.

If you specify SJC\$_FILE_IDENTIFICATION, you must omit the SJC\$_FILE_ SPECIFICATION item code. (Valid for SJC\$_ADD_FILE, SJC\$_ENTER_FILE function codes)

SJC\$_FILE_SETUP_MODULES SJC\$_NO_FILE_SETUP_MODULES

The SJC\$_FILE_SETUP_MODULES item code is an input value item code. It is meaningful only for output execution queues. It specifies that a list of text modules should be extracted from the device control library and copied to the printer before a file is printed. The buffer must contain a list of text module names, with a comma separating each name.

The SJC\$_NO_FILE_SETUP_MODULES item code is a Boolean item code. It is meaningful only for output execution queues. It specifies that no text modules should be copied before printing a file. It is the default.

(Valid for SJC\$_ADD_FILE, SJC\$_ALTER_JOB, SJC\$_ENTER_FILE function codes)

SJC\$_FILE_SPECIFICATION

Input value item code. It identifies the file to be processed. The buffer must contain the file specification of the file to be processed. The \$SNDJBC service converts the file specification to the corresponding file identification and proceeds as if the SJC\$_FILE_IDENTIFICATION item code had been specified. If you specify SJC\$_FILE_SPECIFICATION, you must omit the SJC\$_FILE_IDENTIFICATION item code.

(Valid for SJC\$_ADD_FILE, SJC\$_ENTER_FILE function codes)

SJC\$_FILE_TRAILER SJC\$_FILE_TRAILER_ONE SJC\$_NO_FILE_TRAILER

The SJC\$_FILE_TRAILER item code is a Boolean item code. It is meaningful only for output execution queues. It specifies that a trailer page is to be printed following a file. If you specify SJC\$_FILE_TRAILER for a job, this item code indicates the default for all files in the job; if you specify it for an output execution queue, SJC\$_FILE_TRAILER specifies the default for all jobs executed on that queue.

The SJC\$_FILE_TRAILER_ONE item code is a Boolean item code. It is meaningful only for output execution queues. It specifies that a trailer page is to be printed following a file. If you specify SJC\$_FILE_TRAILER_ONE for a job, this item code indicates that a trailer page is to be printed following only the last copy of the last file in the job; if you specify it for an output execution queue, SJC\$_FILE_TRAILER_ONE indicates this behavior as the default for all jobs executed on that queue.

The SJC\$_NO_FILE_TRAILER item code is a Boolean item code. It is meaningful only for output execution queues. It specifies that no trailer page should be printed. It is the default.

(The following function codes are valid for SJC\$_FILE_TRAILER item code:

SJC\$_ADD_FILE SJC\$_ALTER_JOB SJC\$_ALTER_QUEUE SJC\$_CREATE_JOB SJC\$_CREATE_QUEUE SJC\$_ENTER_FILE SJC\$_START_QUEUE) (The following function codes are valid for SJC\$_FILE_TRAILER_ONE item code:

SJC\$_ALTER_QUEUE SJC\$_CREATE_JOB SJC\$_CREATE_QUEUE SJC\$_START_QUEUE)

SJC\$_FIRST_PAGE SJC\$_NO_FIRST_PAGE

The SJC\$_FIRST_PAGE item code is an input value item code. It is meaningful only for jobs queued to output execution queues. It specifies the page number at which printing should begin. The buffer must contain a nonzero longword value specifying this page number.

The SJC\$_NO_FIRST_PAGE item code is a Boolean item code. It is meaningful only for jobs queued to output execution queues. It specifies that printing should begin with the first page. It is the default.

(Valid for SJC\$_ADD_FILE, SJC\$_ALTER_JOB, SJC\$_ENTER_FILE function codes)

SJC\$_FORM_DESCRIPTION

Input value item code. It provides operator-supplied information describing the form. By default, the form name is used. The buffer must specify a string of no more than 255 characters.

(Valid for SJC\$_DEFINE_FORM function code)

SJC\$_FORM_LENGTH

Input value item code. It specifies the physical length of the form in lines. The buffer must contain a nonzero longword integer value. By default, the form length is 66 lines.

(Valid for SJC\$_DEFINE_FORM function code)

SJC\$_FORM_MARGIN_BOTTOM

Input value item code. It specifies the bottom margin of the form in lines. By default, the bottom margin is 6 lines.

(Valid for SJC\$_DEFINE_FORM function code)

SJC\$_FORM_MARGIN_LEFT

Input value item code. It specifies the width of the left margin of the form in characters. By default, the left margin is 0. The buffer must specify a longword value.

(Valid for SJC\$_DEFINE_FORM function code)

SJC\$_FORM_MARGIN_RIGHT

Input value item code. It specifies the width of the right margin of the form in characters. By default, the right margin is 0. The buffer must specify a longword value.

(Valid for SJC\$_DEFINE_FORM function code)

SJC\$_FORM_MARGIN_TOP

Input value item code. It specifies the top margin of the form in lines. By default, the top margin is 0.

(Valid for SJC\$_DEFINE_FORM function code)

SJC\$_FORM_NAME SJC\$_FORM_NUMBER

The SJC\$_FORM_NAME and SJC\$_FORM_NUMBER item codes are input value item codes. They specify a mounted form for the queue by name and by number, respectively. For SJC\$_FORM_NAME, the buffer must specify a form name. For SJC\$_FORM_NUMBER, the buffer must specify a longword value. You should use only one of these two item codes to identify a form in queue and job related function codes.

The SJC\$_DEFINE_FORM and SJC\$_DELETE_FORM function codes include and delete, respectively, a specified form name and number from the system job queue file. The mounted form indicates the stock type of the output queue. A job cannot execute on an output queue unless the stock type of the form specified (by name or number) for the job item code is the same as the stock type of the mounted form specified for the queue. For more information about how the stock type of a form affects job processing, refer to the *OpenVMS System Manager's Manual.*

The string can contain uppercase or lowercase characters (lowercase are converted to uppercase), numeric characters, dollar signs (\$), and underscores (_). If the string is a logical name, SYS\$SNDJBC translates it iteratively until the equivalence string is found or the number of translations allowed by the system has been performed. The maximum length of the final character string is 31 characters; spaces, tabs, and null characters are ignored.

(The following function codes are valid for SJC\$_FORM_NAME item code:

SJC\$_ALTER_JOB SJC\$_ALTER_QUEUE SJC\$_CREATE_JOB SJC\$_CREATE_QUEUE SJC\$_DEFINE_FORM SJC\$_DELETE_FORM SJC\$_ENTER_FILE SJC\$_START_QUEUE)

(The following function codes are valid for SJC\$_FORM_NUMBER item code:

SJC\$_ALTER_JOB SJC\$_ALTER_QUEUE SJC\$_CREATE_JOB SJC\$_CREATE_QUEUE SJC\$_DEFINE_FORM SJC\$_ENTER_FILE SJC\$_START_QUEUE)

SJC\$_FORM_SETUP_MODULES SJC\$_NO_FORM_SETUP_MODULES

The SJC\$_FORM_SETUP_MODULES item code is an input value item code. The buffer must specify one or more text module names, with a comma separating each name. This item code specifies that these modules should be extracted from the device control library and copied to the printer before each file that is printed on the form.

The SJC\$_NO_FORM_SETUP_MODULES item code is a Boolean item code. It specifies that no device control modules should be copied. It is the default.

(Valid for SJC\$_DEFINE_FORM function code)

SJC\$_FORM_SHEET_FEED SJC\$_NO_FORM_SHEET_FEED

The SJC\$_FORM_SHEET_FEED item code is a Boolean item code. It specifies that the symbiont should pause at the end of each physical page so that a new sheet can be inserted.

The SJC\$_NO_FORM_SHEET_FEED item code is a Boolean item code. It specifies that the output symbiont should not pause at the end of every physical page. It is the default.

(Valid for SJC\$_DEFINE_FORM function code)

SJC\$_FORM_STOCK

Input value item code. It specifies a name for the paper stock. The buffer must contain a string of 1 to 31 characters. By default, the name of the paper stock is the form name.

(Valid for SJC\$_DEFINE_FORM function code)

SJC\$_FORM_TRUNCATE SJC\$_NO_FORM_TRUNCATE

The SJC\$_FORM_TRUNCATE item code is a Boolean item code. It specifies that the symbiont should truncate lines that extend beyond the right margin. Specifying SJC\$_FORM_TRUNCATE cancels SJC\$_FORM_WRAP. The SJC\$_FORM_TRUNCATE item code is the default.

The SJC\$_NO_FORM_TRUNCATE item code is a Boolean item code. It specifies that the output symbiont should not truncate lines that extend beyond the right margin.

(Valid for SJC\$_DEFINE_FORM function code)

SJC\$_FORM_WIDTH

Input value item code. It specifies the physical width of the form in characters. The buffer must contain a nonzero longword integer. By default, the form width is 132 characters.

(Valid for SJC\$_DEFINE_FORM function code)

SJC\$_FORM_WRAP

SJC\$_NO_FORM_WRAP

The SJC\$_FORM_WRAP item code is a Boolean item code. It specifies that the symbiont should wrap lines that extend beyond the right margin. Specifying SJC\$_FORM_WRAP cancels SJC\$_FORM_TRUNCATE.

The SJC\$_NO_FORM_WRAP item code is a Boolean item code. It specifies that the output symbiont should not wrap lines. It is the default.

(Valid for SJC\$_DEFINE_FORM function code)

SJC\$_GENERIC_QUEUE

SJC\$_NO_GENERIC_QUEUE

The SJC\$_GENERIC_QUEUE item code is a Boolean item code. It specifies that a queue is a generic queue.

The SJC\$_NO_GENERIC_QUEUE item code is a Boolean item code. It specifies that a queue is not a generic queue. It is the default. By default, a queue is an execution queue; see the Description section for a full discussion of the types of queue.

(Valid for SJC\$_CREATE_QUEUE, SJC\$_START_QUEUE function codes)

SJC\$_GENERIC_SELECTION SJC\$_NO_GENERIC_SELECTION

The SJC\$_GENERIC_SELECTION item code is a Boolean item code. It specifies that an execution queue can accept jobs from a generic queue. It is the default. It is meaningful only for execution queues.

The SJC\$_NO_GENERIC_SELECTION item code is a Boolean item code. It specifies that an execution queue cannot accept jobs from a generic queue.

(Valid for SJC\$_ALTER_QUEUE, SJC\$_CREATE_QUEUE, SJC\$_START_ QUEUE function codes)

SJC\$_GENERIC_TARGET

Input value item code. The buffer must specify a queue name. This queue name identifies an execution queue that can accept jobs from a generic queue. This item code is meaningful only for generic queues.

This item code can appear up to 124 times in a single call to \$SNDJBC. The set of queues defined in a single call completely replaces the set defined by a prior call.

The string can contain uppercase or lowercase characters (lowercase are converted to uppercase), numeric characters, dollar signs (\$), and underscores (_). If the string is a logical name, SYS\$SNDJBC translates it iteratively until the equivalence string is found or the number of translations allowed by the system has been performed. The maximum length of the final character string is 31 characters; spaces, tabs, and null characters are ignored.

(Valid for SJC\$_CREATE_QUEUE, SJC\$_START_QUEUE function codes)

SJC\$_HOLD SJC\$ NO HOLD

The SJC\$_HOLD item code is a Boolean item code. It specifies that a job cannot execute and must enter a holding status.

The SJC\$_NO_HOLD item code is a Boolean item code. It specifies that a job can execute immediately when used with the SJC\$_ALTER_JOB function code. It makes the following types of job eligible for execution: (1) a job that is holding because it was specified with the SJC\$_HOLD item code, (2) a job that was refused by the symbiont, and (3) a job that was retained after execution. It is the default. SJC\$_NO_HOLD does not release a job that is specified with the SJC\$_AFTER_TIME item code.

(Valid for SJC\$_ABORT_JOB, SJC\$_ALTER_JOB, SJC\$_CREATE_JOB, SJC\$_ ENTER_FILE function codes)

SJC\$_JOB_BURST

SJC\$_NO_JOB_BURST

The SJC\$_JOB_BURST item code is a Boolean item code. It specifies that burst and flag pages are to be printed preceding each job. It is meaningful only for output execution queues.

The SJC\$_NO_JOB_BURST item code is a Boolean item code. It specifies that a burst page is not to be printed preceding each job. It is meaningful only for output execution queues. It is the default.

(Valid for SJC\$_ALTER_QUEUE, SJC\$_CREATE_QUEUE, SJC\$_START_ QUEUE function codes)

SJC\$_JOB_COPIES

Input value item code. It specifies the number of times that the entire print job is to be repeated. The buffer must contain this nonzero longword integer value. By default, the print job is repeated once.

(Valid for SJC\$_ALTER_JOB, SJC\$_CREATE_JOB, SJC\$_ENTER_FILE function codes)

SJC\$_JOB_DEFAULT_RETAIN

Boolean item code. It specifies that you want the job to be held in the queue as specified by the queue's retention policy.

For more information about user-specified job retention, see the /RETAIN qualifier for the PRINT or SUBMIT command in the *OpenVMS DCL Dictionary*.

(Valid for SJC\$_ALTER_JOB, SJC\$_CREATE_JOB, SJC\$_ENTER_FILE function codes)

SJC\$_JOB_ERROR_RETAIN

Boolean item code. It specifies that you want the job to be retained in the queue if the job completes unsuccessfully. However, the job might be held in the queue even if it completes successfully if the queue is set to retain all jobs because the QUI\$V_QUEUE_RETAIN_ALL bit is set in the QUI\$_QUEUE_FLAGS item code.

For more information about user-specified job retention, see the /RETAIN qualifier for the PRINT or SUBMIT command in the *OpenVMS DCL Dictionary*.

(Valid for SJC\$_ALTER_JOB, SJC\$_CREATE_JOB, SCJ\$_ENTER_FILE function codes)

SJC\$_JOB_FLAG SJC\$_NO_JOB_FLAG

The SJC\$_JOB_FLAG item code is a Boolean item code. It specifies that a flag page is to be printed preceding each job. It is meaningful only for output execution queues.

The SJC\$_NO_JOB_FLAG item code is a Boolean item code. It specifies that a flag page is not to be printed preceding each job. It is meaningful only for output execution queues. It is the default.

(Valid for SJC\$_ALTER_QUEUE, SJC\$_CREATE_QUEUE, SJC\$_START_ QUEUE function codes)

SJC\$_JOB_LIMIT

Input value item code. It specifies the maximum number of jobs that can execute simultaneously on a queue. The buffer must contain a longword value in the range 1 to 255. It is meaningful only for batch execution queues. By default, the job limit is 1.

(Valid for SJC\$_ALTER_QUEUE, SJC\$_CREATE_QUEUE, SJC\$_START_ QUEUE function codes)

SJC\$_JOB_NAME

Input value item code. It specifies the name of a job. The buffer must specify a string from 1 to 39 characters.

For function codes SJC\$_ENTER_FILE, SJC\$_CREATE_JOB, and SJC\$_ALTER_ JOB, SJC\$_JOB_NAME specifies the identifying name of the job. By default, the name used is the name of the first file in the job.

For function code SJC\$_SYNCHRONIZE_JOB, SJC\$_JOB_NAME specifies the name of the job on which to operate. The job name is implicitly qualified by the user name.

(Valid for SJC\$_ALTER_JOB, SJC\$_CREATE_JOB, SJC\$_ENTER_FILE, SJC\$_ SYNCHRONIZE function codes)

SJC\$_JOB_RESET_MODULES SJC\$_NO_JOB_RESET_MODULES

The SJC\$_JOB_RESET_MODULES item code is an input value item code. It is meaningful only for output execution queues. The buffer must specify the names of one or more text modules, with a comma separating each name. This item code specifies that these modules are to be extracted from the device control library and copied to the printer before each print job.

The SJC\$_NO_JOB_RESET_MODULES item code is a Boolean item code. It specifies that no text modules should be copied to the printer. It is the default.

(Valid for SJC\$_ALTER_QUEUE, SJC\$_CREATE_QUEUE, SJC\$_START_ QUEUE function codes)

SJC\$_JOB_RETAIN

Boolean item code. It specifies that you want the job to be retained in the queue after it has executed, regardless of the job's completion status.

For more information about user-specified job retention, see the /RETAIN qualifier for the PRINT or SUBMIT command in the *OpenVMS DCL Dictionary*.

(Valid for SJC\$_ALTER_JOB, SJC\$_CREATE_JOB, SJC\$_ENTER_FILE function codes)

SJC\$_JOB_RETAIN_TIME

Input value item code. It specifies a quadword time value representing the length of time you want the job to be retained in the queue.

If a delta time is provided, the delta begins when the job completes; however, depending on the queue's job retention policy, the job might be retained indefinitely.

For more information about user-specified job retention, refer to the /RETAIN qualifier for the PRINT or SUBMIT command in the *OpenVMS DCL Dictionary*.

(Valid for SJC\$_ALTER_JOB, SJC\$_CREATE_JOB, SJC\$_ENTER_FILE function codes)

SJC\$_JOB_SIZE_MAXIMUM SJC\$ NO JOB SIZE MAXIMUM

The SJC\$_JOB_SIZE_MAXIMUM item code is an input value item code. It is meaningful only for output execution queues. It specifies that a print job can execute only if its total size in blocks is less than or equal to the specified value. The buffer specifies this nonzero longword value.

The SJC\$_NO_JOB_SIZE_MAXIMUM item code is a Boolean item code. It specifies that a print job can execute immediately regardless of its size. It is the default.

(Valid for SJC\$_ALTER_QUEUE, SJC\$_CREATE_QUEUE, SJC\$_START_ QUEUE function codes)

SJC\$_JOB_SIZE_MINIMUM SJC\$ NO JOB SIZE MINIMUM

The SJC\$_JOB_SIZE_MINIMUM item code is an input value item code. It is meaningful only for output execution queues. It specifies that a print job can execute only if its total size in blocks is greater than or equal to the specified value. The buffer specifies this nonzero longword value.

The SJC\$_NO_JOB_SIZE_MINIMUM item code is a Boolean item code. It specifies that a print job can execute immediately regardless of its size. It is the default.

(Valid for SJC\$_ALTER_QUEUE, SJC\$_CREATE_QUEUE, SJC\$_START_ QUEUE function codes)

SJC\$_JOB_SIZE_SCHEDULING SJC\$_NO_JOB_SIZE_SCHEDULING

The SJC\$_JOB_SIZE_SCHEDULING item code is a Boolean item code. It specifies that print jobs entered in an output queue should be scheduled according to size, with the smallest job of a given priority processed first. It is the default.

The SJC\$_NO_JOB_SIZE_SCHEDULING item code is a Boolean item code. It specifies that print jobs of a given priority should not be scheduled according to print size.

Changing the value of this item code for a queue while print jobs are pending on any queue produces unpredictable results.

(Valid for SJC\$_ALTER_QUEUE, SJC\$_CREATE_QUEUE, SJC\$_START_ QUEUE function codes)

SJC\$_JOB_STATUS_OUTPUT

Output value item code. When specified, \$SNDJBC returns, as a character string, a textual message describing the status of a submitted job. Because the message can include up to 255 characters, the buffer length field of the item descriptor should specify 255 (bytes).

(Valid for SJC\$_CLOSE_JOB, SJC\$_ENTER_FILE function codes)

SJC\$_JOB_TRAILER

SJC\$_NO_JOB_TRAILER

The SJC\$_JOB_TRAILER item code is a Boolean item code. It is meaningful only for output execution queues. It specifies that a trailer page is to be printed following each job.

The SJC\$_NO_JOB_TRAILER item code is a Boolean item code. It is meaningful only for output execution queues. It specifies that a trailer page is not to be printed following each job. It is the default.

(Valid for SJC\$_ALTER_QUEUE, SJC\$_CREATE_QUEUE, SJC\$_START_ QUEUE function codes)

SJC\$_LAST_PAGE SJC\$ NO LAST PAGE

The SJC\$_LAST_PAGE item code is an input value item code. It is meaningful only for jobs submitted to output execution queues. It specifies the page number at which printing should end. The buffer specifies this nonzero longword value.

The SJC\$_NO_LAST_PAGE item code is a Boolean item code. It specifies that printing should end after the last page. It is the default.

(Valid for SJC\$_ADD_FILE, SJC\$_ALTER_JOB, SJC\$_ENTER_FILE function codes)

SJC\$_LIBRARY_SPECIFICATION SJC\$_NO_LIBRARY_SPECIFICATION

The SJC\$_LIBRARY_SPECIFICATION item code is an input value item code. It is meaningful only for output execution queues. It specifies that the device control library for the queue is SYS\$LIBRARY:name.TLB, where *name* is a valid RMS file name. The buffer must specify the OpenVMS RMS file name.

The SJC\$_NO_LIBRARY_SPECIFICATION item code is a Boolean item code. It specifies that the device control library is SYS\$LIBRARY:SYSDEVCTL.TLB. It is the default.

(Valid for SJC\$_CREATE_QUEUE, SJC\$_START_QUEUE function codes)

SJC\$_LOG_DELETE SJC\$_NO_LOG_DELETE

The SJC\$_LOG_DELETE item code is a Boolean item code. It specifies that the log file produced for a batch job is to be deleted. It is meaningful only for batch jobs. It is the default.

The SJC\$_NO_LOG_DELETE item code is a Boolean item code. It specifies that the log file produced for a batch job is not to be deleted.

(Valid for SJC\$_ALTER_JOB, SJC\$_CREATE_JOB, SJC\$_ENTER_FILE function codes)

SJC\$_LOG_QUEUE

Input value item code. It is meaningful only for batch jobs. It specifies the queue into which the log file produced for the batch job is entered for printing. The buffer must specify the name of the queue. By default, the log file is entered in queue SYS\$PRINT.

The string can contain uppercase or lowercase characters (lowercase are converted to uppercase), numeric characters, dollar signs (\$), and underscores (_). If the string is a logical name, SYS\$SNDJBC translates it iteratively until the equivalence string is found or the number of translations allowed by the system has been performed. The maximum length of the final character string is 31 characters; spaces, tabs, and null characters are ignored.

If your system uses multiple queue managers to run batch queues on a separate queue manager from output queues, certain checks that would otherwise be performed for the SJC\$_LOG_QUEUE item code of the \$SNDJBC system service are not performed.

When batch and print queues are managed by the same queue manager, the queue manager checks to ensure that the queue specified with the SJC\$_LOG_QUEUE is an output queue and that the user has access to the output queue. These checks are not made if the batch queue specified by the \$SNDJBC service and the output queue specified by the SJC\$_LOG_QUEUE item code are managed by different queue managers. If you explicitly specify an output queue for the log file when submitting a batch job, be sure the queue you specify with the SJC\$_LOG_QUEUE is an output queue and not a batch queue. Also, be sure that you have access to the printer queue.

(Valid for SJC\$_ALTER_JOB, SJC\$_CREATE_JOB, SJC\$_ENTER_FILE function codes)

SJC\$_LOG_SPECIFICATION SJC\$_NO_LOG_SPECIFICATION

The SJC\$_LOG_SPECIFICATION item code is an input value item code. It is meaningful only for batch jobs. It specifies the file specification of the log file produced for a batch job. The buffer must contain this OpenVMS RMS file specification. Omitted fields in the file specification are supplied from the default file specification SYS\$LOGIN:name.LOG, where *name* is the job name. By default a log file is produced using this default file specification to generate the log file name.

The SJC\$_NO_LOG_SPECIFICATION item code is a Boolean item code. It specifies that no log file should be produced for the batch job.

(Valid for SJC\$_ALTER_JOB, SJC\$_CREATE_JOB, SJC\$_ENTER_FILE function codes)

SJC\$_LOG_SPOOL

SJC\$_NO_LOG_SPOOL

The SJC\$_LOG_SPOOL item code is a Boolean item code. It specifies that the log file produced for a batch job is to be printed. It is meaningful only for batch jobs. It is the default.

The SJC\$_NO_LOG_SPOOL item code is a Boolean item code. It specifies that the log file for a batch job is not to be printed.

(Valid for SJC\$_ALTER_JOB, SJC\$_CREATE_JOB, SJC\$_ENTER_FILE function codes)

SJC\$_LOWERCASE SJC\$_NO_LOWERCASE

The SJC\$_LOWERCASE item code is a Boolean item code. It specifies that a job can execute only on a device that has the LOWERCASE device-dependent characteristic. It is meaningful only for jobs submitted to output execution queues.

The SJC\$_NO_LOWERCASE item code is a Boolean item code. It specifies that a job can execute whether or not the output device has the LOWERCASE device-dependent characteristic. It is the default.

(Valid for SJC\$_ALTER_JOB, SJC\$_CREATE_JOB, SJC\$_ENTER_FILE function codes)

SJC\$_NEW_VERSION

Boolean item code. When used with the SJC\$_START_QUEUE_MANAGER function code, it specifies that a new (empty) version of the queue database is to be created, whether or not the database files already exist.

This item code is required when initially creating and starting the queuing system, but it should be used with caution thereafter.

Caution

If you specify this item code and a queue database already exists, the new master and queue files of the queue database supersede existing version of those files; however, the journal files of the queue database are deleted. Thus, jobs and other information are lost.

When used with the SJC\$_START_ACCOUNTING function code, the SJC\$_NEW_VERSION item code specifies that a new version of the system accounting file is to be created, whether or not the file already exists.

(Valid for SJC\$_START_ACCOUNTING, SJC\$_START_QUEUE_MANAGER function codes)

SJC\$_NEXT_JOB

Boolean item code. It is meaningful only for paused output execution queues. It specifies that the current job should be aborted and that printing should be resumed with the next job.

(Valid for SJC\$_START_QUEUE function code)

SJC\$_NOTE SJC\$_NO_NOTE

The SJC\$_NOTE item code is an input value item code. It is meaningful for batch and output execution queues. It specifies a string to be printed on the job flag and file flag pages. The buffer must specify this string.

The SJC\$_NO_NOTE item code is a Boolean item code. It specifies that no string is to be printed on the job flag and file flag pages. It is the default.

(Valid for SJC\$_ALTER_JOB, SJC\$_CREATE_JOB, SJC\$_ENTER_FILE function codes)

SJC\$_NOTIFY SJC\$_NO_NOTIFY

The SJC\$_NOTIFY item code is a Boolean item code. It specifies that a message is to be broadcast, at the time of job completion, to each logged-in terminal, of the user who submitted the job.

The SJC\$_NO_NOTIFY item code is a Boolean item code. It specifies that no message is to be broadcast at the time of job completion. It is the default.

(Valid for SJC\$_ALTER_JOB, SJC\$_CREATE_JOB, SJC\$_ENTER_FILE function codes)

SJC\$_OPEN_QUEUE

Boolean item code. It specifies that jobs can be entered in the queue. To specify that jobs cannot be entered in the queue, use the SJC\$_CLOSE_QUEUE item code. By default, the queue is open.

Whether a queue is open or closed is independent of any other queue states (such as paused, stalled, stopped).

(Valid for SJC\$_ALTER_QUEUE, SJC\$_CREATE_QUEUE, SJC\$_START_ QUEUE function codes)

SJC\$_OPERATOR_REQUEST SJC\$_NO_OPERATOR_REQUEST

The SJC\$_OPERATOR_REQUEST item code is an input value item code. It is meaningful only for output execution queues. The buffer must contain a text string. This item code specifies that, when a job begins execution, the execution queue is to be placed in the paused state and the specified text string is to be included in a message to the queue operator requesting service.

The SJC\$_NO_OPERATOR_REQUEST item code is a Boolean item code. It specifies that no message is to be sent to the queue operator. It is the default.

(Valid for SJC\$_ALTER_JOB, SJC\$_CREATE_JOB, SJC\$_ENTER_FILE function codes)

SJC\$_OWNER_UIC

Input value item code. It specifies the owner UIC of a queue. The buffer must specify the longword UIC. By default, the owner UIC is [1,4].

(Valid for SJC\$_ALTER_QUEUE, SJC\$_CREATE_QUEUE, SJC\$_START_ QUEUE function codes)

SJC\$_PAGE_HEADER SJC\$_NO_PAGE_HEADER

The SJC\$_PAGE_HEADER item code is a Boolean item code. It is meaningful only for output execution queues. It specifies that a page heading is to be printed on each page of output.

The SJC\$_NO_PAGE_HEADER item code is a Boolean item code. It specifies that no page heading is to be printed. It is the default.

(Valid for SJC\$_ADD_FILE, SJC\$_ALTER_JOB, SJC\$_ENTER_FILE function codes)

SJC\$_PAGE_SETUP_MODULES SJC\$_NO_PAGE_SETUP_MODULES

The SJC\$_PAGE_SETUP_MODULES item code is an input value item code. The buffer must specify one or more text module names, with a comma separating each name. This item code specifies that these modules are to be extracted from the device control library and copied to the printer before each page is printed.

The SJC\$_NO_PAGE_SETUP_MODULES item code is a Boolean item code. It specifies that no device control modules are to be copied. It is the default.

(Valid for SJC\$_DEFINE_FORM function code)

SJC\$_PAGINATE

SJC\$_NO_PAGINATE

The SJC\$_PAGINATE item code is a Boolean item code. It is meaningful only for output execution queues and jobs submitted to output execution queues. It specifies that the symbiont should paginate the output by inserting a form feed whenever output reaches the bottom margin of the form. It is the default.

The SJC\$_NO_PAGINATE item code is a Boolean item code. It specifies that the symbiont should not paginate the output.

(Valid for SJC\$_ADD_FILE, SJC\$_ALTER_JOB, SJC\$_ALTER_QUEUE, SJC\$_ CREATE_QUEUE, SJC\$_ENTER_FILE, SJC\$_START_QUEUE function codes)

SJC\$_PARAMETER_1 through SJC\$_PARAMETER_8 SJC\$_NO_PARAMETERS

The SJC\$_PARAMETER_1 through SJC\$_PARAMETER_8 item codes are input value item codes; the last digit of the item code name is a number from 1 through 8. For each item code specified, the buffer must specify a string of no more than 255 characters. For batch jobs, the string becomes the value of the DCL symbol P1 through P8, respectively, within the outermost command procedure.

For print jobs, the system makes the string available to the symbiont, though the standard OpenVMS print symbiont does not use this information. By default, each of the eight parameters specifies a null string.

For function code SJC\$_ALTER_JOB, if any SJC\$_PARAMETER item is specified, the value of each unspecified item is the null string.

The SJC\$_NO_PARAMETERS item code is a Boolean item code. It specifies that none of the SJC\$_PARAMETER items are to be passed in the batch or print job. It is the default.

(Valid for SJC\$_ALTER_JOB, SJC\$_CREATE_JOB, SJC\$_ENTER_FILE function codes)

SJC\$_PASSALL SJC\$ NO PASSALL

The SJC\$_PASSALL item code is a Boolean item code. It is meaningful only for jobs submitted to output execution queues. It specifies that the symbiont is to print the file in PASSALL mode.

The SJC\$_NO_PASSALL item code is a Boolean item code. It specifies that the symbiont is not to print the file in PASSALL mode. It is the default.

(Valid for SJC\$_ADD_FILE, SJC\$_ALTER_JOB, SJC\$_ENTER_FILE function codes)

SJC\$_PRINTER

Boolean item code. It is meaningful only for output queues. It specifies that the queue being created is a printer queue. The SJC\$_BATCH, SJC\$_PRINTER, SJC\$_SERVER, and SJC\$_TERMINAL item codes are mutually exclusive. If none of these item codes are specified, the default is SJC\$_PRINTER.

(Valid for SJC\$_CREATE_QUEUE function code)

SJC\$_PRIORITY

Input value item code. The buffer must specify a longword value in the range 0 through 255. This value specifies the scheduling priority of the job in a queue relative to the scheduling priority of other jobs in the same queue.

By default, the scheduling priority of the job is the value of the system parameter DEFQUEPRI.

If you specify a value for SJC\$_PRIORITY that is greater than the system parameter MAXQUEPRI and you do not have either ALTPRI or OPER privilege, the system uses the greater of the following two values: DEFQUEPRI or MAXQUEPRI. If you have either ALTPRI or OPER privilege, the system uses any value you specify for SJC\$_PRIORITY, even if it is included in the range between MAXQUEPRI + 1 and 255.

(Valid for SJC\$_ABORT_JOB, SJC\$_ALTER_JOB, SJC\$_CREATE_JOB, SJC\$_ ENTER_FILE function codes)

SJC\$_PROCESSOR

SJC\$_NO_PROCESSOR

The SJC\$_PROCESSOR item code is an input value item code. The buffer must specify a valid OpenVMS RMS file name.

When specified for an output execution queue, SJC\$_PROCESSOR specifies that the symbiont image to be executed is SYS\$SYSTEM:name.EXE, where *name* is the RMS file name contained in the buffer.

When specified for a generic output queue, SJC\$_PROCESSOR specifies that the generic queue can place jobs only in server queues that are executing the symbiont image SYS\$SYSTEM:name.EXE, where *name* is the RMS file name contained in the buffer.

The SJC\$_NO_PROCESSOR item code is a Boolean item code. It specifies that the symbiont image to be executed is SYS\$SYSTEM:PRTSMB.EXE. It is the default.

(Valid for SJC\$_CREATE_QUEUE, SJC\$_START_QUEUE function codes)

SJC\$_PROTECTION

Input value item code. It specifies the protection of a queue.

The buffer must specify a longword in the format shown in the following diagram:

| | Value change enable | | | | | | | | | | Protection value | | | | | | | | | | | | | | | | | | | | |
|--------------------------|---------------------|----|----|----|--------------------------|----|----|----|----|----|------------------|----|----|----|----|----|----|----|----|----|----|---|---|---|---|---|---|---|---|---|---|
| World Group Owner System | | | | | World Group Owner System | | | | | | n | | | | | | | | | | | | | | | | | | | | |
| D | М | s | R | D | М | s | R | D | М | s | R | D | М | s | R | D | М | s | R | D | М | s | R | D | М | s | R | D | М | s | R |
| 31 | 30 | 29 | 28 | 27 | 26 | 25 | 24 | 23 | 22 | 21 | 20 | 19 | 18 | 17 | 16 | 15 | 14 | 13 | 12 | 11 | 10 | 9 | 8 | 7 | 6 | 5 | 4 | 3 | 2 | 1 | 0 |

7K_1724_GE

Bits 0 through 15 specify the protection value: the four types of access (read, submit, manage, delete) to be granted to the four categories of user (System, Owner, Group, World). Set bits deny access and clear bits allow access.

Bits 16 through 31 specify the protection enable mask: they identify which part of the protection value (bits 0 through 15) is to be applied to queue protection. If all bits are set in the enable mask, it means that all of the protection values are to be applied. A value other than -1 in the protection enable mask means that only those bits set will affect the corresponding bits in the protection value. When a bit in the protection enable mask is clear, the corresponding bit in the existing queue protection value is unchanged.

By default, the queue protection is (S:M,O:D,G:R,W:S).

Note that on VAX systems you can assign ACLs to queues using the \$SET_SECURITY system service.

(Valid for SJC\$_ALTER_QUEUE, SJC\$_CREATE_QUEUE, SJC\$_START_ QUEUE function codes)

SJC\$_QUEUE

Input value item code. It specifies the queue to which the operation is directed. The buffer must specify the name of the queue.

The string can contain uppercase or lowercase characters (lowercase are converted to uppercase), numeric characters, dollar signs (\$), and underscores (_). If the string is a logical name, SYS\$SNDJBC translates it iteratively until the equivalence string is found or the maximum number of translations allowed by the system has been performed. The maximum length of the final character string is 31 characters; spaces, tabs, and null characters are ignored.

(The following function codes are valid for SJC\$_QUEUE item code:

SJC\$_ABORT_JOB SJC\$_ALTER_JOB SJC\$_ALTER_QUEUE SJC\$_CREATE_JOB SJC\$_CREATE_QUEUE SJC\$_DELETE_JOB SJC\$_DELETE_QUEUE SJC\$_ENTER_FILE SJC\$_START_QUEUE SJC\$_SYNCHRONIZE)

SJC\$_QUEUE_DESCRIPTION SJC\$ NO QUEUE DESCRIPTION

The SJC\$_QUEUE_DESCRIPTION item code is an input value item code. It provides operator-supplied information about the queue. The buffer must specify a string of no more than 255 characters.

The SJC\$_NO_QUEUE_DESCRIPTION item code is a Boolean item code. It specifies that no description is associated with the queue.

(Valid for SJC\$_ALTER_QUEUE, SJC\$_CREATE_QUEUE, SJC\$_START_ QUEUE function codes)

SJC\$_QUEUE_DIRECTORY

Input value item code. SJC\$_QUEUE_DIRECTORY specifies the directory location that contains the system queue and journal files for the queue manager. The queue file has a file type of QMAN\$QUEUES and contains queue definitions. The journal file has a file type of .QMAN\$JOURNAL and contains job and other information allowing the queue manager to return to its last known state should a system be stopped unexpectedly. These files must reside together in the same directory.

The default location of the queue and journal files is SYS\$COMMON:[SYSEXE]. The optional use of SJC\$_QUEUE_DIRECTORY is for specifying an alternate location for the queue and journal files. The specification must include at least the device and directory name; wildcard characters are not allowed in the directory specification. The directory specified must be available to all nodes that can run the queue manager. If the directory specification is a concealed logical name, it must be defined identically on all nodes in the cluster.

The location of the queue and journal files is stored in the master file of the queue database. You do not have to respecify the directory location with subsequent use of SJC\$_START_QUEUE_MANAGER.

For more information, refer to the OpenVMS System Manager's Manual.

(Valid for SJC\$_START_QUEUE_MANAGER function code)

SJC\$_QUEUE_MANAGER_NAME

Input value item code. It uniquely identifies the queue manager process that manages some segment of the queues and jobs in the system. If it is not present, a default name of SYS\$QUEUE_MANAGER is used.

The maximum length of the final character string is 31 characters. As with queue names, this can be a logical and will be resolved by the system. Once resolved, the name provided will serve as the file name for the queue and journal files, the process name, and the user name for the active process. Only the first 15 and 12 characters of the name are used for the process and user names, respectively.

(Valid for SJC\$_CREATE_QUEUE, SJC\$_DELETE_QUEUE_MANAGER, SJC\$_ DISABLE_AUTOSTART, SJC\$_ENABLE_AUTOSTART, SJC\$_START_QUEUE_ MANAGER, SJC\$_STOP_ALL_QUEUES_ON_NODE, SJC\$_STOP_QUEUE_ MANAGER function codes)

SJC\$_QUEUE_MANAGER_NODES

Input value item code. In an OpenVMS Cluster, SJC\$_QUEUE_MANAGER_ NODES specifies a list of nodes that can run the queue manager. It also gives the explicit order of failover if the node running the queue manager exits the cluster. The specified node list is stored in the queue database.

The default value for the node list is an asterisk (*); it specifies that all nodes in the cluster are eligible to run the queue manager. The asterisk can also be specified as an element of the list. For example, a list can be specified as nodes A, B, C, *. If the node on which the queue manager is running leaves the cluster, the queue manager automatically fails over to any available node in the cluster; that is, if nodes A, B, and C are unavailable, then the queue manager can run on any other node. When establishing the node list, there is no validation of the individual nodes. If, for example, a node name is misspelled, there is no error status returned.

Anytime the SJC\$_START_QUEUE_MANAGER function code is used, the job controller checks the queue database to see if the node list is other than the default (*). If the node list is other than the default and the queue manager is running on a node other than the first available node of those specified, then the queue manager process is moved from its current node and restarted on the first available preferred node. When a current call includes the SJC\$_QUEUE_MANAGER_NODES item code, the job controller also updates the node list stored in the database. Despite this transition, queues on the running nodes are not stopped, and all requests to the queuing system complete as expected.

Note that because the specified node list is saved in the database, it is used every time the SJC\$_START_QUEUE_MANAGER function code is used, unless the node list has been changed by a more recent call to \$SNDJBC with the SJC_ \$QUEUE_MANAGER_NODES item code.

For more information, refer to the OpenVMS System Manager's Manual.

(Valid for SJC\$_START_QUEUE_MANAGER function code)

SJC\$_RECORD_BLOCKING SJC\$_NO_RECORD_BLOCKING

The SJC\$_RECORD_BLOCKING item code is a Boolean item code. It is meaningful only for output execution queues. It specifies that the symbiont can merge the output records it sends to the output device into a single I/O request. For the standard OpenVMS print symbiont, record blocking can have a significant performance advantage over single-record mode. It is the default.

The SJC\$_NO_RECORD_BLOCKING item code is a Boolean item code. It specifies that the symbiont must send each record in a separate I/O request to the output device.

(Valid for SJC\$_ALTER_QUEUE, SJC\$_CREATE_QUEUE, SJC\$_START_ QUEUE function codes)

SJC\$_RELATIVE_PAGE

Input value item code. It is meaningful only for output execution queues. The buffer must specify a signed longword integer. This item code specifies that printing should be resumed after spacing forward (if the buffer value is positive) or backward (if the buffer value is negative) the specified number of pages.

(Valid for SJC\$_START_QUEUE function code)

SJC\$_REQUEUE

Boolean item code. It specifies that a job is to be requeued. By default, the job is deleted.

(Valid for SJC\$_ABORT_JOB function code)

SJC\$_RESTART SJC\$ NO RESTART

The SJC\$_RESTART item code is a Boolean item code. It specifies that a job can restart after a system failure or can be requeued during execution. It is the default for print jobs.

The SJC\$_NO_RESTART item code is a Boolean item code. It specifies that a job cannot restart after a system failure or after a requeue operation. It is the default for batch jobs.

(Valid for SJC\$_ALTER_JOB, SJC\$_CREATE_JOB, SJC\$_ENTER_FILE function codes)

SJC\$_RETAIN_ALL_JOBS SJC\$_RETAIN_ERROR_JOBS SJC\$_NO_RETAIN_JOBS

The SJC\$_RETAIN_ALL_JOBS item code is a Boolean item code. It specifies that jobs are to be retained in the queue with a completion status after they have been executed.

The SJC\$_RETAIN_ERROR_JOBS item code is a Boolean item code. It specifies that jobs are to be retained only if the job completed unsuccessfully (the job's completion status has the low bit clear).

The SJC\$_NO_RETAIN_JOBS item code is a Boolean item code. It specifies that jobs are not to be retained in the queue after they have completed. It is the default.

(Valid for SJC\$_ALTER_QUEUE, SJC\$_CREATE_QUEUE, SJC\$_START_ QUEUE function codes)

SJC\$_SCSNODE_NAME

Input value item code. It specifies the name of the node for which the command is to execute. The buffer must specify a 1- to 6-character string that matches the value of the system parameter SCSNODE in effect on the target node.

When used with the function codes of SJC\$_STOP_ALL_QUEUES_ON_NODE, SJC\$_DISABLE_AUTOSTART, and SJC\$_ENABLE_AUTOSTART, this item code requests a function on a node other than the node from which the \$SNDJBC request is sent.

SJC\$_SCSNODE_NAME is meaningful only for execution queues in a cluster environment. By default, the queue executes on the node from which the queue is first started. For an output execution queue, you use the SJC\$_DEVICE_NAME item code to specify the name of the device managed by the queue.

(Valid for SJC\$_CREATE_QUEUE, SJC\$_DISABLE_AUTOSTART, SJC\$_ ENABLE_AUTOSTART, SJC\$_START_QUEUE, SJC\$_STOP_ALL_QUEUES_ ON_NODE function codes)

SJC\$_SEARCH_STRING

Input value item code. It is meaningful only for output execution queues. The buffer must specify a string of no more than 63 characters. This item code specifies that printing is to resume at the page containing the first occurrence of the specified string. The search for the string proceeds in the forward direction.

(Valid for SJC\$_START_QUEUE function code)

SJC\$_SERVER

Boolean item code. It is meaningful only for output queues. It specifies that the queue being created is a server queue. The term server indicates that a user-modified or user-written symbiont process is controlling an output execution queue, or a generic queue has server execution queues as its targets.

The SJC\$_BATCH, SJC\$_PRINTER, SJC\$_SERVER, and SJC\$_TERMINAL item codes are mutually exclusive. If none of these item codes are specified, the default is SJC\$_PRINTER.

(Valid for SJC\$_CREATE_QUEUE function code)

SJC\$_SWAP SJC\$ NO SWAP

The SJC\$_SWAP item code is a Boolean item code. It is meaningful only for batch execution queues. It specifies that jobs initiated from a queue can be swapped. It is the default.

The SJC\$_NO_SWAP item code is a Boolean item code. It specifies that jobs in this queue cannot be swapped.

(Valid for SJC\$_ALTER_QUEUE, SJC\$_CREATE_QUEUE, SJC\$_START_ QUEUE function codes)

SJC\$_TERMINAL

SJC\$_NO_TERMINAL

The SJC\$_TERMINAL item code is a Boolean item code. It is meaningful only for output queues. It specifies that the queue being created is a terminal queue.

The SJC\$_BATCH, SJC\$_PRINTER, SJC\$_SERVER, and SJC\$_TERMINAL item codes are mutually exclusive. If none of these item codes are specified, the default is SJC\$_PRINTER.

The SJC\$_NO_TERMINAL item code is a Boolean item code. It designates the queue type as printer rather than terminal. It is the default.

For the SJC\$_START_QUEUE function code, SJC\$_TERMINAL and SJC\$_NO_ TERMINAL are supported for compatibility with VAX VMS Version 4.n, but might not be supported in the future. For SJC\$_CREATE_QUEUE, SJC\$_NO_ TERMINAL is supported for compatibility with VAX VMS Version 4.n, and might not be supported in the future.

(Valid for SJC\$_CREATE_QUEUE, SJC\$_START_QUEUE function codes)

SJC\$_TOP_OF_FILE

Boolean item code. It is meaningful only for output queues. It specifies that printing is to be resumed at the beginning of the file.

(Valid for SJC\$_START_QUEUE function code)

System Service Descriptions \$SNDJBC

SJC\$_UIC

Input value item code. This value specifies the 4-byte UIC of the user on behalf of whom the request is made. By default, the UIC is taken from the requesting process.

(Valid for SJC\$_CREATE_JOB, SJC\$_ENTER_FILE function codes)

SJC\$_USERNAME

Input value item code. It specifies the user name of the user on behalf of whom the request is made. The buffer must specify a string from 1 to 12 characters. By default, the user name is taken from the requesting process.

You need CMKRNL privilege to use this item code.

(Valid for SJC\$_CREATE_JOB, SJC\$_ENTER_FILE function codes)

SJC\$_WSDEFAULT SJC\$ NO WSDEFAULT

The SJC\$_WSDEFAULT item code is an input value item code. It is meaningful only for batch jobs and execution queues. It specifies, in pages (on VAX systems) or pagelets (on Alpha systems), the default working set size for batch jobs or jobs initiated from a batch queue, or the default working set size of a symbiont process connected to an output queue. A symbiont process can control several output queues; however, the default working set size of the symbiont process is established by the first queue to which it is connected. The buffer must contain a longword integer value in the range 1 through 65,535.

The SJC\$_NO_WSDEFAULT item code is a Boolean item code. It specifies that the system is to determine the working set default. It is the default.

For batch jobs, the default working set size, working set quota, and working set extent (maximum size) are included in each user record in the system user authorization file (UAF). You can specify values for these items for individual jobs or for all jobs in a given queue, or for both. Table SYS2–7 shows the action taken when you specify a value for SJC\$_WSDEFAULT.

| Value Specified | Value Specified | |
|-----------------|-----------------|---|
| for Job? | for Queue? | Action Taken |
| No | No | Use UAF value |
| No | Yes | Use value for queue |
| Yes | Yes | Use lower of the two |
| Yes | No | Compare specified value with UAF value; use lower |

Table SYS2–7 Working Set Decision Table

(Valid for SJC\$_ALTER_JOB, SJC\$_ALTER_QUEUE, SJC\$_CREATE_JOB, SJC\$_CREATE_QUEUE, SJC\$_ENTER_FILE, SJC\$_START_QUEUE function codes)

SJC\$_WSEXTENT SJC\$_NO_WSEXTENT

The SJC\$_WSEXTENT item code is an input value item code. It is meaningful only for batch jobs and execution queues. It specifies, in pages (on VAX systems) or pagelets (on Alpha systems), the working set extent for batch jobs or jobs initiated from a batch queue, or the working set extent of a symbiont process connected to an output queue. A symbiont process can control several output queues; however, the working set extent of the symbiont process is established by the first queue to which it is connected. The buffer must contain a longword integer value in the range 1 through 65,535.

The SJC\$_NO_WSEXTENT item code is a Boolean item code. It specifies that the system determine the working set extent. It is the default.

For information about the action taken when you specify a value for SJC\$_ WSEXTENT for a batch job or batch queue, refer to the description of the SJC\$_ WSDEFAULT item code and to Table SYS2-7.

(Valid for SJC\$_ALTER_JOB, SJC\$_ALTER_QUEUE, SJC\$_CREATE_JOB, SJC\$_CREATE_QUEUE, SJC\$_ENTER_FILE, SJC\$_START_QUEUE function codes)

SJC\$_WSQUOTA SJC\$_NO_WSQUOTA

The SJC\$_WSQUOTA item code is an input value item code. It is meaningful only for batch jobs and execution queues. It specifies, in pages (on VAX systems) or pagelets (on Alpha systems), the working set quota for batch jobs or default WSQUOTA for jobs initiated from a batch queue, or the working set quota of a symbiont process connected to an output queue. A symbiont process can control several output queues; however, the working set quota of the symbiont process is established by the first queue to which it is connected. The buffer must contain a longword integer value in the range 1 through 65,535.

The SJC\$_NO_WSQUOTA item code is a Boolean item code. It specifies that the system is to determine the working set quota. It is the default.

For information about the action taken when you specify a value for SJC\$_ WSQUOTA for a batch job or batch queue, refer to the description of the SJC\$_ WSDEFAULT item code and to Table SYS2-7.

(Valid for SJC\$_ALTER_JOB, SJC\$_ALTER_QUEUE, SJC\$_CREATE_JOB, SJC\$_CREATE_QUEUE, SJC\$_ENTER_FILE, SJC\$_START_QUEUE function codes)

Description

The Send to Job Controller service creates, stops, and manages queues and the batch and print jobs in those queues. The \$SNDJBC and \$GETQUI (Get Queue Information) services together provide the user interface to the queue manager and job controller processes. See the description of the \$GETQUI service for a discussion of queues and jobs initiated from those queues.

\$SNDJBC completes asynchronously; that is, it returns to the caller after queuing the request, without waiting for the operation to complete.

To synchronize the completion of most operations, you use the Send to Job Controller and Wait (\$SNDJBCW) service. The \$SNDJBCW service is identical to \$SNDJBC in every way except that \$SNDJBCW returns to the caller after the operation completes. **Types of Queues** The VMS batch and print queuing system supports several types of queues, which aid in the processing of batch and print jobs. The different types of queues can be divided into three major categories according to the way the system processes the jobs assigned to the queue. The three types of queues are execution, generic, and logical. Execution queues schedule jobs for execution; generic and logical queues transfer jobs to execution queues. Within these major classifications, queue type is further defined by the kinds of job the queues can accept for processing. Some types of execution and generic queues accept batch jobs; other types accept print jobs. Logical queues are restricted to print jobs.

You create a queue by making a call to \$SNDJBC specifying the SJC\$_CREATE_ QUEUE function code. Item codes that you optionally specify in the call determine the type of queue you create. The following list describes the various types of execution, generic, and logical queues and indicates which item codes you need to specify to create them:

- **Execution queue.** An execution queue schedules jobs for processing. In an OpenVMS Cluster environment, jobs are processed on the node that manages the execution queue. There are two types of execution queues:
 - **Batch execution queue.** A batch execution queue can schedule only batch jobs for execution. A batch job executes as a detached process that sequentially runs one or more command procedures; you define the list of command procedures as part of the initial job description. You create a batch execution queue by specifying the SJC\$_BATCH item code in the call to the \$SNDJBC service.
 - **Output execution queue.** An output execution queue schedules print jobs for processing by an independent symbiont process associated with the queue. The job controller sends the symbiont a list of files to process; you define this list of files as part of the initial job description. As the symbiont processes each file, it produces output for the device, such as a printer or terminal, that it controls.

The standard print symbiont image provided by the operating system is designed to print files on hardcopy devices. User-modified or user-written symbionts also can be designed for this or any other file processing activity managed by the batch and print queuing system. The symbiont image that executes jobs from an output queue is specified by the SJC\$_ PROCESSOR item code. If you omit this item code, the standard print symbiont image, PRTSMB, is associated with the queue.

There are three types of output execution queue:

- a. **Printer execution queue.** This type of queue typically uses the standard print symbiont to direct output to a line printer. You can specify a user-provided symbiont in the SJC\$_PROCESSOR item code. You create a printer execution queue by specifying the SJC\$_ PRINTER item code when you create the output execution queue. A printer execution queue is the default type of output execution queue.
- b. **Terminal execution queue.** This type of queue typically uses the standard print symbiont to direct output to a terminal printer. You can specify a user-provided symbiont in the SJC\$_PROCESSOR item code. You create a terminal execution queue by specifying the SJC\$_TERMINAL item code when you create the output execution queue.

c. **Server execution queue.** This type of queue uses the user-modified or user-written symbiont you specify in the SJC\$_PROCESSOR item code to process the files that belong to jobs in the queue. You create a server execution queue by specifying the SJC\$_SERVER item code when you create the output execution queue.

When you create an output execution queue, you can initially mark it as either a printer, terminal, or server execution queue. However, when the queue is started, the symbiont process associated with the queue can change the queue type from the type designated at its creation to a printer, terminal, or server execution queue, as follows:

- a. When an output execution queue associated with the standard print symbiont is started, the symbiont determines whether it is controlling a printer or terminal. It communicates this information to the job controller. If necessary, the job controller then changes the type designation of the output execution queue.
- b. When an output execution queue associated with a user-modified or user-written symbiont is started, the symbiont has the option of identifying the queue to the job controller as a server queue. If the user-written or user-modified symbiont does not notify the job controller that it wants to change the queue type designation, the output execution queue retains the queue type designation it received when it was created.
- **Generic queue.** A generic queue holds a job until an appropriate execution queue becomes available to initiate the job; the job controller then requeues the job to the available execution queue. In a cluster environment, a generic queue can direct jobs to execution queues that are located on other nodes in the cluster.

You create a generic queue by specifying the SJC\$_GENERIC_QUEUE item code in the call to the \$SNDJBC service. You designate each execution queue to which the generic queue can direct jobs by specifying the SJC\$_GENERIC_TARGET item code. Because a generic queue can direct jobs to more than one execution queue, you can specify the SJC\$_GENERIC_TARGET item code up to 124 times in a single call to \$SNDJBC to define a complete set of execution queues for any generic queue. If you do not specify the SJC\$_GENERIC_TARGET item code, the generic queue directs jobs to any execution queue that is the same type of queue as the generic queue; that is, a generic batch queue will direct a job to any available batch execution queue, and so on. There is one exception: a generic queue will not direct work to any execution queue that was created in a call to \$SNDJBC that specified the SJC\$_NO_GENERIC_SELECTION item code.

There are two types of generic queue:

- Generic batch queue. A generic batch queue can direct jobs only to batch execution queues. You create a generic batch queue by specifying both the SJC\$_GENERIC_QUEUE and SJC\$_BATCH item codes in the call to the \$SNDJBC service.
- **Generic output queue.** A generic output queue can direct jobs to any of the three types of output execution queue: printer, terminal, or server. Creating a generic output queue that directs jobs to any combination of the three types of output execution queue is possible. Typically, however, when you create a generic output queue, you specify a list of type-specific target queues. This way, the generic output queue directs jobs to a

single type of output execution queue. Thus, you can control whether the jobs submitted to the generic output execution queue are output on a line printer or a terminal printer or are sent to a server symbiont for processing. You create a generic output queue by specifying the SJC\$_ GENERIC_QUEUE item code in the call to the \$SNDJBC service.

• **Logical queue.** A logical queue performs the same function as a generic output queue, except that a logical queue can direct jobs to only a single printer, terminal, or server execution queue. A logical queue is only an output queue that has been assigned to transfer its jobs to one execution queue.

To change an output queue into a logical queue, you make a call to the \$SNDJBC service while the output queue is in a stopped state. The call must specify the SJC\$_ASSIGN_QUEUE function code and the SJC\$_ DESTINATION_QUEUE item code. You use the SJC\$_DESTINATION_ QUEUE item code to specify the execution queue to which the logical queue should direct jobs. When the logical queue is started, it automatically requeues its jobs to the specified execution queue as that execution queue becomes available. You can change a logical queue back to its original output queue definition by specifying the SJC\$_DEASSIGN_QUEUE function code in a subsequent call to the \$SNDJBC service.

Queue Protection This section describes UIC-based protection checking that is performed by the \$SNDJBC service to control access to queues.

As an alternative to this form of protection checking, you can associate ACLs with queues using the appropriate security services. See the \$GET_SECURITY and \$SET_SECURITY system services for more information.

There are two aspects to UIC-based queue protection:

- When you create a queue, you assign it a UIC by using the SJC\$_OWNER_ UIC item code. If you do not specify this item code, the queue is given the default UIC [1,4].
- You can assign a queue a protection mask by specifying the SJC\$_ PROTECTION item code. This protection mask specifies read, submit, manage, and delete access for the four categories of user: Owner, Group, World, and System.

In addition, certain queue operations require the caller of \$SNDJBC to have certain privileges. The function codes that require privileges are listed in the Privileges and Restrictions section.

When a job is submitted to a queue, it is assigned a UIC that is the same as the UIC of the process submitting the job, unless the SJCS_UIC item code is specified to supply a different UIC.

For each requested operation, the \$SNDJBC service checks the UIC and privileges of the requesting process against the UIC of the queue, protection specified for the queue, and the privileges, if any, required for the operation. This checking is performed in a way similar to the way that the file system checks access to a file by comparing the owner UIC and protection of the file with the UIC and privileges of the requester.

Operations that apply to jobs are checked against read and delete protection specified for the queue in which the job is entered and the owner UIC of the job. In general, read access to a job allows you to determine that the job exists; delete access to a job allows you to affect the job.

Operations that apply to queues are checked against the submit and manage protection specified for the queue and the owner UIC of the queue. In general, submit access to a queue allows you to submit jobs to the queue; manage access to a queue allows you to act as an operator for the queue, including the ability to affect jobs in the queue, to affect accounting, and to alter queues. OPER privilege grants manage access to all queues.

Privileges and Restrictions To specify the following function codes, the caller must have both OPER and SYSNAM privilege:

SJC\$_DELETE_QUEUE_MANAGER SJC\$_START_QUEUE_MANAGER SJC\$_STOP_QUEUE_MANAGER

To specify the following function codes, the caller must have OPER privilege:

SJC\$_CREATE_QUEUE SJC\$_DEFINE_CHARACTERISTIC SJC\$_DEFINE_FORM SJC\$_DELETE_CHARACTERISTIC SJC\$_DELETE_FORM SJC\$_DELETE_QUEUE SJC\$_START_ACCOUNTING SJC\$_STOP_ACCOUNTING

To specify the following function code, the caller can have OPER privilege or manage access:

SJC\$_DELETE_QUEUE

To specify the following function code, the caller must have OPER privilege, execute access to the queue containing the specified job, or read access to the specified job:

SJC\$_SYNCHRONIZE_JOB

To specify the following function codes, the caller must have OPER privilege, manage access to the specified queue, or submit access to the specified queue:

SJC\$_ADD_FILE SJC\$_CLOSE_DELETE SJC\$_CLOSE_JOB SJC\$_CREATE_JOB SJC\$_ENTER_FILE

To specify the following function codes, the caller must have OPER privilege or manage access to the specified queue or queues:

SJC\$_ALTER_QUEUE SJC\$_ASSIGN_QUEUE SJC\$_DEASSIGN_QUEUE SJC\$_DISABLE_AUTOSTART SJC\$_ENABLE_AUTOSTART SJC\$_MERGE_QUEUE SJC\$_PAUSE_QUEUE SJC\$_RESET_QUEUE SJC\$_START_QUEUE SJC\$_STOP_ALL_QUEUES_ON_NODE SJC\$_STOP_QUEUE To specify the following function codes, the caller must have OPER privilege, manage access to the queue containing the specified job, or delete access to the specified job:

SJC\$_ABORT_JOB SJC\$_ALTER_JOB SJC\$_DELETE_JOB

To specify the following function codes, no privilege is required:

SJC\$_BATCH_CHECKPOINT SJC\$_WRITE_ACCOUNTING

To specify a scheduling priority (using the SJC\$_PRIORITY item code) higher than the value of the system parameter MAXQUEPRI, the caller needs OPER or ALTPRI privilege.

To specify the following item codes, the caller must have OPER privilege:

SJC\$_OWNER_UIC SJC\$_PROTECTION

To specify the following item codes, the caller must have CMKRNL privilege:

SJC\$_ACCOUNT_NAME SJC\$_UIC SJC\$_USERNAME

Required Quota

To specify the **astadr** argument, the process must have sufficient ASTLM quota.

Related Services

\$ALLOC, \$ASSIGN, \$BRKTHRU, \$BRKTHRUW, \$CANCEL, \$CREMBX, \$DALLOC, \$DASSGN, \$DELMBX, \$DEVICE_SCAN, \$DISMOU, \$GETDVI, \$GETDVIW, \$GETMSG, \$GETQUI, \$GETQUIW, \$INIT_VOL, \$MOUNT, \$PUTMSG, \$QIO, \$QIOW, \$SNDERR, \$SNDJBCW, \$SNDOPR, \$TRNLNM

Condition Values Returned

| SS\$_NORMAL | The service completed successfully. | |
|-----------------|---|--|
| SS\$_ACCVIO | The item list or input buffer cannot be read by the caller; or the return length buffer, output buffer, or status block cannot be written by the caller. | |
| SS\$_BADPARAM | The function code is invalid; the item descriptor contains an invalid buffer length value; a buffer descriptor has an invalid length; or the reserved parameter has a nonzero value. | |
| SS\$_DEVOFFLINE | The job controller process is not running. | |
| SS\$_EXASTLM | You specified the astadr argument, and the process has exceeded its ASTLM quota. | |
| SS\$_ILLEFC | The efn argument specifies an illegal event flag number. | |
| SS\$_INSFMEM | Insufficient space exists for completing the request. | |

| SS\$_IVLOGNAM | Queue form or characteristic name is not a valid logical name. |
|---------------|---|
| SS\$_MBFULL | The job controller mailbox is full. |
| SS\$_MBTOOSML | The mailbox message is too large for the job controller mailbox. |
| SS\$_SHELVED | The job controller attempted to access a shelved file. The service does not automatically unshelve files. |
| SS\$_UNASEFC | The efn argument specifies an unassociated event flag cluster. |

Condition Values Returned in the I/O Status Block

| JBC\$_NORMAL | The service completed successfully. |
|--------------------|---|
| JBC\$_AUTONOTSTART | The queue is autostart active, but not started. You have tried to start an autostart queue when none of its available nodes has autostart enabled. |
| JBC\$_BUFTOOSMALL | The request could not be completely satisfied due to limited buffer size. The amount of information retrieved in response to the query exceeds the amount of data the queue manager can return in response to a single request. |
| JBC\$_DELACCESS | The file protection of the specified file, which was entered with the delete option, does not allow delete access to the caller. |
| JBC\$_DUPCHARNAME | The command specified a duplicate characteristic name. Each characteristic must have a unique name. |
| JBC\$_DUPCHARNUM | The command specified a duplicate characteristic number. Each characteristic must have a unique number. |
| JBC\$_DUPFORM | The specified form number is invalid because it is already defined; each form must have a unique form number. |
| JBC\$_DUPFORMNAME | The command specified a duplicate form name. Each form must have a unique name. |
| JBC\$_EMPTYJOB | The open job cannot be closed because it contains no files. |
| JBC\$_EXECUTING | The parameters of the specified job cannot be modified because the job is currently executing. |
| JBC\$_INCDSTQUE | The type of the specified destination queue is inconsistent with the requested operation. |

| JBC\$_INCFORMPAR | The specified length, width, and margin parameters are inconsistent; the value of the difference between the top and bottom margin parameters must be less than the form length, and the difference between the left and right margin parameters must be less than the line width. |
|---------------------|--|
| JBC\$_INCOMPLETE | The requested queue management operation cannot be executed because a previously requested queue management operation has not yet completed. |
| JBC\$_INCQUETYP | The type of the specified queue is inconsistent with the requested operation. |
| JBC\$_INTERNALERROR | An internal error caused loss of process status. A system error prevented the queue manager from obtaining the completion status of a process. |
| JBC\$_INVCHANAM | A specified characteristic name is not syntactically valid. |
| JBC\$_INVDSTQUE | The destination queue name is not syntactically valid. |
| JBC\$_INVFORNAM | The form name is not syntactically valid. |
| JBC\$_INVFUNCOD | The specified function code is invalid. |
| JBC\$_INVITMCOD | The item list contains an invalid item code. |
| JBC\$_INVPARLEN | The length of a specified string is outside the valid range for that item code. |
| JBC\$_INVPARVAL | A parameter value specified for an item code is outside the valid range for that item code. |
| JBC\$_INVQUENAM | The queue name is not syntactically valid. |
| JBC\$_ITMREMOVED | The meaningless items were removed from the request. One or more item codes not meaningful to this command were specified. The command is processed and the meaningless items are ignored. |
| JBC\$_JOBNOTEXEC | The specified job is not executing. |
| JBC\$_JOBQUEDIS | The request cannot be executed because the system job queue manager has not been started. |
| JBC\$_JOBQUEENA | The system job queue manager cannot be started because it is already running. |
| JBC\$_MISREQPAR | An item code that is required for the specified function code has not been specified. |
| JBC\$_NOAUTOSTART | The node does not have the autostart feature enabled. |
| JBC\$_NODSTQUE | The specified destination queue does not exist. |
| JBC\$_NOOPENJOB | The requesting process did not open a job with the SJC\$_CREATE_JOB function. |
| JBC\$_NOPRIV | The queue protection denies access to the queue for the specified operation. |

| JBC\$_NOQUESPACE | The system job queue file was full and could not be extended. | |
|----------------------|---|--|
| JBC\$_NORESTART | The specified job cannot be requeued because it was not defined as restartable. | |
| JBC\$_NOSUCHCHAR | The specified characteristic does not exist. | |
| JBC\$_NOSUCHENT | There is no job with the specified entry number. | |
| JBC\$_NOSUCHFORM | The specified form does not exist. | |
| JBC\$_NOSUCHJOB | The specified job does not exist. | |
| JBC\$_NOSUCHMGR | The specified queue manager does not exist. | |
| JBC\$_NOSUCHNODE | The specified node does not exist. | |
| JBC\$_NOSUCHQUE | The specified queue does not exist. | |
| JBC\$_NOTALLREQUE | Not all jobs in the source queue could be requeued to the target queue. Some of the jobs specified were not suitable for execution on the specified target queue. | |
| JBC\$_NOTASSIGN | The specified queue cannot be deassigned because it is not assigned. | |
| JBC\$_NOTMEANINGFUL | The specified item code is no longer meaningful. | |
| JBC\$_NOTSUPPORTED | The specified item code or function code is not supported. | |
| JBC\$_PRIOSMALL | The scheduling priority has a smaller value than requested. A user without ALTPRI or OPER privilege specified a value for a job's priority that exceeded the queue's maximum priority for nonprivileged jobs. The job is entered in the queue, but its scheduling priority is lower than the value requested by the user. | |
| JBC\$_QMANNOTSTARTED | The queue manager could not be started. | |
| JBC\$_QUEDISABLED | The disabled queue cannot be modified, nor can jobs be submitted to it. | |
| JBC\$_QUENOTMOD | The modifications were not made because the queue was not stopped. | |
| JBC\$_QUENOTSTOP | The specified queue cannot be deleted because it is not in a stopped state. | |
| JBC\$_REFERENCED | The specified queue cannot be deleted because of existing references by other queues or jobs. | |
| JBC\$_STARTED | The specified queue cannot be started because it is already running. | |
| JBC\$_STKNOTCHANGE | The stock associated with a form cannot be changed. | |
| JBC\$_TOOMUCHINFO | The size of the data in request exceeds system constraints. The amount of data specified for a record within the queue manager's database is too large. | |

When you use the SJC\$_SYNCHRONIZE_JOB function code, the return value is the exit status of the specified job.

When you start a symbiont queue with the SJC\$_START_QUEUE function code or the SJC\$_CREATE_QUEUE function code with the SJC\$_CREATE_START item code, any error encountered by the symbiont process will be returned in the IOSB.

Example

```
! Declare system service related symbols
INTEGER*4
             SYS$SNDJBCW,
2
               STATUS
INCLUDE
               '($SJCDEF)'
! Define item list structure
STRUCTURE / ITMLST/
  UNION
   MAP
     INTEGER*2 BUFLEN, ITMCOD
     INTEGER*4 BUFADR, RETADR
   END MAP
   MAP
     INTEGER*4 END_LIST
   END MAP
  END UNION
END STRUCTURE
! Define I/O status block structure
STRUCTURE
               /IOSBLK/
INTEGER*4
               STS, ZEROED
END STRUCTURE
! Declare $SNDJBCW item list and I/O status block
RECORD / ITMLST / SUBMIT LIST(6)
RECORD / IOSBLK / IOSB
! Declare variables used in $SNDJBCW item list
               QUEUE /'SYS$BATCH'/
FILE_SPECIFICATION /'$DISK1:[COMMON]TEST.COM'/
CHARACTER*9 QUEUE
CHARACTER*23
CHARACTER*12 USERNAME
                                       /'PROJ3036
                                                    ' /
INTEGER*4
               ENTRY_NUMBER
! Initialize item list for the enter file operation
SUBMIT\_LIST(1).BUFLEN = 9
SUBMIT_LIST(1).ITMCOD = SJC$_QUEUE
SUBMIT_LIST(1).BUFADR = %LOC(QUEUE)
SUBMIT LIST(1).RETADR = 0
SUBMIT_LIST(2).BUFLEN = 23
SUBMIT_LIST(2).ITMCOD = SJC$_FILE_SPECIFICATION
SUBMIT_LIST(2).BUFADR = %LOC(FILE_SPECIFICATION)
SUBMIT_LIST(2).RETADR = 0
SUBMIT_LIST(3).BUFLEN = 12
SUBMIT_LIST(3).ITMCOD = SJC$_USERNAME
SUBMIT_LIST(3).BUFADR = %LOC(USERNAME)
SUBMIT_LIST(3).RETADR = 0
SUBMIT\_LIST(4).BUFLEN = 0
SUBMIT_LIST(4).ITMCOD = SJC$_NO_LOG_SPECIFICATION
SUBMIT_LIST(4).BUFADR = 0
SUBMIT_LIST(4).RETADR = 0
SUBMIT\_LIST(5).BUFLEN = 4
SUBMIT_LIST(5).ITMCOD = SJC$_ENTRY_NUMBER_OUTPUT
SUBMIT_LIST(5).BUFADR = %LOC(ENTRY_NUMBER)
SUBMIT\_LIST(5).RETADR = 0
SUBMIT LIST(6).END LIST = 0
```

This Fortran program demonstrates the use of the \$SNDJBCW service to submit a batch job that is to execute on behalf of another user. No log file is produced for the batch job. This program saves the job's entry number. You need CMKRNL privilege to run this program.

\$SNDJBCW Send to Job Controller and Wait

The Send to Job Controller and Wait and \$GETQUI services together provide the user interface to the Job Controller (JBC) facility. The \$SNDJBCW service allows you to create, stop, and manage queues and the jobs in those queues. Queues can be generic, batch, execution, or output queues. Jobs can be batch or print jobs.

The \$SNDJBCW service queues a request to the job controller. For most operations, \$SNDJBCW completes synchronously; that is, it returns to the caller after the operation completes; however, if the requested operation is a pause queue, stop queue, or abort job operation, \$SNDJBCW returns to the caller after queuing the request. There is no way to synchronize completion of these operations. Also, \$SNDJBCW does not wait for a job to complete before it returns to the caller. To synchronize completion of a job, the caller must specify the SJC\$_SYNCHRONIZE_JOB function code.

The \$SNDJBCW service is identical to the Send to Job Controller (\$SNDJBC) service except that \$SNDJBC completes asynchronously; the \$SNDJBC service returns to the caller immediately after queuing the request, without waiting for the operation to complete.

For additional information about \$SNDJBCW, refer to the documentation of \$SNDJBC.

The \$SNDJBC and \$SNDJBCW services supersede the Send Message to Symbiont Manager (\$SNDSMB) and Send Message to Accounting Manager (\$SNDACC) services. You should write new programs using \$SNDJBC or \$SNDJBCW, instead of \$SNDSMB or \$SNDACC. You should convert old programs using \$SNDSMB or \$SNDACC to use \$SNDJBC or \$SNDJBCW, as convenient.

Format

SYS\$SNDJBCW [efn] ,func [,nullarg] [,itmlst] [,iosb] [,astadr] [,astprm]

C Prototype

int sys\$sndjbcw (unsigned int efn, unsigned short int func, unsigned int nullarg, void *itmlst, struct _iosb *iosb, void (*astadr)(__unknown_params), int astprm);

\$SNDOPR Send Message to Operator

Performs the following functions:

- Sends a user request to operator terminals
- Sends a user cancellation request to operator terminals
- Sends an operator reply to a user terminal
- Enables an operator terminal
- Displays the status of an operator terminal
- Initializes the operator log file

Format

SYS\$SNDOPR msgbuf ,[chan]

C Prototype

int sys\$sndopr (void *msgbuf, unsigned short int chan);

Arguments

| msgbuf | |
|----------------|--|
| OpenVMS usage: | char_string |
| type: | character-coded text string |
| access: | read only |
| mechanism: | by descriptor-fixed-length string descriptor |

User buffer specifying the operation to be performed and the information needed to perform that operation. The **msgbuf** argument is the address of a character string descriptor pointing to the buffer.

The format and contents of the buffer vary with the requested operation; however, the first byte in any buffer is the request code, which specifies the operation to be performed. The \$OPCMSG macro defines the symbolic names for these request codes.

The following table shows each operation that \$SNDOPR performs and the request code that specifies that operation:

| Request Code | Corresponding Operation |
|-----------------|---|
| OPC\$_RQ_CANCEL | Sends a user cancellation request to specified operator terminals. You use this request code to notify one or more operators that a previous request is to be canceled. To specify OPC\$_RQ_CANCEL, you must also specify the chan argument. |
| OPC\$_RQ_LOGI | Initializes the operator log file. |

System Service Descriptions \$SNDOPR

| Request Code | Corresponding Operation |
|-----------------|--|
| OPC\$_RQ_REPLY | Sends an operator reply to a user who has made a request. Operators use this request code to report the status of a user request. The format of the message buffer for this request is the format of the reply found in the user's mailbox after the call to \$SNDOPR completes. All functions of \$SNDOPR that deliver a reply to a mailbox do so in the format described for this request code. |
| OPC\$_RQ_RQST | Sends a user request to operator terminals. This request code is used to make an operator request. If you specify a reply to the request (by using the chan argument), the operator request is kept active until the operator responds. |
| OPC\$_RQ_STATUS | Reports the status of an operator terminal. Operators use this request to display the operator classes for which the specified terminal is enabled and a list of outstanding requests. |
| OPC\$_RQ_TERME | Enables an operator terminal. You use this request to enable a specified terminal to receive operator messages. |

The following diagrams depict the message buffer for each of these request codes. Each field within a diagram has a symbolic name, which serves to identify the field; in other words, these names specify offsets into the message buffer. The list following each diagram shows each field name and what its contents can or should be. The \$OPCDEF macro defines the field names, as well as any other symbolic name that can be specified as the contents of a field.

Message Buffer Format for OPC\$_RQ_RQST

| 31 | | 7 | 0 |
|-----------|--------------------------|----------|---------|
| | OPC\$Z_MS_TARGET_CLASSES | OPC\$B_N | IS_TYPE |
| | OPC\$L_MS_RQSTID | | |
| \approx | OPC\$L_MS_TEXT | | \sim |
| | | | |

ZK-1725-GE

| OPC\$B_MS_TYPE | This 1-byte field contains the request code OPC \RQ_RQ_T . |
|------------------------------|---|
| OPC\$Z_MS_TARGET_ CLASSES | This 3-byte field contains a 24-bit bit vector that specifies which operator terminal types are to receive the request. The SOPCDEF macro defines symbolic names for the operator terminal types. You construct the bit vector by specifying the desired symbolic names in a logical OR operation. Following is the symbolic name of each operator terminal type: |

System Service Descriptions \$SNDOPR

| | OPC\$M_NM_CARDS | Card device operator |
|------------------|--|--|
| | OPC\$M_NM_CENTRL | Central operator |
| | OPC\$M_NM_CLUSTER | OpenVMS Cluster operator |
| | OPC\$M_NM_DEVICE | Device status information |
| | OPC\$M_NM_DISKS | Disk operator |
| | OPC\$M_NM_NTWORK | Network operator |
| | OPC\$M_NM_TAPES | Tape operator |
| | OPC\$M_NM_PRINT | Printer operator |
| | OPC\$M_NM_SECURITY | Security operator |
| | OPC\$M_NM_OPER1 through OPC\$M_NM_OPER12 | System-manager- defined operator functions |
| OPC\$L_MS_RQSTID | This longword field contains a user-supplied longword message code. | |
| OPC\$L_MS_TEXT | This variable-length field contains an ASCII string specifying text to be sent to the specified operator terminals. \$SNDOPR uses the buffer size of the device to which the message is being sent. | |

Message Buffer Format for OPC\$_RQ_CANCEL

| 31 | | 7 | 0 |
|----|--------------------------|--------|----------|
| | OPC\$Z_MS_TARGET_CLASSES | OPC\$B | _MS_TYPE |
| | OPC\$L_MS_RQSTID | | |

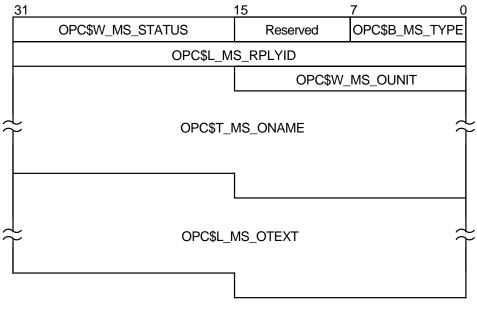
ZK-1726-GE

OPC\$B_MS_TYPE

This 1-byte field contains the request code OPC\$_RQ_CANCEL.

| OPC\$Z_MS_TARGET_ CLASSES | This 3-byte field contains a 24-bit bit vector that specifies which operator terminal types are to receive the cancellation request. The \$OPCDEF macro defines symbolic names for the operator terminal types. You construct the bit vector by specifying the desired symbolic names in a logical OR operation. Following is the symbolic name of each operator terminal type: | |
|------------------------------|--|--|
| | OPC\$M_NM_CARDS | Card device operator |
| | OPC\$M_NM_CENTRL | Central operator |
| | OPC\$M_NM_SECURITY | Security operator |
| | OPC\$M_NM_CLUSTER | OpenVMS Cluster operator |
| | OPC\$M_NM_DEVICE | Device status information |
| | OPC\$M_NM_DISKS | Disk operator |
| | OPC\$M_NM_NTWORK | Network operator |
| | OPC\$M_NM_TAPES | Tape operator |
| | OPC\$M_NM_PRINT | Printer operator |
| | OPC\$M_NM_OPER1 through OPC\$M_NM_OPER12 | System-manager- defined operator functions |
| OPC\$L_MS_RQSTID | This longword field contains a message code. | a user-supplied longword |

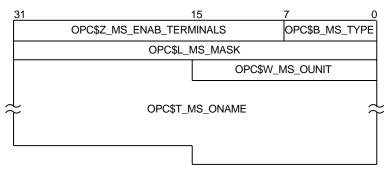
Message Buffer Format for OPC\$_RQ_REPLY



ZK-1727-GE

| OPC\$B_MS_TYPE | This 1-byte field contains the request code OPC\$_RQ_REPLY. |
|------------------|--|
| Reserved | This 1-byte field is reserved for future use. |
| OPC\$W_MS_STATUS | This 2-byte field contains the low-order word of the longword condition value that \$SNDOPR returns in the mailbox specified by the chan argument. You can find a list of these longword condition values under Condition Values Returned in the Mailbox. To test the completion status, you need to extract the low-order word from the longword condition value and compare it to the contents of the OPC\$W_MS_ STATUS field. |
| OPC\$L_MS_RPLYID | This 4-byte field contains a user-supplied message code. |
| OPC\$W_MS_OUNIT | This 2-byte field contains the unit number of the terminal to which the operator reply is to be sent. To obtain the unit number of the terminal, you can call \$GETDVI, specifying the DVI\$_FULLDEVNAM item code. The information returned will consist of the node name and device name as a padded string. Because the unit number is found on the tail end of the string, you must parse the string. One way to do this is, starting from the tail end, to search for the first alphabetic character; the digits to the right of this alphabetic character constitute the unit number. After extracting the unit number, count the remaining characters in the string. Then, construct a counted ASCII string and use this for the following field, OPC\$T_MS_ONAME. |
| OPC\$T_MS_ONAME | This variable-length field contains a counted ASCII string specifying the device name of the terminal that is to receive the operator reply. The maximum total length of the string is 14 bytes. See the preceding field description (OPC\$W_MS_OUNIT) to learn how to obtain the device name. |
| OPC\$L_MS_OTEXT | This variable-length field contains an ASCII string specifying operator-written text to be sent to the user terminal. The length of the string must be in the range 0 to 255 bytes. This field is optional. |

Message Buffer Format for OPC\$_RQ_TERME

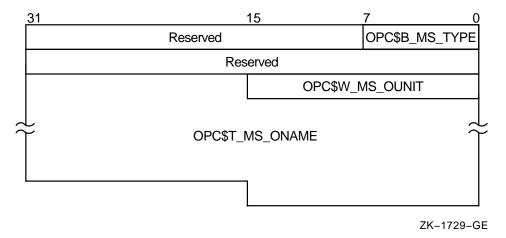


ZK–1728–GE

| OPC\$B_MS_TYPE | This 1-byte field contains th OPC\$_RQ_TERME. | e request code | |
|------------------------------|--|--|--|
| OPC\$Z_MS_ENAB_ TERMINALS | value 0 indicates that the s be disabled for the specified nonzero value indicates tha | This 3-byte field contains a user-supplied value. The value 0 indicates that the specified terminal is to be disabled for the specified operator classes. Any nonzero value indicates that the specified terminal is to be enabled for the specified operator classes. | |
| OPC\$B_MS_MASK | This 4-byte field contains a 4-byte bit vector that specifies which operator terminal types are to be enabled or disabled for the specified terminal. The SOPCDEF macro defines symbolic names for the operator terminal types. You construct the bit vector by specifying the desired symbolic names in a logical OR operation. Following is the symbolic name of each operator terminal type: | | |
| | OPC\$M_NM_CARDS | Card device operator | |
| | OPC\$M_NM_CENTRL | Central operator | |
| | OPC\$M_NM_SECURITY | Security operator | |
| | OPC\$M_NM_CLUSTER | OpenVMS Cluster operator | |
| | OPC\$M_NM_DEVICE | Device status information | |
| | OPC\$M_NM_DISKS | Disk operator | |
| | OPC\$M_NM_NTWORK | Network operator | |
| | OPC\$M_NM_TAPES | Tape operator | |
| | OPC\$M_NM_PRINT | Printer operator | |
| | OPC\$M_NM_OPER1 | System-manager- | |
| | through OPC\$M_NM_OPER12 | defined operator functions | |

| OPC\$W_MS_OUNIT | This 2-byte field contains the unit number of the operator terminal to be enabled or disabled for the specified operator terminal types. To obtain the unit number of the terminal, you can call \$GETDVI, specifying the DVI\$_FULLDEVNAM item code. The information returned will consist of the node name and device name as a padded string. Because the unit number is found on the tail end of the string, you must parse the string. One way to do this is, starting from the tail end, to search for the first alphabetic character; the digits to the right of this alphabetic character constitute the unit number. After extracting the unit number, count the remaining characters in the string. Then, construct |
|-----------------|--|
| | a counted ASCII string and use this for the following field, OPC\$T_MS_ONAME. |
| OPC\$T_MS_ONAME | This variable-length field contains a counted ASCII string specifying the device name of the operator terminal to be enabled or disabled for the specified operator terminal types. The maximum total length of the string is 16 bytes. See the preceding field description (OPC\$W_MS_OUNIT) to learn how to obtain the device name. |

Message Buffer Format for OPC\$_RQ_STATUS



| OPC\$B_MS_TYPE | This 1-byte field contains the request code OPC\$_RQ_STATUS. |
|----------------|--|
| Reserved | This 3-byte field is reserved for future use. |
| Reserved | This 4-byte field is reserved for future use. |

| OPC\$W_MS_OUNIT | This 2-byte field contains the unit number of the operator terminal whose status is to be requested. To obtain the unit number of the terminal, you can call \$GETDVI, specifying the DVI\$_FULLDEVNAM item code. The information returned will consist of the node name and device name as a padded string. Because the unit number is found on the tail end of the string, you must parse the string. One way to do this is, starting from the tail end, to search for the first alphabetic character; the digits to the right of this alphabetic character constitute the unit number. |
|-----------------|---|
| | After extracting the unit number, count the remaining characters in the string. Then, construct a counted ASCII string and use this for the following field, OPC\$T_MS_ONAME. |
| OPC\$T_MS_ONAME | This variable-length field contains a counted ASCII string specifying the device name of the operator terminal whose status is requested. The maximum total length of the string is 14 bytes. See the preceding field description (OPC\$W_MS_OUNIT) to learn how to obtain the device name. |

31 15 7 0 OPC\$Z_MS_TARGET_CLASSES OPC\$B_MS_TYPE OPC\$L_MS_RQSTID OPC\$W_MS_OUNIT OPC\$T_MS_ONAME

Message Buffer Format for OPC\$_RQ_LOGI

OPC\$B_MS_TYPE This 1-byte field contains the request code OPC\$_RQ_LOGI.

| This 3-byte field contains a 24-bit bit vector that specifies which operator terminal types are to receive the cancellation request. The \$OPCDEF macro defines symbolic names for the operator terminal types. You construct the bit vector by specifying the desired symbolic names in a logical OR operation. Following is the symbolic name of each operator terminal type: | | |
|---|---|--|
| OPC\$M_NM_CARDS | Card device operator | |
| OPC\$M_NM_CENTRL | Central operator | |
| OPC\$M_NM_SECURITY | Security operator | |
| OPC\$M_NM_CLUSTER | OpenVMS Cluster operator | |
| OPC\$M_NM_DEVICE | Device status information | |
| OPC\$M_NM_DISKS | Disk operator | |
| OPC\$M_NM_NTWORK | Network operator | |
| OPC\$M_NM_TAPES | Tape operator | |
| OPC\$M_NM_PRINT | Printer operator | |
| OPC\$M_NM_OPER1 through OPC\$M_NM_OPER12 | System-manager- defined operator functions | |
| This longword field contains | a user-supplied value. | |
| The value 0 specifies that the current op is to be closed and a new log file opened v enabled (OPC\$B_MS_TARGET is ignored | | |
| is to be closed but no new lo | | |
| The value 2 specifies that the classes in OPC\$B_MS_ TARGET are added to the current operator log file classes. A log file is opened if necessary. | | |
| The value 3 specifies that the operator classes in OPCB_MS_TARGET are to be removed from the operator log file classes. If all classes are removed, the log file is closed. | | |
| This 2-byte field contains the unit number of the operator terminal that is making the initialization request. To obtain the unit number of the terminal, you can call \$GETDVI, specifying the DVI\$_FULLDEVNAM item code. The information returned will consist of the node name and device name as a padded string. Because the unit number is found on the tail end of the string, you must parse the string. One way to do this is, starting from the tail end, to search for the first alphabetic character; the digits to the right of this alphabetic character | | |
| | specifies which operator terr the cancellation request. Th symbolic names for the oper construct the bit vector by s symbolic names in a logical the symbolic name of each o OPCSM_NM_CARDS OPCSM_NM_CENTRL OPCSM_NM_CENTRL OPCSM_NM_CEURITY OPCSM_NM_CLUSTER OPCSM_NM_DEVICE OPCSM_NM_DEVICE OPCSM_NM_DEVICE OPCSM_NM_TAPES OPCSM_NM_PRINT OPCSM_NM_OPER1 through OPCSM_NM_OPER12 This longword field contains The value 0 specifies that th is to be closed and a new log enabled (OPCSB_MS_TARG) The value 1 specifies that th is to be closed but no new lo The value 2 specifies that th is to be closed but no new lo The value 2 specifies that th is to be closed but no new lo The value 3 specifies that th is to be closed but no new lo The value 3 specifies that th is to be closed but no new lo The value 3 specifies that th is to be closed but no new lo The value 3 specifies that th is to be closed but no new lo The value 3 specifies that th is to be closed but no new lo The value 3 specifies that th OPCB_MS_TARGET are to operator log file classes. If a log file is closed. This 2-byte field contains th operator terminal that is ma request. To obtain the unit terminal, you can call \$GET DVI\$_FULLDEVNAM item returned will consist of the in ame as a padded string. B is found on the tail end of th the string. One way to do th tail end, to search for the fin | |

| | After extracting the unit number, count the remaining characters in the string. Then, construct a counted ASCII string and use this for the following field, OPC\$T_MS_ONAME. |
|-----------------|--|
| OPC\$T_MS_ONAME | This variable-length field contains a counted ASCII string specifying the device name of the operator terminal that is making the initialization request. The maximum total length of the string is 14 bytes. See the preceding field description (OPC\$W_MS_OUNIT) to learn how to obtain the device name. |
| chan | |

| cnan | |
|----------------|-----------------|
| OpenVMS usage: | channel |
| type: | word (unsigned) |
| access: | read only |
| mechanism: | by value |

Channel assigned to the mailbox to which the reply is to be sent. The **chan** argument is a longword value containing the number of the channel. If you do not specify **chan** or specify it as the value 0 (the default), no reply is sent.

If a reply from the operator is desired, you must specify the **chan** argument.

Description

The \$SNDOPR service performs the following functions:

- · Sends a user request to operator terminals
- Sends a user cancellation request to operator terminals
- Sends an operator reply to a user terminal
- Enables an operator terminal
- Displays the status of an operator terminal
- Initializes the operator log file

This system service requires system dynamic memory; it cannot be called from kernel mode.

The general procedure for using this service is as follows:

- 1. Construct the message buffer and place its final length in the first word of the buffer descriptor.
- 2. Call the \$SNDOPR service.
- 3. Check the condition value returned in R0 to make sure the request was successfully made.
- 4. Issue a read request to the mailbox specified, if any.
- 5. When the read operation completes, check the 2-byte condition value in the OPC\$W_MS_STATUS field to make sure that the operation was performed successfully.

The format of messages displayed on operator terminals follows:

%%%%%%%%%% OPCOM dd-mmm-yyyy hh:mm:ss.cc
message specific information

The following example shows the message displayed on a terminal as a result of a request to enable that terminal as an operator terminal:

%%%%%%%%%% OPCOM 30-DEC-2001 13:44:40.37 Operator _NODE\$LTA5: has been enabled, username HOEBLE

The following example shows the message displayed on an operator terminal as a result of a request to display the status of that operator terminal:

%%%%%%%%%%% OPCOM 30-DEC-2001 12:11:10.48 Operator status for operator _NODE\$OPA0: CENTRAL, PRINTER, TAPES, DISKS, DEVICES, CARDS, CLUSTER, SECURITY, OPER1, OPER2, OPER3, OPER4, OPER5, OPER6, OPER7, OPER8, OPER9, OPER10, OPER11, OPER12

The following example shows the message displayed on an operator terminal as a result of a user request:

%%%%%%%%%% OPCOM 30-DEC-2001 12:57:32.25 Request 1285, from user ROSS on NODE_NAME Please mount device _NODE\$DMA0:

Required Access or Privileges

OPER privilege is required for the following functions:

- Enabling a terminal as an operator's terminal
- Replying to or canceling a user's request
- Initializing the operator communication log file

In addition, the operator must have SECURITY privilege to affect security functions.

Required Quota

None

Related Services

\$ALLOC, \$ASSIGN, \$BRKTHRU, \$BRKTHRUW, \$CANCEL, \$CREMBX, \$DALLOC, \$DASSGN, \$DELMBX, \$DEVICE_SCAN, \$DISMOU, \$GETDVI, \$GETDVIW, \$GETMSG, \$GETQUI, \$GETQUIW, \$INIT_VOL, \$MOUNT, \$PUTMSG, \$QIO, \$QIOW, \$SNDERR, \$SNDJBC, \$SNDJBCW

Condition Values Returned

| SS\$_NORMAL | The service completed successfully. |
|----------------|---|
| SS\$_ACCVIO | The message buffer or buffer descriptor cannot be read by the caller. |
| SS\$_BADPARAM | The specified message has a length of 0 or has more than 986 bytes. |
| SS\$_DEVNOTMBX | The channel specified is not assigned to a mailbox. |

| SS\$_INSFMEM | The service was called from kernel mode or the system dynamic memory is insufficient for completing the service. |
|-----------------|---|
| SS\$_IVCHAN | You specified an invalid channel number. An invalid channel number is one that is 0 or a number larger than the number of channels available. |
| SS\$_MBFULL | The mailbox used to support communication is full. Retry at a later time. |
| OPC\$_NOPERATOR | The service completed successfully; the Operator Communications Manager (OPCOM) is not running and the message will not be sent. Note that OPC\$_NOPERATOR is a success status and must be tested for explicitly. |
| SS\$_NOPRIV | The process does not have the privilege to reply to or cancel a user's request; the process does not have read/write access to the specified mailbox; or the channel was assigned from a more privileged access mode. |

Condition Values Returned in the Mailbox

| OPC\$_BLANKTAPE | The service completed successfully; the operator responded with the DCL command REPLY/BLANK_TAPE=n. |
|------------------|--|
| OPC\$_INITAPE | The service completed successfully; the operator responded with the DCL command REPLY/INITIALIZE_TAPE=n. |
| OPC\$_NOPERATOR | The service completed successfully; no operator terminal was enabled to receive the message. |
| OPC\$_RQSTCMPLTE | The service completed successfully; the operator completed the request. |
| OPC\$_RQSTPEND | The service completed successfully; the operator will perform the request when possible. |
| OPC\$_RQSTABORT | The operator could not satisfy the request. |
| OPC\$_RQSTCAN | The caller canceled the request. |

Examples

| 1. | <pre>#include #include #include #include</pre> | <ssdef.h> <opcdef.h> <string.h> <descrip.h> <starlet.h> <lib\$routines.h></lib\$routines.h></starlet.h></descrip.h></string.h></opcdef.h></ssdef.h> | | | | | | |
|----|--|---|-----|-------|---------|----|--------|----|
| | char : | input_buffer[256]; | /* | Input | buffer, | if | needed | */ |
| | \$DESCRIP \$DESCRIP | escriptors: */ FOR(input_desc, input_b FOR(prompt_desc, "Reque sc\$descriptor req_desc; | st> | , | | | | |

```
main(int argc, char *argv[])
{
    int status,
                               /* Status of system calls */
      length = 0;
                               /* Length of message text */
                               /* Request message buffer */
    struct OPC request;
    /* Check for too many arguments on command line */
    if (argc > 2)
       return (SS$_OVRMAXARG);
    /* See if request string present on command line... */
    if (argc > 1)
    {
        /* It is. Compute length and copy pointer */
       length = strlen(argv[1]);
       input_desc.dsc$a_pointer = argv[1];
    }
    /* If no message present, prompt user for message text */
    while (length == 0)
    ł
        status = lib$get_input(&input_desc, &prompt_desc, &length);
       if (status != SS$ NORMAL)
           return (status);
    };
   if (length > 128)
                             /* Limit message length */
                               /* to 128 characters */
       length = 128;
    /* Set up request buffer... */
    request.opc$b_ms_type = OPC$_RQ_RQST;
    request.opc$b_ms_target = OPC$M_NM_CENTRL;
    request.opc$1_ms_rqstid = 0;
    memcpy(&request.opc$l_ms_text, input_desc.dsc$a_pointer, length);
    /* Set up request buffer descriptor and send message */
   req_desc.dsc$w_length = length + 8;
   req_desc.dsc$a_pointer = (char *) &request;
   return (sys$sndopr(&req_desc, 0));
}
```

This example allows you to build an operator request and send the request to the operator.

System Service Descriptions \$SNDOPR

2. IMPLICIT NONE ! Symbol definitions INCLUDE '(\$DVIDEF)' INCLUDE '(\$OPCDEF)' ! Structures for SNDOPR STRUCTURE /MESSAGE/ UNION MAP BYTE TYPE, 2 ENABLE(3) INTEGER*4 MASK INTEGER*2 OUNIT CHARACTER*14 ONAME END MAP MAP CHARACTER*24 STRING END MAP END UNION END STRUCTURE RECORD /MESSAGE/ MSGBUF ! Length of MSGBUF.ONAME INTEGER*4 ONAME LEN ! Status and routines INTEGER*4 STATUS, 2 LIB\$GETDVI, 2 SYS\$SNDOPR ! Type MSGBUF.TYPE = OPC\$_RQ_TERME ! Enable MSGBUF.ENABLE(1) = 1! Operator type MSGBUF.MASK = OPC\$M_NM_OPER1 ! Terminal unit number STATUS = LIB\$GETDVI (DVI\$_UNIT, 2 'SYS\$OUTPUT', 2 2 MSGBUF.OUNIT,,) IF (.NOT. STATUS) CALL LIB\$SIGNAL (%VAL(STATUS)) ! Terminal name STATUS = LIB\$GETDVI (DVI\$ FULLDEVNAM, 2 2 'SYS\$OUTPUT',, 2 MSGBUF.ONAME, ONAME_LEN) 2 IF (.NOT. STATUS) CALL LIB\$SIGNAL (%VAL(STATUS)) ! Remove unit number from ONAME and set up counted string ONAME LEN = ONAME LEN - 3 MSGBUF.ONAME(2:ONAME_LEN+1) = MSGBUF.ONAME(1:ONAME_LEN) MSGBUF.ONAME(1:1) = CHAR(ONAME_LEN) ! Call \$SNDOPR STATUS = SYS\$SNDOPR (MSGBUF.STRING,) IF (.NOT. STATUS) CALL LIB\$SIGNAL(%VAL(STATUS)) END

This Compaq Fortran for OpenVMS program enables the current terminal to receive OPER1 operator messages.

\$START_ALIGN_FAULT_REPORT (Alpha Only) Start Alignment Fault Reporting

On Alpha systems, initializes user image alignment fault reporting.

Format

SYS\$START_ALIGN_FAULT_REPORT report_method ,report_buffer ,buffer_length

C Prototype

int sys\$start_align_fault_report (int report_method, void *report_buffer, int buffer_length);

Arguments

| report_method | |
|----------------|-------------------|
| OpenVMS usage: | longword_signed |
| type: | longword (signed) |
| access: | read |
| mechanism: | by value |

Method by which image alignment faults are to be reported.

The following table shows valid values for the **report_method** argument:

| Value | Meaning |
|------------------|--|
| AFR\$C_BUFFERED | Alignment fault PCs and fault addresses are saved in a user-supplied buffer. |
| AFR\$C_EXCEPTION | Alignment faults are elevated to user mode exceptions. |

report_buffer

| OpenVMS usage: | address |
|----------------|---------------------|
| type: | longword (unsigned) |
| access: | read |
| mechanism: | by reference |

The 32-bit address of the buffer into which to write the fault data. The **report_buffer** argument is needed only if the value of the **report_method** argument is AFR\$C_BUFFERED.

buffer_length

| OpenVMS usage: | byte count |
|----------------|-------------------|
| type: | longword (signed) |
| access: | read |
| mechanism: | by value |

Length of the buffer specified in the **report_buffer** argument.

The buffer must have a minimum size of AFR\$K_USER_LENGTH + 32. However, a larger buffer allows for more information to be collected.

System Service Descriptions \$START_ALIGN_FAULT_REPORT (Alpha Only)

Description

The Start Alignment Fault Reporting service initializes user image alignment fault reporting.

The \$START_ALIGN_FAULT_REPORT service allows the user to gather alignment fault data for one image. Reporting is enabled for the life of the image. When the image terminates, the alignment fault reporting is disabled.

User alignment fault data can be written to a buffer or broadcast as an informational exception message.

If the AFR\$C_BUFFERED value is given in the **report_method** buffer, alignment fault PCs and fault addresses are saved in a user-supplied buffer.

The following diagram illustrates the format in which user alignment fault data is stored in the buffer:

| 63 | 0 |
|----|-----------------|
| | AFR\$Q_FAULT_PC |
| | AFR\$Q_FAULT_VA |
| | ZK-4983A-GE |

If the AFR\$C_EXCEPTION value is given in the **report_method** argument, alignment faults are elevated to user mode exceptions. These exceptions can be trapped in a handler; otherwise, an informational exception message might be broadcast and the program continues to execute.

Required Access or Privileges

None

Required Quota

None

Related Services

\$GET_ALIGN_FAULT_DATA, \$GET_SYS_ALIGN_FAULT_DATA, \$INIT_SYS_ ALIGN_FAULT_REPORT, \$PERM_DIS_ALIGN_FAULT_REPORT, \$PERM_ REPORT_ALIGN_FAULT, \$STOP_ALIGN_FAULT_REPORT, \$STOP_SYS_ ALIGN_FAULT_REPORT

Condition Values Returned

| SS\$_NORMAL | The service completed successfully. |
|----------------------|--|
| SS\$_ACCVIO | The buffer specified in the report_buffer argument is not accessible. |
| SS\$_AFR_ENABLED | The service has already been called for this image. |
| SS\$_ARG_GTR_32_BITS | The report buffer's virtual address lies in 64-bit virtual address space. |
| SS\$_ALIGN | The buffer specified in the report_buffer argument is not quadword aligned. |

SS\$_BADPARAM

The buffer size is smaller than that defined by the AFR\$K_USER_LENGTH + 32 symbol.

Example

```
#include <afrdef>
#include <stdio>
#include <ssdef>
#define USER_BUFFER_ITEMS 10
#define GET_BUFFER_SIZE
                           USER_BUFFER_ITEMS*AFR$K_USER_LENGTH
#define SAVE_BUFFER_SIZE 128+64
#define fault_pc afr$l_fault_pc_l
#define fault_va afr$l_fault_va_l
static int usr_buff_len;
static char *usr_buff;
static int rep method;
void
cause_af()
  int
          addr;
         *ptr;
  int
        arr[2];
  int
 addr = (int) &arr[0];
 ptr = (int *) ++addr;
  *ptr = 1;  /* cause alignment fault */
main()
  int
                 i;
  char
                 get_buffer[GET_BUFFER_SIZE];
  struct afrdef *data_item;
  int
                 offset;
  int
                 status;
  int
                 return_size;
 rep_method = AFR$C_BUFFERED;
 usr_buff_len = SAVE_BUFFER_SIZE;
 usr buff = (char *)malloc (usr buff len);
  if(( status = sys$start_align_fault_report(rep_method, usr_buff,
               usr_buff_len))
      != SS$_NORMAL) return(status);
  for (i=0;i<USER BUFFER ITEMS;i++)</pre>
    cause_af();
 while (((status = sys$get_align_fault_data (get_buffer,
                GET BUFFER SIZE,
                &return_size)) > 0) &&
         (return_size > 0)) {
    /* got some data, print it */
    offset = 0;
    while (offset < return_size) {
      data_item = (struct afrdef *)(&get_buffer[offset]);
      printf ("Alignment fault at PC = %8.8X, VA = %8.8X\n",
        data_item->fault_pc, data_item->fault_va);
      offset += AFR$K_USER_LENGTH;
    }
  }
 return (status);
}
```

This example shows how to use the \$START_ALIGN_FAULT_REPORT service to initialize user image alignment fault reporting on Alpha systems.

\$START_TRANS Start Transaction

Starts a new transaction.

Format

SYS\$START_TRANS [efn], [flags], iosb [,[astadr], [astprm], [tid], [timout], [acmode]]

C Prototype

int sys\$start_trans (unsigned int efn, unsigned int flags, struct _iosb *iosb,...);

Arguments

efn

| • | |
|----------------|---------------------|
| OpenVMS usage: | ef_number |
| type: | longword (unsigned) |
| access: | read only |
| mechanism: | by value |

Number of the event flag that is set when the service completes. If this argument is omitted, event flag 0 is set.

flags

| OpenVMS usage: | mask_longword |
|----------------|---------------------|
| type: | longword (unsigned) |
| access: | read only |
| mechanism: | by value |

Flags specifying options for the service. The **flags** argument is a longword bit mask in which each bit corresponds to an option flag. The \$DDTMDEF macro defines symbolic names for these option flags. All undefined bits must be 0. If this argument is omitted, no flags are set.

The flags currently defined are shown in the following table:

| Flag | Description |
|--------------------|--|
| DDTM\$M_NONDEFAULT | Set this flag if you do not want the new transaction to be the default transaction of the calling process. |
| | If this flag is clear, the new transaction becomes the default transaction of the calling process. An error is returned if this flag is clear and the calling process already has a default transaction. |

| Flag | Description |
|-----------------|--|
| DDTM\$M_PROCESS | Set this flag if you do not want the DECdtm transaction manager to try to abort the transaction if the current image terminates. If this flag is clear, when the current image terminates (normally or abnormally), the DECdtm transaction manager will abort the transaction if it has not already committed. |
| | An error is returned if this flag is set and the caller is in user mode. |
| DDTM\$M_SYNC | Set this flag to specify that successful synchronous completion is to be indicated by returning SS\$_SYNCH. When SS\$_SYNCH is returned, the AST routine is not called, the event flag is not set, and the I/O status block is not filled in. |

iosb

| OpenVMS usage: | io_status_block |
|----------------|---------------------|
| type: | quadword (unsigned) |
| access: | write only |
| mechanism: | by reference |

I/O status block in which the completion status of the service is returned as a condition value. See the Condition Values Returned section.

The following diagram shows the structure of the I/O status block:

| 31 | 15 0 |
|--------------------|-----------------|
| Reserved by Compaq | Condition Value |
| Reserved by Compaq | |

VM-0458A-AI

astadr

| OpenVMS usage: | ast_procedure |
|----------------|------------------------------|
| type: | procedure value |
| access: | call without stack unwinding |
| mechanism: | by reference |

AST routine that is executed when the service completes. The **astadr** argument is the address of this routine. This routine is executed in the access mode of the caller.

astprm

| OpenVMS usage: | user_arg |
|----------------|---------------------|
| type: | longword (unsigned) |
| access: | read only |
| mechanism: | by value |

AST parameter that is passed to the AST routine specified by the **astadr** argument.

tid OpenVMS usage: transaction_id type: octaword (unsigned) access: write only mechanism: by reference

Address of an octaword in which the service returns the identifier of the new transaction.

timout

| OpenVMS usage: | date_time |
|----------------|---------------------|
| type: | quadword (unsigned) |
| access: | read only |
| mechanism: | by reference |

Timeout for the new transaction. This is the time at which the DECdtm transaction manager is to abort the transaction if the transaction has not already committed.

The time value is a binary number, in units of 100 nanoseconds.

A positive time value specifies an offset from the system base time. The system base time is 00:00 hours November 17, 1858.

A negative time value specifies an offset from the current time to some time in the future.

The transaction is aborted at the next timer interval if you specify either a zero time value or any time in the past.

If this argument is omitted, the new transaction has no timeout.

acmode

| OpenVMS usage: | access_mode |
|----------------|---------------------|
| type: | longword (unsigned) |
| access: | read only |
| mechanism: | by value |

The least privileged access mode that the calling process must be in to end the transaction by calling \$END_TRANS. Note that the calling process can end the transaction by calling \$ABORT_TRANS from any access mode.

The access mode that the calling process must be in to end the transaction by calling \$END_TRANS is whichever is the least privileged of the following:

- The access mode of the caller
- The access mode specified by the **acmode** argument

If the **acmode** argument is omitted, it defaults to the access mode of the caller.

Description

The Start Transaction service starts a new transaction that is to be coordinated by the DECdtm distributed transaction manager.

\$START_TRANS creates a unique transaction identifier for the new transaction. The same identifier can never be created by any other call to \$START_TRANS on any node. Each process can have a default transaction. This is the transaction that is assumed when the process:

- Invokes resource manager operations without specifying a transaction identifier, for resource managers such as RMS Journaling that support default transactions
- Calls \$END_TRANS or \$ABORT_TRANS without specifying a tid argument

By default, the new transaction becomes the default transaction of the calling process. If you want to start a new transaction and the calling process already has a default transaction, set the DDTM\$M_NONDEFAULT flag.

Required Access or Privileges

None

Required Quotas ASTLM, BYTLM

Related Services

```
$ABORT_TRANS, $ABORT_TRANSW, $END_TRANS, $END_TRANSW, $START_TRANSW
```

Condition Values Returned

| If this was returned in R0, the request was successfully queued. If it was returned in the I/O status block, the service completed successfully. |
|---|
| The service completed successfully and synchronously (returned only if the DDTM\$M_SYNC flag is set). |
| An argument was not accessible by the caller. |
| An attempt was made to start a default transaction (the DDTM\$M_NONDEFAULT flag was clear) when the calling process already had a default transaction. |
| Either the DDTM\$M_NONDEFAULT flag was set and the tid argument was omitted, or the options flags were invalid. |
| The DDTM\$M_NONDEFAULT flag was clear and a call to change the default transaction of the calling process was in progress. |
| The process AST limit (ASTLM) was exceeded. |
| The job buffered I/O byte limit quota (BYTLM) was exceeded. |
| The event flag number was invalid. |
| Not enough arguments were supplied. |
| There was insufficient system dynamic memory for the operation. |
| The local node did not have a transaction log. |
| |

System Service Descriptions \$START_TRANS

| SS\$_TPDISABLED | The TP_SERVER process was not running on the local node. |
|------------------|---|
| SS\$_WRONGACMODE | The DDTM\$M_PROCESS flag was set and the caller was in user mode. |

\$START_TRANSW Start Transaction and Wait

Starts a new transaction.

\$START_TRANSW always waits for the request to complete before returning to the caller. Other than this, it is identical to \$START_TRANS.

Format

SYS\$START_TRANSW [efn] ,[flags] ,iosb [,[astadr] ,[astprm] ,[tid] ,[timout] ,[acmode]]

C Prototype

int sys\$start_transw (unsigned int efn, unsigned int flags, struct _iosb *iosb,...);

\$STOP_ALIGN_FAULT_REPORT (Alpha Only) Stop Alignment Fault Reporting

On Alpha systems, disables user image alignment fault reporting.

Format

SYS\$STOP_ALIGN_FAULT_REPORT

C Prototype

int sys\$stop_align_fault_report (void);

Arguments

None.

Description

The Stop Alignment Fault Reporting service disables user image alignment fault reporting.

The service returns SS\$_AFR_NOT_ENABLED if user image alignment fault reporting is not enabled; otherwise, it returns success.

Required Access or Privileges

None

Required Quota

None

Related Services

\$GET_ALIGN_FAULT_DATA, \$GET_SYS_ALIGN_FAULT_DATA, \$INIT_SYS_ ALIGN_FAULT_REPORT, \$PERM_DIS_ALIGN_FAULT_REPORT, \$PERM_ REPORT_ALIGN_FAULT, \$START_ALIGN_FAULT_REPORT, \$STOP_SYS_ ALIGN_FAULT_REPORT

| SS\$_NORMAL | The service completed successfully. |
|----------------------|---|
| SS\$_AFR_NOT_ENABLED | The \$START_ALIGN_FAULT_REPORT service has not been called. |

\$STOP_SYS_ALIGN_FAULT_REPORT (Alpha Only) Stop System Alignment Fault Reporting

On Alpha systems, disables systemwide alignment fault reporting.

Format

SYS\$STOP_SYS_ALIGN_FAULT_REPORT

C Prototype

int sys\$stop_sys_align_fault_report (void);

Arguments

None.

Description

The Stop System Alignment Fault Reporting service disables systemwide alignment fault reporting.

The service returns SS\$_AFR_NOT_ENABLED if systemwide alignment fault reporting is not enabled; otherwise, it returns success.

Required Access or Privileges

CMKRNL privilege is required.

Required Quota None

none

Related Services

\$GET_ALIGN_FAULT_DATA, \$GET_SYS_ALIGN_FAULT_DATA, \$INIT_SYS_ ALIGN_FAULT_REPORT, \$PERM_DIS_ALIGN_FAULT_REPORT, \$PERM_ REPORT_ALIGN_FAULT, \$START_ALIGN_FAULT_REPORT

| SS\$_NORMAL | The service completed successfully. |
|----------------------|--|
| SS\$_NOPRIV | The caller lacks sufficient privilege. |
| SS\$_AFR_NOT_ENABLED | The \$START_ALIGN_FAULT_REPORT service |
| | has not been called. |

\$SUBSYSTEM Subsystem

Saves or restores the process image rights for the current protected subsystem.

Format

SYS\$SUBSYSTEM enbflg

C Prototype

int sys\$subsystem (unsigned int enbflg);

Argument

| enbflg | |
|----------------|---------------------|
| OpenVMS usage: | boolean |
| type: | longword (unsigned) |
| access: | read only |
| mechanism: | by value |

Value specifying whether the protected subsystem identifiers are to be saved or restored. If the **enbfig** argument is set to 0, the active subsystem is saved. If it is set to 1, the subsystem is restored.

Description

A protected subsystem image is a main image that has in its access control list a special type of ACE that names a set of identifiers and their attributes. Whenever the operating system activates a main image that has protected subsystem identifiers associated with it, these identifiers are automatically granted to the process for the duration of the image.

In essence, a protected subsystem provides the same behavior as if the image had been installed with the identifiers. Subsystem identifiers are sometimes referred to as image rights, in contrast to process rights and system rights.

The Subsystem service provides an easy way for a protected subsystem image to dynamically save and restore its subsystem identifiers. A protected subsystem might choose to turn off its subsystem identifiers at certain times to temporarily revoke the user's access to the objects comprising the protected subsystem. For example, DCL uses the \$SUBSYSTEM service to temporarily remove any image identifiers from the process during Ctrl/Y interrupt processing.

The image rights are saved in the process control region and automatically deleted on image rundown (\$RMSRUNDWN).

For more information about protected subsystems, refer to the *OpenVMS Guide* to System Security.

Required Access or Privileges None Required Quota None

Related Services None

System Service Descriptions \$SUBSYSTEM

| SS\$_WASCLR | The service completed successfully; protected subsystem had no identifiers associated with it. |
|-------------|--|
| SS\$_WASSET | The service completed successfully; protected subsystem had identifiers associated with it. |

\$SUSPND Suspend Process

Allows a process to suspend itself or another process.

Format

SYS\$SUSPND [pidadr],[prcnam],[flags]

C Prototype

int sys\$suspnd (unsigned int *pidadr, void *prcnam, unsigned int flags);

Arguments

| pidadr | |
|----------------|---------------------|
| OpenVMS usage: | process_id |
| type: | longword (unsigned) |
| access: | modify |
| mechanism: | by reference |

Process identification (PID) of the process to be suspended. The **pidadr** argument is the address of the longword PID.

The **pidadr** argument can refer to a process running on the local node or a process running on another node in the OpenVMS Cluster system.

You must specify the **pidadr** argument to suspend a process whose UIC group number is different from that of the calling process.

prcnam

| OpenVMS usage: | process_name |
|----------------|--|
| type: | character-coded text string |
| access: | read only |
| mechanism: | by descriptor-fixed-length string descriptor |

Name of the process to be suspended. The **prcnam** argument is the address of a character string descriptor pointing to the process name. A process running on the local node can be identified with a 1- to 15-character string.

To identify a process on a particular node on a cluster, specify the full process name, which includes the node name as well as the process name. The full process name can contain up to 23 characters.

A process name is implicitly qualified by its UIC group number. Because of this, you can use the **prcnam** argument only to suspend processes in the same UIC group as the calling process.

To suspend processes in other groups, you must specify the **pidadr** argument.

| flags | |
|----------------|---------------------|
| OpenVMS usage: | mask_longword |
| type: | longword (unsigned) |
| access: | read only |
| mechanism: | by value |

Longword of bit flags specifying options for the suspend operation. Currently, only bit 0 is used for the **flags** argument. When bit 0 is set, the process is suspended at kernel mode and ASTs are not deliverable to the process.

To request a kernel mode suspend, the caller must be in either kernel mode or executive mode. The default (bit 0 is clear) is to suspend the process at supervisor mode, where executive or kernel mode ASTs can be delivered to the process. If executive or kernel mode ASTs have been delivered to a process suspended at supervisor mode, that process will return to its suspended state after the AST routine executes.

Description

The Suspend Process service allows a process to suspend itself or another process.

A suspended process can receive executive or kernel mode ASTs, unless it is suspended at kernel mode. If a process is suspended at kernel mode, the process cannot receive any ASTs or otherwise be executed until another process resumes or deletes it. If you specify neither the **pidadr** nor the **prcnam** argument, the caller process is suspended.

If the longword value at address **pidadr** is 0, the PID of the target process is returned.

The \$SUSPND service requires system dynamic memory.

The \$SUSPND service completes successfully if the target process is already suspended.

Unless it has pages locked in the balance set, a suspended process can be removed from the balance set to allow other processes to execute.

Note that a kernel mode suspend request can override a supervisor mode suspend state, but a supervisor suspend request cannot override a kernel mode suspend state.

The Resume Process (\$RESUME) service allows a suspended process to continue. If one or more resume requests are issued for a process that is not suspended, a subsequent suspend request completes immediately; that is, the process is not suspended. No count is maintained of outstanding resume requests.

Required Access or Privileges

Depending on the operation, the calling process might need one of the following privileges to use \$SUSPND:

- GROUP privilege to suspend another process in the same group, unless the process to be suspended has the same UIC as the calling process
- WORLD privilege to suspend any other process in the system

Required Quota

None

Related Services

\$CANEXH, \$CREPRC, \$DCLEXH, \$DELPRC, \$EXIT, \$FORCEX, \$GETJPI, \$GETJPIW, \$HIBER, \$PROCESS_SCAN, \$RESUME, \$SETPRI, \$SETPRN, \$SETPRV, \$SETRWM, \$WAKE

| SS\$_NORMAL | The service completed successfully. |
|----------------------------|--|
| SS\$_ACCVIO | The process name string or string descriptor cannot be read by the caller, or the process identification cannot be written by the caller. |
| SS\$_INCOMPAT | The remote node is running an incompatible version of the operating system. |
| SS\$_INSFMEM | The system dynamic memory is insufficient for completing the service. |
| SS\$_IVLOGNAM | The specified process name has a length of 0 or has more than 15 characters. |
| SS\$_NONEXPR | The specified process does not exist, or an invalid process identification was specified. |
| SS\$_NOPRIV | The target process was not created by the caller and the calling process does not have GROUP or WORLD privilege, or flag bit 0 was set from outer mode. |
| SS\$_NOSUCHNODE | The process name refers to a node that is not currently recognized as part of the OpenVMS Cluster system. |
| SS\$_NOSUSPEND | The process was previously marked as not suspendable by the PCB\$V_NOSUSPEND flag. |
| SS\$_REMRSRC | The remote node has insufficient resources to respond to the request. (Bring this error to the attention of your system manager.) |
| SS\$_UNREACHABLE | The remote node is a member of the cluster but is not accepting requests. (This is normal for a brief period early in the system boot process.) |
| SS\$_WAIT_CALLERS_ MODE | Bit 1 was used in the flags argument. |

\$SYNCH Synchronize

Checks the completion status of a system service that completes asynchronously. On Alpha systems, this service accepts 64-bit addresses.

Format

SYS\$SYNCH [efn],[iosb]

C Prototype

int sys\$synch (unsigned int efn, struct _iosb *iosb);

Arguments

| efn | |
|----------------|---------------------|
| OpenVMS usage: | ef_number |
| type: | longword (unsigned) |
| access: | read only |
| mechanism: | by value |

Number of the event flag specified in the call to the system service whose completion status is to be checked by \$SYNCH. The **efn** argument is a longword containing this number; however, \$SYNCH uses only the low-order byte.

iosb

| OpenVMS usage: | io_status_block |
|----------------|------------------------------------|
| type: | quadword (unsigned) |
| access: | read only |
| mechanism: | by 32- or 64-bit reference (Alpha) |
| | by 32-bit reference (VAX) |

I/O status block specified in the call to the system service whose completion status is to be checked by \$SYNCH. The **iosb** argument is the address of this quadword I/O status block.

Description

The Synchronize service checks the completion status of a system service that completes asynchronously. The service whose completion status is to be checked must have been called with the **efn** and **iosb** arguments specified, because the \$SYNCH service uses the event flag and I/O status block of the service to be checked.

This service performs a true test for the completion of an asynchronous service, such as \$GETJPI. \$SYNCH operates in the following way:

- 1. When called, \$SYNCH waits (by calling \$WAITFR) for the event flag to be set.
- 2. When the event flag is set, \$SYNCH checks to see whether the I/O status block is nonzero. If it is nonzero, then the asynchronous service has completed, and \$SYNCH returns to the caller.

3. If the I/O status block is the value 0, then the asynchronous service has not yet completed and the event flag was set by the completion of an event not associated with the completion of \$GETJPI. In this case, \$SYNCH clears the event flag (by calling \$CLREF) and waits again (by calling \$WAITFR) for the event flag to be set, repeating this cycle until the I/O status block is nonzero.

The \$SYNCH service always sets the specified event flag when it returns to the caller. This ensures that different program segments can use the same event flag without conflicting. For example, assume that calls to \$GETJPI and \$GETSYI both specify the same event flag and that \$SYNCH is called to check for the completion of \$GETJPI. If \$GETSYI sets the event flag, \$SYNCH clears the flag and waits for \$GETJPI to set it. When \$GETJPI sets the flag, \$SYNCH returns to the caller and sets the event flag. In this way, the flag set by \$GETSYI is not lost, and another call to \$SYNCH will show the completion of \$GETSYI.

The \$SYNCH service is useful when a program calls an asynchronous service but must perform some other work before testing for the completion of the asynchronous service. In this case, the program should call \$SYNCH at that point when it must know that the service has completed and when it is willing to wait for the service to actually complete.

When a program calls an asynchronous service (for example, \$QIO) and actually waits in line (by calling \$WAITFR) for its completion without performing any other work, you could improve that program by calling the synchronous form of that service (for example, \$QIOW). The synchronous services such as \$QIOW execute code that checks for the true completion status in the same way that \$SYNCH does.

Required Access or Privileges None

Required Quota None

| SS\$_NORMAL | The service completed successfully. The asynchronous service has completed, and the I/O status block contains the condition value describing the completion status of the asynchronous service. |
|--------------|---|
| SS\$_ACCVIO | The I/O status block cannot be read by the caller. |
| SS\$_ILLEFC | An illegal event flag was specified. |
| SS\$_UNASEFC | The process is not associated with the cluster containing the specified event flag. |

\$TIMCON Time Converter

Converts 128-bit Coordinated Universal Time (UTC) format to 64-bit system format or 64-bit system format to 128-bit UTC format based on the value of the convert flag.

On Alpha systems, this service accepts 64-bit addresses.

Format

SYS\$TIMCON [smnadr],[utcadr],cvtflg

C Prototype

int sys\$timcon (struct _generic_64 *smnadr, unsigned int *utcadr [4], unsigned long int cvtflg);

Arguments

| smnadr | |
|----------------|------------------------------------|
| OpenVMS usage: | date_time |
| type: | quadword (unsigned) |
| access: | read/write |
| mechanism: | by 32- or 64-bit reference (Alpha) |
| | by 32-bit reference (VAX) |

The 64-bit system format value that \$TIMCON will use in the conversion. The **smnadr** argument will be read from or written to based on the value of the **cvtflg** argument. The **smnadr** is required when converting UTC time to 64-bit system format.

utcadr

| OpenVMS usage: | coordinated universal time |
|----------------|------------------------------------|
| type: | utc_date_time |
| access: | read/write |
| mechanism: | by 32- or 64-bit reference (Alpha) |
| | by 32-bit reference (VAX) |

UTC time value that \$TIMCON will use in the conversion. The **utcadr** argument will be read from or written to based on the value of the **cvtflg** argument. The **utcadr** argument is required when converting 64-bit system format to UTC time.

cvtflg

| OpenVMS usage: | conversion flag |
|----------------|---------------------|
| type: | longword (unsigned) |
| access: | read only |
| mechanism: | by value |

A longword indicating the direction of the conversion. If the **cvtflg** value is 0, UTC time is converted to 64-bit system value. If the **cvtflg** value is 1, 64-bit system format is converted to UTC time.

Description

The Time Converter service converts 64-bit system format time to UTC format, and vice versa.

When converting a 64-bit system format time to 128-bit UTC format time, the time zone of the local system is used.

When converting a 128-bit UTC format time to a 64-bit system time, the time zone differential factor encoded in the 128-bit buffer is used.

| SS\$_NORMAL | The service completed successfully. |
|--------------|--|
| SS\$_INVTIME | The input time cannot be converted because its value is out of the legal range or is a delta time, or the UTC is of an illegal format. |

\$TRNLNM Translate Logical Name

Returns information about a logical name.

On Alpha systems, this service accepts 64-bit addresses.

Format

SYS\$TRNLNM [attr], tabnam, lognam, [acmode], [itmlst]

C Prototype

int sys\$trnInm (unsigned int *attr, void *tabnam, void *lognam, unsigned char *acmode, void *itmlst);

Arguments

| a | t | tr | • | |
|---|---|----|---|--|
| u | | | | |

| OpenVMS usage: | mask_longword |
|----------------|------------------------------------|
| type: | longword (unsigned) |
| access: | read only |
| mechanism: | by 32- or 64-bit reference (Alpha) |
| | by 32-bit reference (VAX) |

Attributes controlling the search for the logical name. The **attr** argument is the 32-bit address (on VAX systems) or the 32- or 64-bit address (on Alpha systems) of a longword bit mask specifying these attributes.

Each bit in the longword corresponds to an attribute and has a symbolic name. The \$LNMDEF macro defines these symbolic names. To specify an attribute, use its symbolic name or set its corresponding bit. All undefined bits in the longword have the value 0.

If you do not specify this argument or specify it as the value 0 (no bits set), the following attribute is not used:

| Attribute | Description |
|--------------------|---|
| LNM\$M_CASE_BLIND | If set, \$TRNLNM does not distinguish between uppercase and lowercase letters in the logical name to be translated. |
| LNM\$M_INTERLOCKED | If set, \$TRNLNM does not translate the current logical name until any clusterwide logical name modifications in progress are completed. This attribute is not set by default. If your application requires translation using the most recent definition of a clusterwide logical name, use this attribute to ensure that the translation is stalled until all pending modifications have been made. |

tabnam

| OpenVMS usage: | logical_name |
|----------------|-----------------------------|
| type: | character-coded text string |
| access: | read only |

| mechanism: | by 32- or 64-bit descriptor–fixed-length string descriptor |
|------------|--|
| | (Alpha) |
| | by 32-bit descriptor-fixed-length string descriptor (VAX) |

Name of the logical name table or the name of a searchlist logical name that translates the name of one or more tables in which to search for the specified logical name. The **tabnam** argument is the 32-bit address (on VAX systems) or the 32- or 64-bit address (on Alpha systems) of a descriptor pointing to this name. This argument is required.

The name must be entered in uppercase letters. (This requirement differs from the \$CRELNT system service, which automatically changes **tabnam** to uppercase.)

If the table name is not the name of a logical name table, it is assumed to be a logical name and is translated iteratively until either the name of a logical name table is found or the number of translations allowed by the system have been performed. If the table name translates to a list of logical name tables, the tables are searched in the specified order.

lognam

| OpenVMS usage: | logical_name |
|----------------|--|
| type: | character-coded text string |
| access: | read only |
| mechanism: | by 32- or 64-bit descriptor-fixed-length string descriptor |
| | (Alpha) |
| | by 32-bit descriptor-fixed-length string descriptor (VAX) |

Logical name about which information is to be returned. The **lognam** argument is the 32-bit address (on VAX systems) or the 32- or 64-bit address (on Alpha systems) of a descriptor pointing to the logical name string. This argument is required.

acmode

| OpenVMS usage: | access_mode |
|----------------|------------------------------------|
| type: | byte (unsigned) |
| access: | read only |
| mechanism: | by 32- or 64-bit reference (Alpha) |
| | by 32-bit reference (VAX) |

Access mode to be used in the translation. The **acmode** argument is the 32-bit address (on VAX systems) or the 32- or 64-bit address (on Alpha systems) of a byte specifying the access mode. The \$PSLDEF macro defines symbolic names for the four access modes.

When you specify the **acmode** argument, \$TRNLNM ignores all names (both logical names and table names) at access modes less privileged than the specified access mode. The specified access mode is not checked against that of the caller.

If you do not specify **acmode**, \$TRNLNM performs the translation without regard to access mode; however, the translation process proceeds from the outermost to the innermost access modes. Thus, if two logical names with the same name but at different access modes exist in the same table, \$TRNLNM translates the name with the outermost access mode.

| itmlst | |
|----------------|--|
| OpenVMS usage: | 32-bit item_list_3 or 64-bit item_list_64b |
| type: | longword (unsigned) for 32-bit; quadword (unsigned) for 64-bit |
| access: | read only |
| mechanism: | by 32- or 64-bit reference (Alpha) |
| | by 32-bit reference (VAX) |

Item list describing the information that \$TRNLNM is to return. The **itmlst** argument is the 32-bit address (on VAX systems) or the 32- or 64-bit address (on Alpha systems) of a list of item descriptors, each of which specifies or controls an item of information to be returned. An item list in 32-bit format is terminated by a longword of 0; an item list in 64-bit format is terminated by a quadword of 0. All items in an item list must be of the same format—either 32-bit or 64-bit.

The following diagram depicts the 32-bit format of a single item descriptor:

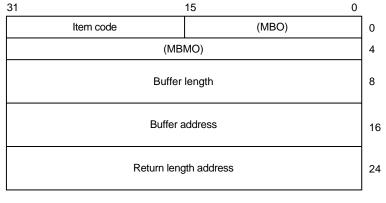
| 15 0 | |
|-----------------------|--|
| Buffer length | |
| Buffer address | |
| Return length address | |
| | |

ZK-5186A-GE

The following table defines the item descriptor fields for 32-bit item list entries:

| Descriptor Field | Definition |
|-----------------------|--|
| Buffer length | A word specifying the number of bytes in the buffer pointed to by the buffer address field. |
| Item code | A word containing a symbolic code describing the nature of the information currently in the buffer, to be returned in the buffer, or to be returned by the buffer pointed to by the buffer address field. |
| Buffer address | A longword containing the 32-bit address of the buffer that specifies or receives the information. |
| Return length address | A longword containing the 32-bit address of a word specifying the actual length (in bytes) of the information returned by \$TRNLNM in the buffer pointed to by the buffer address field. |

The following diagram depicts the 64-bit format of a single item descriptor:





The following table defines the item descriptor fields for 64-bit item list entries:

| Descriptor Field | Definition |
|-----------------------|--|
| MBO | The field must contain a 1. The MBO and MBMO fields are used to distinguish 32-bit and 64-bit item list entries. |
| Item code | A word containing a symbolic code describing the nature of the information currently in the buffer, to be returned in the buffer, or to be returned by the buffer pointed to by the buffer address field. |
| MBMO | The field must contain a –1. The MBMO and MBO fields are used to distinguish 32-bit and 64-bit item list entries. |
| Buffer address | A quadword containing the 64-bit address of the buffer that specifies or receives the information. |
| Return length address | A quadword containing the 64-bit address of a word specifying the actual length (in bytes) of the information returned by \$TRNLNM in the buffer pointed to by the buffer address field. |

Item Codes

LNM\$_ACMODE

Returns the access mode that was associated with the logical name at the time of its creation. The buffer address field in the item descriptor is the address of a byte in which \$TRNLNM writes the access mode.

LNM\$_ATTRIBUTES

Returns the attributes of the logical name and the equivalence name associated with the current LNM\$_INDEX value.

The buffer address field of the item descriptor points to a longword bit mask wherein each bit corresponds to an attribute. The \$TRNLNM service sets the corresponding bit for each attribute possessed by either the logical name or the equivalence name.

| Attribute | Description |
|------------------------|--|
| LNM\$M_CONCEALED | If \$TRNLNM sets this bit, the equivalence name at the current index value for the logical name is a concealed logical name, as interpreted by OpenVMS RMS. |
| LNM\$M_CONFINE | If \$TRNLNM sets this bit, the logical name is not copied from a process to any of its spawned subprocesses. The DCL command SPAWN creates subprocesses. |
| LNM\$M_CRELOG | If \$TRNLNM sets this bit, the logical name was created using the \$CRELOG system service. |
| LNM\$M_EXISTS | If \$TRNLNM sets this bit, an equivalence name with the specified index does exist. |
| LNM\$M_NO_ALIAS | If \$TRNLNM sets this bit, the name of the logical name cannot be given to another logical name defined in the same table at an outer access mode. |
| LNM\$M_TABLE | If \$TRNLNM sets this bit, the logical name is the name of a logical name table. |
| LNM\$M_ CLUSTERWIDE | If \$TRNLNM sets this bit, the logical name is in a clusterwide table. |
| LNM\$M_TERMINAL | If \$TRNLNM sets this bit, the equivalence name for the logical name cannot be subjected to further (recursive) logical name translation. |

The \$LNMDEF macro defines the following symbolic names for these attributes:

LNM\$_CHAIN

Processes another item list immediately following the current item list. The LNM\$_CHAIN item code must be the last one in the current item list. The buffer address field of the item descriptor points to the next item list.

You can chain together 32-bit and 64-bit item lists.

LNM\$_INDEX

Searches for an equivalence name that has the specified index value. The buffer address field of the item descriptor points to a longword containing a user-specified integer in the range 0 to 127.

If you do not specify this item code, the implied value of LNM\$_INDEX is 0 and \$TRNLNM returns information about the equivalence name at index 0.

Because a logical name can have more than one equivalence name and each equivalence name is identified by an index value, you should specify the LNM\$_INDEX item code first in the item list, before specifying LNM\$_STRING, LNM\$_LENGTH, or LNM\$_ATTRIBUTES. These item codes return information about the equivalence name identified by the current index value, LNM\$_INDEX.

LNM\$_LENGTH

Returns the length of the equivalence name string corresponding to the current LNM\$_INDEX value. The buffer address field in the item descriptor is the address of the longword in which \$TRNLNM writes this length.

If an equivalence name does not exist at the current LNM\$_INDEX value, \$TRNLNM returns the value 0 to the longword pointed to by the return length field of the item descriptor.

LNM\$_MAX_INDEX

Each equivalence name for the logical name has an index associated with it. When you specify LNM\$_MAX_INDEX, \$TRNLNM returns a value equal to the largest equivalence name index. The buffer address field in the item descriptor is the address of a longword in which \$TRNLNM writes this value. If the logical name exists but has no equivalence name (and, therefore, no index value), \$TRNLNM returns a value of -1.

LNM\$_STRING

Returns the equivalence name string corresponding to the current LNM\$_INDEX value. The buffer address field of the item descriptor points to a buffer containing this string. The return length address field of the item descriptor contains an address of a word that contains the length of this string in bytes. The maximum length of the equivalence name string is 255 characters.

If an equivalence name does not exist at the current LNM\$_INDEX value, \$TRNLNM returns the value 0 in the return length address field of the item descriptor.

LNM\$_TABLE

Returns the name of the table containing the logical name being translated. The buffer address field of the item descriptor points to the buffer in which \$TRNLNM returns this name. The return length address field of the item descriptor specifies the address of a word in which \$TRNLNM writes the size of the table name. The maximum length of the table name is 31 characters.

Description

The Translate Logical Name service returns information about a logical name. You need read access to a shareable logical name table to translate a logical name located in that shareable logical name table.

For conventions regarding logical names for process-permanent files, refer to the chapter "Logical Name Services" in the *OpenVMS Programming Concepts Manual*.

Required Access or Privileges

Read access is required.

Required Quota

None

Related Services

\$ADJSTK, \$ADJWSL, \$CRELNM, \$CRELNT, \$CRETVA, \$CRMPSC, \$DELLNM, \$DELTVA, \$DGBLSC, \$EXPREG, \$LCKPAG, \$LKWSET, \$MGBLSC, \$PURGWS, \$SETPRT, \$SETSTK, \$SETSWM, \$ULWSET, \$UPDSEC, \$UPDSECW

| SS\$_NORMAL | The service completed successfully. An equivalence name for the logical name has been found. |
|------------------|---|
| SS\$_ACCVIO | The service cannot access the location or locations specified by one or more arguments. |
| SS\$_BADPARAM | One or more arguments have an invalid value, or a logical name table name or logical name was not specified. Or, an item list containing both 32-bit and 64-bit item list entries was found. |
| SS\$_BUFFEROVF | The service completed successfully. The buffer length field in an item descriptor specified an insufficient value, so the buffer was not large enough to hold the requested data. |
| SS\$_IVLOGNAM | The tabnam argument or lognam argument specifies a string whose length is not in the required range of 1 through 255 characters. |
| SS\$_IVLOGTAB | The tabnam argument does not specify a logical name table. |
| SS\$_NOLOGNAM | The logical name was not found in the specified logical name table or tables. |
| SS\$_NOPRIV | The caller lacks the necessary privilege to access the specified name. |
| SS\$_TOOMANYLNAM | Logical name translation of the table name exceeded the allowable depth (10 translations). |

\$TSTCLUEVT Test Cluster Event

Simulates the occurrence of a cluster configuration event to test the functionality of the notification AST.

Format

SYS\$TSTCLUEVT [handle],[acmode],[event]

C Prototype

int sys\$tstcluevt (unsigned int *handle, unsigned int acmode, unsigned int event);

Arguments

| handle | |
|----------------|---------------------|
| OpenVMS usage: | identifier |
| type: | quadword (unsigned) |
| access: | read only |
| mechanism: | by reference |

Identification of the asynchronous system trap (AST) to be tested. The **handle** argument uniquely identifies the request and is returned when the \$SETCLUEVT service is called.

acmode

| OpenVMS usage: | access_mode |
|----------------|---------------------|
| type: | longword (unsigned) |
| access: | read only |
| mechanism: | by value |

Access mode for which a configuration event AST is to be triggered. The **acmode** argument is a longword containing the access mode.

Each access mode has a symbolic name. The **\$PSLDEF** macro defines the following symbols for the four access modes:

| Symbol | Access Mode |
|---------------|-------------|
| PSL\$C_KERNEL | Kernel |
| PSL\$C_EXEC | Executive |
| PSL\$C_SUPER | Supervisor |
| PSL\$C_USER | User |

event

| OpenVMS usage: | event_code |
|----------------|---------------------|
| type: | longword (unsigned) |
| access: | read only |
| mechanism: | by value |

Event code indicating the type of configuration for which an AST is to be triggered.

System Service Descriptions \$TSTCLUEVT

Each event type has a symbolic name. The \$CLUEVTDEF macro defines the following symbolic names:

| Symbolic Name | Description |
|------------------|--|
| CLUEVT\$C_ADD | One or more OpenVMS nodes have been added to the OpenVMS Cluster system. |
| CLUEVT\$C_REMOVE | One or more OpenVMS nodes have been removed from the OpenVMS Cluster system. |

Description

The Test Cluster Event service simulates the occurrence of a cluster configuration event to test the functionality of the notification ASTs. The service allows an application to test itself and must be issued from within the same process as the application being tested. \$TSTCLUEVT does not affect other processes in the cluster.

The service will allow one specific AST to be fired via the **handle** argument, or all ASTs for a specific configuration event via the **event** argument. Specifying both the **event** and the **handle** arguments will return an error.

If the **handle** argument is specified, the value of the **acmode** argument must not be greater than the access mode of the caller and must match the mode specified when the \$SETCLUEVT service was called.

If the **event** argument is specified, those ASTs that match the value specified in the **acmode** argument, or that match the caller's mode, will be triggered.

Required Access or Privileges

None

Required Quota

None

Related Services \$CLRCLUEVT, \$SETCLUEVT

| SS\$_NORMAL | The service completed successfully. |
|----------------|--|
| SS\$_BADPARAM | There is an unsatisfactory combination of event and handle parameters, or the event was specified incorrectly. |
| SS\$_NOSUCHOBJ | No request was found that matches the description supplied. |

\$ULKPAG Unlock Pages from Memory

Unlocks pages that were previously locked in memory by the Lock Pages in Memory (\$LCKPAG) service. Locked pages are automatically unlocked and deleted at image exit.

Format

SYS\$ULKPAG inadr ,[retadr] ,[acmode]

C Prototype

int sys\$ulkpag (struct _va_range *inadr, struct _va_range *retadr, unsigned int acmode);

Arguments

inadr

| OpenVMS usage: | address_range |
|----------------|---------------------|
| type: | longword (unsigned) |
| access: | read only |
| mechanism: | by reference |

Starting and ending virtual addresses of the pages to be unlocked. The **inadr** argument is the address of a 2-longword array containing, in order, the starting and ending process virtual addresses.

Only the virtual page number portion of each virtual address is used; the loworder byte-within-page bits are ignored. If the starting and ending virtual addresses are the same, a single page is unlocked.

If more than one page is being unlocked and you need to determine specifically which pages had been previously unlocked, you should unlock the pages one at a time, that is, one page per call to \$ULKPAG. The condition value returned by \$ULKPAG indicates whether the page was previously unlocked.

retadr

| OpenVMS usage: | address_range |
|----------------|--|
| type: | longword (unsigned) |
| access: | write only |
| mechanism: | by reference—array reference or descriptor |

Starting and ending process virtual addresses of the pages actually unlocked by \$ULKPAG. The **retadr** argument is the address of a 2-longword array containing, in order, the starting and ending process virtual addresses.

If an error occurs while multiple pages are being unlocked, **retadr** specifies those pages that were successfully unlocked before the error occurred. If no pages were successfully unlocked, both longwords in the **retadr** array contain the value –1.

acmode

| OpenVMS usage: | access_mode |
|----------------|---------------------|
| type: | longword (unsigned) |
| access: | read only |
| mechanism: | by value |

System Service Descriptions \$ULKPAG

Access mode on behalf of which the request is being made. The **acmode** argument is a longword containing the access mode. The \$PSLDEF macro defines the symbols for the four access modes.

The most privileged access mode used is the access mode of the caller. To unlock any specified page, the resultant access mode must be equal to or more privileged than the access mode of the owner of that page.

Description

The Unlock Pages from Memory service unlocks pages that were previously locked in memory by the Lock Pages in Memory (\$LCKPAG) service. Locked pages are automatically unlocked and deleted at image exit.

On Alpha systems, if you are attempting to unlock executable code, you should issue multiple \$ULKPAG calls: one to unlock the code pages and others to unlock the linkage section references to these pages.

Required Access or Privileges

To call the \$ULKPAG service, a process must have PSWAPM privilege.

Required Quota None

Related Services

For more information, refer to the chapter on memory management in the *OpenVMS Programming Concepts Manual*.

| SS\$_WASCLR | The service completed successfully. At least one of the specified pages was previously unlocked. |
|-------------|--|
| SS\$_WASSET | The service completed successfully. All of the specified pages were previously locked. |
| SS\$_ACCVIO | The input array cannot be read by the caller; the output array cannot be written by the caller; or a page in the specified range is inaccessible or does not exist. |

\$ULKPAG_64 (Alpha Only) Unlock Pages from Memory

On Alpha systems, unlocks pages that were previously locked in memory by the Lock Pages in Memory (\$LCKPAG_64) service.

This service accepts 64-bit addresses.

Format

SYS\$ULKPAG_64 start_va_64 , length_64 , acmode , return_va_64 , return_length_64

C Prototype

int sys\$ulkpag_64 (void *start_va_64, unsigned __int64 length_64, unsigned int acmode, void *(*(return_va_64)), unsigned __int64 *return_length_64);

Arguments

start_va_64OpenVMS usage:addresstype:quadword addressaccess:read onlymechanism:by value

The starting virtual address of the pages to be unlocked. The specified virtual address will be rounded down to a CPU-specific page boundary.

length_64

OpenVMS usage:byte counttype:quadword (unsigned)access:read onlymechanism:by value

Length of the virtual address space to be unlocked. The specified length will be rounded up to a CPU-specific page boundary so that it includes all CPU-specific pages in the requested range.

acmode

| OpenVMS usage: | access_mode |
|----------------|---------------------|
| type: | longword (unsigned) |
| access: | read only |
| mechanism: | by value |

Access mode on behalf of which the request is being made. The **acmode** argument is a longword containing the access mode.

The \$PSLDEF macro in STARLET.MLB and the file PSLDEF.H in SYS\$STARLET_C.TLB define the following symbols and their values for the four access modes:

| Value | Symbolic Name | Access Mode | |
|-------|---------------|-------------|--|
| 0 | PSL\$C_KERNEL | Kernel | |
| 1 | PSL\$C_EXEC | Executive | |
| 2 | PSL\$C_SUPER | Supervisor | |
| 3 | PSL\$C_USER | User | |

The most privileged access mode used is the access mode of the caller. To unlock any specified page, the resultant access mode must be equal to or more privileged than the access mode of the owner of that page.

return_va_64

| OpenVMS usage: | address |
|----------------|----------------------------|
| type: | quadword address |
| access: | write only |
| mechanism: | by 32- or 64-bit reference |

The lowest process virtual address of the unlocked virtual address range. The **return_va_64** argument is the 32- or 64-bit virtual address of a naturally aligned quadword into which the service returns the virtual address.

return_length_64

| OpenVMS usage: | byte count |
|----------------|----------------------------|
| type: | quadword (unsigned) |
| access: | write only |
| mechanism: | by 32- or 64-bit reference |

The length of the virtual address range unlocked. The **return_length_64** argument is the 32- or 64-bit virtual address of a naturally aligned quadword into which the service returns the length of the virtual address range in bytes.

Description

The Unlock Pages from Memory service unlocks pages that were previously locked in memory by the Lock Pages in Memory (\$LCKPAG_64) service.

If the condition value SS\$_ACCVIO is returned by this service, a value *cannot* be returned in the memory locations pointed to by the **return_va_64** and **return_length_64** arguments.

If a condition value other than SS\$_ACCVIO is returned, the returned address and returned length indicate the pages that were successfully unlocked before the error occurred. If no pages were unlocked, the **return_va_64** argument will contain the value -1, and a value *cannot* be returned in the memory location pointed to by the **return_length_64** argument.

Required Privileges

To call the \$ULKPAG_64 service, a process must have PSWAPM privilege.

Required Quota

None

Related Services \$LCKPAG_64, \$ULKPAG

| SS\$_WASCLR | The service completed successfully. At least one of the specified pages was previously unlocked. |
|-------------|--|
| SS\$_WASSET | The service completed successfully. All of the specified pages were previously locked in the working set. |
| SS\$_ACCVIO | The return_va_64 or return_length_64 argument cannot be written by the caller, or an attempt was made to unlock pages by a caller whose access mode is less privileged than the access mode associated with the pages. |

\$ULWSET Unlock Pages from Working Set

Unlocks pages that were previously locked in the working set by the Lock Pages in Working Set (\$LKWSET) service.

Format

SYS\$ULWSET inadr ,[retadr] ,[acmode]

C Prototype

int sys\$ulwset (struct _va_range *inadr, struct _va_range *retadr, unsigned int acmode);

Arguments

inadr

| OpenVMS usage: | address_range |
|----------------|--|
| type: | longword (unsigned) |
| access: | read only |
| mechanism: | by reference—array reference or descriptor |

Starting and ending virtual addresses of the pages to be unlocked. The **inadr** argument is the address of a 2-longword array containing, in order, the starting and ending process virtual addresses.

Only the virtual page number portion of each virtual address is used; the loworder byte-within-page bits are ignored. If the starting and ending virtual address are the same, a single page is unlocked.

If more than one page is being unlocked and you need to determine specifically which pages had been previously unlocked, you should unlock the pages one at a time, that is, one page per call to \$ULWSET. The condition value returned by \$ULWSET indicates whether the page was previously unlocked.

retadr

| OpenVMS usage: | address_range |
|----------------|--|
| type: | longword (unsigned) |
| access: | write only |
| mechanism: | by reference—array reference or descriptor |

Starting and ending process virtual addresses of the pages that were actually unlocked by \$CRMPSC. The **retadr** argument is the address of a 2-longword array containing, in order, the starting and ending process virtual addresses.

If an error occurs while multiple pages are being unlocked, **retadr** specifies those pages that were successfully unlocked before the error occurred. If no pages were successfully unlocked, both longwords in the **retadr** array contain the value –1.

acmode

| OpenVMS usage: | access_mode |
|----------------|---------------------|
| type: | longword (unsigned) |
| access: | read only |
| mechanism: | by value |

Access mode on behalf of which the request is being made. The **acmode** argument is a longword containing the access mode. The \$PSLDEF macro defines the symbols for the four access modes.

The most privileged access mode used is the access mode of the caller. To unlock any specified page, the resultant access mode must be equal to or more privileged than the access mode of the owner of that page.

Description

The Unlock Pages from Working Set service unlocks pages that were previously locked in the working set by the Lock Pages in Working Set (\$LKWSET) service. Unlocked pages become candidates for replacement within the working set of the process.

On Alpha systems, if you are attempting to unlock executable code, you should issue multiple \$ULKWSET calls: one to unlock the code pages and others to unlock the linkage section references to these pages.

Required Access or Privileges

None

Required Quota None

Related Services

\$ADJSTK, \$ADJWSL, \$CRETVA, \$CRMPSC, \$DELTVA, \$DGBLSC, \$EXPREG, \$LCKPAG, \$LKWSET, \$MGBLSC, \$PURGWS, \$SETPRT, \$SETSTK, \$SETSWM, \$ULKPAG, \$UPDSEC, \$UPDSECW

| SS\$_WASCLR | The service completed successfully. At least one of the specified pages was previously unlocked. |
|-------------|---|
| SS\$_WASSET | The service completed successfully. All of the specified pages were previously locked in the working set. |
| SS\$_ACCVIO | The inadr argument cannot be read by the caller; the retadr argument cannot be written by the caller; or a page in the specified range is inaccessible or does not exist. |
| SS\$_NOPRIV | A page in the specified range is in the system address space. |

\$ULWSET_64 (Alpha Only) Unlock Pages from Working Set

On Alpha systems, unlocks a virtual address range that was previously locked in the working set by the Lock Pages in Working Set (\$LKWSET_64) service.

This service accepts 64-bit addresses.

Format

SYS\$ULWSET_64 start_va_64 , length_64 , acmode , return_va_64 , return_length_64

C Prototype

int sys\$ulwset_64 (void *start_va_64, unsigned __int64 length_64, unsigned int acmode, void *(*(return_va_64)), unsigned __int64 *return_length_64);

Arguments

start_va_64OpenVMS usage:addresstype:quadword addressaccess:read onlymechanism:by value

The starting virtual address of the pages to be unlocked from the working set. The specified virtual address will be rounded down to a CPU-specific page boundary.

length_64

| OpenVMS usage: | byte count |
|----------------|---------------------|
| type: | quadword (unsigned) |
| access: | read only |
| mechanism: | by value |

Length of the virtual address space to be unlocked from the working set. The specified length will be rounded up to a CPU-specific page boundary so that it includes all CPU-specific pages in the requested range.

acmode

| OpenVMS usage: | access_mode |
|----------------|---------------------|
| type: | longword (unsigned) |
| access: | read only |
| mechanism: | by value |

Access mode on behalf of which the request is being made. The **acmode** argument is a longword containing the access mode.

The \$PSLDEF macro in STARLET.MLB and the file PSLDEF.H in SYS\$STARLET_C.TLB define the following symbols and their values for the four access modes:

| Value | Symbolic Name | Access Mode | |
|-------|---------------|-------------|--|
| 0 | PSL\$C_KERNEL | Kernel | |
| 1 | PSL\$C_EXEC | Executive | |
| 2 | PSL\$C_SUPER | Supervisor | |
| 3 | PSL\$C_USER | User | |

The most privileged access mode used is the access mode of the caller. To unlock any specified page, the resultant access mode must be equal to or more privileged than the access mode of the owner of that page.

return_va_64

| OpenVMS usage: | address |
|----------------|----------------------------|
| type: | quadword address |
| access: | write only |
| mechanism: | by 32- or 64-bit reference |

The lowest process virtual address of the unlocked virtual address range. The **return_va_64** argument is the 32- or 64-bit virtual address of a naturally aligned quadword into which the service returns the virtual address.

return_length_64

| OpenVMS usage: | byte count |
|----------------|----------------------------|
| type: | quadword (unsigned) |
| access: | write only |
| mechanism: | by 32- or 64-bit reference |

The length of the virtual address range unlocked. The **return_length_64** argument is the 32- or 64-bit virtual address of a naturally aligned quadword into which the service returns the length of the virtual address range in bytes.

Description

The Unlock Pages from Working Set service unlocks pages that were previously locked in the working set by the Lock Pages in Working Set (\$LKWSET_64) service. Unlocked pages become candidates for replacement within the working set of the process.

If the condition value SS\$_ACCVIO is returned by this service, a value *cannot* be returned in the memory locations pointed to by the **return_va_64** and **return_length_64** arguments.

If a condition value other than SS\$_ACCVIO is returned, the returned address and returned length indicate the pages that were successfully unlocked before the error occurred. If no pages were unlocked, the **return_va_64** argument will contain the value -1, and a value *cannot* be returned in the memory location pointed to by the **return_length_64** argument.

Required Privileges

None

Required Quota None

Related Services \$LKWSET_64, \$PURGE_WS, \$ULWSET

System Service Descriptions \$ULWSET_64 (Alpha Only)

| SS\$_WASCLR | The service completed successfully. At least one of the specified pages was previously unlocked. |
|------------------|--|
| SS\$_WASSET | The service completed successfully. All of the specified pages were previously locked in the working set. |
| SS\$_ACCVIO | The return_va_64 or return_length_64 argument cannot be written by the caller, or an attempt was made to unlock pages by a caller whose access mode is less privileged than the access mode associated with the pages. |
| SS\$_PAGNOTINREG | A page in the specified range is not within process private address space. |

\$UNWIND Unwind Call Stack

Unwinds the procedure call stack.

Format

SYS\$UNWIND [depadr],[newpc]

C Prototype

int sys\$unwind (unsigned int *depadr, void *newpc);

Arguments

depadr

| OpenVMS usage: | longword_unsigned |
|----------------|---------------------|
| type: | longword (unsigned) |
| access: | read only |
| mechanism: | by reference |

Depth to which the procedure call stack is to be unwound. The **depadr** argument is the address of a longword value. The value 0 specifies the call frame of the procedure that was executing when the condition occurred (that is, no call frames are unwound); the value 1 specifies the caller of that frame; the value 2 specifies the caller of the caller of that frame, and so on.

If **depadr** specifies the value 0, no unwind occurs and \$UNWIND returns a successful condition value in R0.

If you do not specify **depadr**, \$UNWIND unwinds the stack to the call frame of the procedure that called the procedure that established the condition handler that is calling the \$UNWIND service. This is the default and the normal method of unwinding the procedure call stack.

newpc

| OpenVMS usage: | address |
|----------------|---------------------|
| type: | longword (unsigned) |
| access: | read only |
| mechanism: | by value |

New value for the program counter (PC); this value replaces the current value of the PC in the call frame of the procedure that receives control when the unwinding operation is complete. The **newpc** argument is a longword value containing the address at which execution is to resume.

Execution resumes at this address when the unwinding operation is complete.

If you do not specify **newpc**, execution resumes at the location specified by the PC in the call frame of the procedure that receives control when the unwinding operation is complete.

System Service Descriptions \$UNWIND

Description

The Unwind Call Stack service unwinds the procedure call stack; that is, it removes a specified number of call frames from the stack. Optionally, it can return control to a new program counter (PC) unwinding the stack. The \$UNWIND service is intended to be called from within a condition-handling routine.

The actual unwind is not performed immediately. Rather, the return addresses in the call stack are modified so that, when the condition handler returns, the unwind procedure is called from each frame being unwound.

During the actual unwinding of the call stack, \$UNWIND examines each frame in the call stack to see if a condition handler has been declared. If a handler has been declared, \$UNWIND calls the handler with the condition value SS\$_ UNWIND (indicating that the call stack is being unwound) in the condition name argument of the signal array. When you call a condition handler with this condition value, that handler can perform any procedure-specific cleanup operations that might be required. After the condition handler returns, the call frame is removed from the stack.

Required Access or Privileges None

Required Quota None

Related Services \$DCLCMH, \$SETEXV, \$SETSFM

| SS\$_NORMAL | The service completed successfully. |
|----------------|---|
| SS\$_ACCVIO | The call stack is not accessible to the caller. This condition is detected when the call stack is scanned to modify the return address. |
| SS\$_INSFRAME | There are insufficient call frames to unwind to the specified depth. |
| SS\$_NOSIGNAL | No signal is currently active for an exception condition. |
| SS\$_UNWINDING | An unwind operation is already in progress. |

\$UPDSEC Update Section File on Disk

Writes all modified pages in an active private or global section back into the section file on disk. One or more I/O requests are queued, based on the number of pages that have been modified.

Format

SYS\$UPDSEC inadr ,[retadr] ,[acmode] ,[updflg] ,[efn] ,[iosb] ,[astadr] ,[astprm]

C Prototype

int sys\$updsec (struct _va_range *inadr, struct _va_range *retadr, unsigned int acmode, char updflg, unsigned int efn, struct _iosb *iosb, void (*astadr)(__unknown_params), int astprm);

Arguments

inadr OpenVMS usage: address_range type: longword (unsigned) access: read only mechanism: by reference—array reference or descriptor

Starting and ending virtual addresses of the pages that are to be written to the section file if they have been modified. The **inadr** argument is the address of a 2-longword array containing, in order, the starting and ending process virtual addresses. Addresses are adjusted up or down to CPU-specific pages.

Only the virtual page number portion of each virtual address is used; the low-order byte-within-page bits are ignored.

\$UPDSEC scans pages starting at the address contained in the first longword specified by **inadr** and ending at the address contained in the second longword. Within this range, \$UPDSEC locates read/write pages that have been modified and writes them (contiguously, if possible) to the section file on disk. Unmodified pages are also written to disk if they share the same cluster with modified pages.

If the starting and ending virtual addresses are the same, a single page is written to the section file if the page has been modified.

The address specified by the second longword might be smaller than the address specified by the first longword.

retadr

| OpenVMS usage: | address_range |
|----------------|--|
| type: | longword (unsigned) |
| access: | write only |
| mechanism: | by reference—array reference or descriptor |

Addresses of the first and last pages that were actually queued for writing, in the first \$QIO request, back to the section file on disk. The **retadr** argument is the address of a 2-longword array containing, in order, the addresses of the first and last pages. Addresses always are adjusted up or down to fall on CPU-specific boundaries. If UPDSEC returns an error condition value in R0, each longword specified by **retadr** contains the value -1. In this case, an event flag is not set, no asynchonous system trap (AST) is delivered, and the I/O status block is not written to.

acmode

| OpenVMS usage: | access_mode |
|----------------|---------------------|
| type: | longword (unsigned) |
| access: | read only |
| mechanism: | by value |

Access mode on behalf of which the service is performed. The **acmode** argument is a longword containing the access mode. The \$PSLDEF macro defines the symbols for the four access modes.

The most privileged access mode used is the access mode of the caller. A page cannot be written to disk unless the access mode used by \$UPDSEC is equal to or more privileged than the access mode of the owner of the page to be written.

updflg

| OpenVMS usage: | longword_unsigned |
|----------------|---------------------|
| type: | longword (unsigned) |
| access: | read only |
| mechanism: | by value |

Update specifier for read/write global sections. The **updfig** argument is a longword value. The value 0 (the default) specifies that all read/write pages in the global section are to be written to the section file on disk, whether or not they have been modified. The value 1 specifies that the caller is the only or the last process having the global section mapped for write access and that only modified pages should be written to the section file on disk.

efn

| OpenVMS usage: | ef_number |
|----------------|---------------------|
| type: | longword (unsigned) |
| access: | read only |
| mechanism: | by value |

Event flag to be set when the section file on disk is actually updated. The **efn** argument is a longword specifying the number of the event flag; however, \$UPDSEC uses only the low-order byte.

If you do not specify **efn**, event flag 0 is used.

When you invoke \$UPDSEC, the specified event flag or event flag 0 is cleared; when the update operation is complete, the event flag is set.

iosb

| OpenVMS usage: | io_status_block |
|----------------|---------------------|
| type: | quadword (unsigned) |
| access: | write only |
| mechanism: | by reference |

I/O status block to receive the final completion status of the updating operation. The **iosb** argument is the address of the quadword I/O status block.

When you invoke \$UPDSEC, the I/O status block is cleared. After the update operation is complete, that is, when all I/O to the disk is complete, the I/O status block is written as follows:

- The first word contains the condition value returned by \$QIO, indicating the final completion status.
- The first bit in the second word is set only if an error occurred during the I/O operation and the error was a hardware write error. The remaining bits of the second word are zeros.
- The second longword contains the virtual address of the first page that was not written.

Though this argument is optional, Compaq strongly recommends that you specify it for the following reasons:

- If you are using an event flag to signal the completion of the service, you can test the I/O status block for a condition value to be sure that the event flag was not set by an event other than service completion.
- If you are using \$SYNCH to synchronize completion of the service, the I/O status block is a required argument for \$SYNCH.
- The condition value returned in R0 and the condition value returned in the I/O status block provide information about different aspects of the call to \$UPDSEC. The condition value returned in R0 gives you information about the success or failure of the service call itself; the condition value returned in the I/O status block gives you information about the success or failure of the service operation. Therefore, to accurately assess the success or failure of the call to \$UPDSEC, you must check the condition values returned in both R0 and the I/O status block.

astadr

| OpenVMS usage: | ast_procedure |
|----------------|--|
| type: | procedure value |
| access: | call without stack unwinding |
| mechanism: | by reference—procedure reference or descriptor |

AST routine to be executed when the section file has been updated. The **astadr** argument is the address of this routine.

If you specify **astadr**, the AST routine executes at the access mode from which the section file update was requested.

astprm

| OpenVMS usage: | user_arg |
|----------------|---------------------|
| type: | longword (unsigned) |
| access: | read only |
| mechanism: | by value |

AST parameter to be passed to the AST routine. The **astprm** argument is this longword parameter.

System Service Descriptions \$UPDSEC

Description

The Update Section File on Disk service writes all modified pages in an active private or global section back into the section file on disk. One or more I/O requests are queued, based on the number of pages that have been modified.

Proper use of this service requires the caller to synchronize completion of the update request. You do this by first checking the condition value returned in R0 by \$UPDSEC. If SS\$_NOTMODIFIED is returned, the caller can continue. If SS\$_NORMAL is returned, the caller should wait for the I/O to complete and then check the first word of the I/O status block for the final completion status. You can use the Synchronize (\$SYNCH) service to determine whether the I/O operation has actually completed.

On VAX systems, for a global section located in memory shared by multiple processors, only processes running on the processor that created the section can specify that global section in a call to \$UPDSEC. Processes on another processor that attempt to update the section file receive an error condition.

Required Access or Privileges

None

Required Quota

\$UPDSEC uses the calling process's direct I/O limit (DIRIO) quota in queuing the I/O request and uses the calling process's AST limit (ASTLM) quota if the **astadr** argument is specified.

Related Services

\$ADJSTK, \$ADJWSL, \$CRETVA, \$CRMPSC, \$DELTVA, \$DGBLSC, \$EXPREG, \$LCKPAG, \$LKWSET, \$MGBLSC, \$PURGWS, \$SETPRT, \$SETSTK, \$SETSWM, \$ULKPAG, \$ULWSET, \$UPDSECW

Condition Values Returned

| SS\$_NORMAL | The service completed successfully. One or more I/O requests were queued. |
|------------------|---|
| SS\$_NOTMODIFIED | The service completed successfully. No pages in the input address range were section pages that had been modified. No I/O requests were queued. |
| SS\$_ACCVIO | The input address array cannot be read by the caller, or the output address array cannot be written by the caller. |
| SS\$_EXQUOTA | The process has exceeded its AST limit quota. |
| SS\$_ILLEFC | You specified an illegal event flag number. |
| SS\$_IVSECFLG | You specified an invalid flag. |
| †SS\$_NOTCREATOR | The section is in memory shared by multiple processors and was created by a process on another processor. |
| SS\$_NOPRIV | A page in the specified range is in the system address space. |

†VAX specific

| SS\$_PAGOWNVIO | A page in the specified range is owned by an access mode more privileged than the access mode of the caller. |
|----------------|--|
| SS\$_UNASCEFC | The process is not associated with the cluster containing the specified event flag. |

\$UPDSECW Update Section File on Disk and Wait

Writes all modified pages in an active private or global section back into the section file on disk. One or more I/O requests are queued, based on the number of pages that have been modified.

The \$UPDSECW service completes synchronously; that is, it returns to the caller after writing all updated pages.

For asynchronous completion, use the Update Section File on Disk (\$UPDSEC) service; \$UPDSEC returns to the caller after queuing the update request, without waiting for the pages to be updated.

In all other respects, \$UPDSECW is identical to \$UPDSEC. For all other information about the \$UPDSECW service, refer to the description of \$UPDSEC.

For additional information about system service completion, refer to the Synchronize (\$SYNCH) service.

Format

SYS\$UPDSECW inadr [,retadr] [,acmode] [,updflg] [,efn] [,iosb] [,astadr] [,astprm]

C Prototype

int sys\$updsecw (struct _va_range *inadr, struct _va_range *retadr, unsigned int acmode, char updflg, unsigned int efn, struct _iosb *iosb, void (*astadr)(__unknown_params), int astprm);

\$UPDSEC_64 (Alpha Only) Update Global Section File on Disk

On Alpha systems, writes all pages (or only those pages modified by the current process) in an active private or global disk file section back into the section file on disk. One or more I/O requests are queued to perform the write operation.

The \$UPDSEC_64 service completes asynchronously. For synchronous completion, use the Update Global Section File on Disk and Wait (\$UPDSEC_64W) service.

This service accepts 64-bit addresses.

Format

| SYS\$UPDSEC_64 | start_va_64 ,length_64 ,acmode ,updflg ,efn ,iosa_64 |
|----------------|---|
| | ,return_va_64 ,return_length_64 [,astadr_64 [,astprm_64]] |

C Prototype

| int sys\$updsec_64 | (void *start_va_64, unsignedint64 length_64, unsigned |
|--------------------|---|
| | int acmode, unsigned int updflg, unsigned int efn, struct |
| | _iosa *iosa_64, void *(*(return_va_64)), unsignedint64 |
| | *return_length_64,); |
| | |

Arguments

start_va_64

| OpenVMS usage: | address |
|----------------|------------------|
| type: | quadword address |
| access: | read only |
| mechanism: | by value |

The starting virtual address of the pages to be written to the section file. The specified virtual address is rounded down to a CPU-specific page boundary.

length_64

| OpenVMS usage: | byte count |
|----------------|---------------------|
| type: | quadword (unsigned) |
| access: | read only |
| mechanism: | by value |

Length of the virtual address range to be written to the section file. The length specified is rounded up to a CPU-specific page boundary so that it includes all CPU-specific pages in the requested range.

acmode

| OpenVMS usage: | access_mode |
|----------------|---------------------|
| type: | longword (unsigned) |
| access: | read only |
| mechanism: | by value |

Access mode on behalf of which the service is performed. The **acmode** argument is a longword containing the access mode.

The \$PSLDEF macro in STARLET.MLB and the file PSLDEF.H in SYS\$STARLET_C.TLB define the following symbols and their values for the four access modes:

| Value | Symbolic Name | Access Mode | |
|-------|---------------|-------------|--|
| 0 | PSL\$C_KERNEL | Kernel | |
| 1 | PSL\$C_EXEC | Executive | |
| 2 | PSL\$C_SUPER | Supervisor | |
| 3 | PSL\$C_USER | User | |

The most privileged access mode used is the access mode of the caller. A page cannot be written to disk unless the access mode used by \$UPDSEC_64 is equal to or more privileged than the access mode of the owner of the page to be written.

updflg

| OpenVMS usage: | mask_longword |
|----------------|---------------------|
| type: | longword (unsigned) |
| access: | read only |
| mechanism: | by value |

The update specifier for read/write global sections. The **updfig** argument is a longword value. The value 0 (the default) specifies that all read/write pages in the global section are to be written to the section file on disk, whether or not they have been modified. The value UPDFLG\$M_WRT_MODIFIED specifies that the caller is the only process actually writing the global section and that only those pages that were actually modified by the caller are to be written to the section file on disk.

Definitions for this flag can be found in the file SECDEF.H in SYS\$STARLET_ C.TLB for C and in \$SECDEF in STARLET.MLB for macro.

efn

| OpenVMS usage: | ef_number |
|----------------|---------------------|
| type: | longword (unsigned) |
| access: | read_only |
| mechanism: | by value |

The event flag to be set when the section file on disk is actually updated. The **efn** argument is a longword specifying the number of the event flag; however, this service only uses the low-order byte. If you do not specify the **efn**, event flag 0 is used.

When you invoke \$UPDSEC_64, the specified event flag or event flag 0 is cleared. When the update operation is complete, the event flag is set.

iosa_64OpenVMS usage:io_status_areatype:IOSA structureaccess:write onlymechanism:by 32- or 64-bit reference

The I/O status area to receive the final completion status of the updating operation. The **iosa_64** argument is the 32- or 64-bit virtual address of the I/O status area. The I/O status area structure is 32 bytes in length.

The I/O status area structure definition can be found in \$IOSADEF in STARLET.MLB for macro and in the file IOSADEF.H in SYS\$STARLET_C.TLB for C.

When you call SYS\$UPDSEC_64, the I/O status area is cleared. After the update operation is complete (that is, when all I/O to the disk is complete), the I/O status block is written as follows:

• isoa\$l_status (offset 0)

The first word contains the condition value return by SYS\$QIO, indicating the final completion status.

The first bit in the second word is set only if an error occurred during the I/O operation and the error was a hardware write error. The remaining bits of the second word are zeros.

• iosa\$l_resd (offset 4)

This field is reserved for future use by Compaq. The value in this field is unpredictable.

iosa\$q_count_q (offset 8)

This field is reserved for future use by Compaq. The value in this field is unpredictable.

iosa\$ph_upsec_nowrt_va (offset 16)

This field contains the virtual address of the first byte in the first disk block that was not written. In the case of an I/O error, this virtual address indicates the disk block for which the error occurred.

• iosa\$q_resq (offset 24)

This field is reserved for future use by Compaq. The value in this field is unpredictable.

return_va_64

| OpenVMS usage: | address |
|----------------|----------------------------|
| type: | quadword address |
| access: | write only |
| mechanism: | by 32- or 64-bit reference |

The process virtual address of the first page that was actually queued for writing (in the first I/O request) back to the section file on the disk. The **return_va_64** argument is the 32- or 64-bit virtual address of a naturally aligned quadword into which the service returns the virtual address.

return_length_64

| OpenVMS usage: | byte count |
|----------------|----------------------------|
| type: | quadword (unsigned) |
| access: | write only |
| mechanism: | by 32- or 64-bit reference |

The length of the first I/O request to write modified pages back to the section file on disk. The **return_length_64** argument is the 32- or 64-bit virtual address of a naturally aligned quadword into which the service returns the length of the virtual address range, in bytes, written by the first I/O request.

| astadr_64 | |
|----------------|------------------------------|
| OpenVMS usage: | ast_procedure |
| type: | procedure value |
| access: | call without stack unwinding |
| mechanism: | by 32- or 64-bit reference |

The asynchronous system trap (AST) routine to be executed when the section file has been updated. The **astadr_64** argument is the 32- or 64-bit address of this routine. If you specify the **astadr_64** argument, the AST routine executes at the access mode from which the section file update was requested.

astprm_64

| OpenVMS usage: | user_arg |
|----------------|-----------|
| type: | quadword |
| access: | read only |
| mechanism: | by value |

The AST parameter to be passed to the AST routine. The **astprm_64** argument is a quadword argument that is passed to the AST routine.

Description

The Update Global Section File on Disk service writes all pages in an active private or global section back into the section file on disk. If the **updfig** argument indicates that only modified pages are to be written back to the disk file, only those global pages modified by the current process are queued to be written back into the section file on disk.

Proper use of this service requires the caller to synchronize completion of the update request. To do this, first check the condition value returned. If SS\$_NOTMODIFIED is returned, the caller can continue. If SS\$_NORMAL is returned, the caller should wait for the I/O to complete and then check the I/O status for final completion status.

If any error is returned by this service, a value *cannot* be returned in the memory locations pointed to by the **iosb_64**, **return_va_64**, and **return_length_64** arguments.

Required Privileges

None

Required Quota

\$UPDSEC_64 uses the calling process' direct I/O limit (DIRIO) quota in queuing the I/O request and uses the calling process' AST limit (ASTLM) quota if the **astadr_64** argument is specified.

Related Services

\$CRMPSC, \$CRMPSC_FILE_64, \$CRMPSC_GFILE_64, \$CRMPSC_GPFILE_64, \$MGBLSC_64, \$UPDSEC

System Service Descriptions \$UPDSEC_64 (Alpha Only)

Condition Values Returned

| SS\$_NORMAL | The service completed successfully. One or more I/O requests were queued. |
|------------------|---|
| SS\$_NOTMODIFIED | The service completed successfully. No pages in the input address range were section pages that had been modified. No I/O requests were queued. |
| SS\$_ACCVIO | The return_va_64 , return_length_64 , or iosb_64 argument cannot be written by the caller. |
| SS\$_EXASTLM | The process has exceeded its AST limit quota. |
| SS\$_EXBYTLM | The process has exceeded the byte count quota. |
| SS\$_ILLEFC | An illegal event flag number was specified. |
| SS\$_PAGNOTINREG | A page in the specified range is not within the process private address space. |
| SS\$_PAGOWNVIO | A page in the specified input address range is owned by a more privileged access mode. |
| SS\$_UNASCEFC | The process is not associated with the cluster containing the specified event flag. |

\$UPDSEC_64W (Alpha Only) Update Global Section File on Disk and Wait

On Alpha systems, writes all modified pages in an active private or global disk file section back into the section file on disk. Zero or more I/O requests are queued, based on the number of pages that have been modified.

The \$UPDSEC_64W service completes synchronously; that is, it returns to the caller after writing all updated pages.

In all other respects, \$UPDSEC_64W is identical to \$UPDSEC_64. For all other information about the \$UPDSEC_64W service, refer to the description of \$UPDSEC_64 in this manual.

This service accepts 64-bit addresses.

Format

SYS\$UPDSEC_64W start_va_64 ,length_64 ,acmode ,updflg ,efn ,iosa_64 ,return_va_64 ,return_length_64 [,astadr_64 [,astprm_64]]

C Prototype

int sys\$updsec_64w (void *start_va_64, unsigned __int64 length_64, unsigned int acmode, unsigned int updflg, unsigned int efn, struct _iosa *iosa_64, void *(*(return_va_64)), unsigned __int64 *return_length_64,...);

\$VERIFY_PROXY Verify a Proxy

Verifies that a proxy exists and returns a valid local user for the caller to use to create a local login.

Format

SYS\$VERIFY_PROXY rem_node ,rem_user ,[proposed_user] ,local_user ,local_user_length ,[flags]

C Prototype

int sys\$verify_proxy (void *rem_node, void *rem_user, void *proposed_user, void *local_user, unsigned short int *local_user_len, unsigned int flags);

Arguments

rem_nodeOpenVMS usage:char_stringtype:character-coded text stringaccess:read onlymechanism:by descriptor-fixed-length string descriptor

Remote node name of the proxy to be verified. The **rem_node** argument is the address of a character-string descriptor pointing to the remote node name string.

A remote node name consists of 1 to 1024 characters. No specific characters, format, or case are required for a remote node name string. All node names are converted to their DECnet for OpenVMS full name unless the PRX\$M_BYPASS_EXPAND flag is set with the **flags** argument.

Wildcards are not recognized. If you specify a wildcard character in the **rem_ node** argument, it is ignored and assumed to be part of the requested node name.

rem_user OpenVMS usage

| OpenVMS usage: | char_string |
|----------------|--|
| type: | character-coded text string |
| access: | read only |
| mechanism: | by descriptor-fixed-length string descriptor |

Remote user name of the proxy to be verified. The **rem_user** argument is the address of a character-string descriptor pointing to the user name string.

A remote user name consists of 1 to 32 alphanumeric characters, including dollar signs (\$), underscores (_), and brackets ([]). Any lowercase characters specified are automatically converted to uppercase.

The **rem_user** argument can be specified in user identification code (UIC) format ([*group, member*]). Brackets are allowed only if the remote user name string specifies a UIC. Group and member are character-string representations of octal numbers with no leading zeros.

Wildcards are not allowed for the remote user specification. If wildcard characters are present in the string specified by the **rem_user** argument, the service returns SS\$_BADPARAM.

proposed_user

| OpenVMS usage: | char_string |
|----------------|--|
| type: | character-coded text string |
| access: | read only |
| mechanism: | by descriptor-fixed-length string descriptor |

Local user the caller suggests be used for the proxy login. The **proposed_user** argument is the address of a character-string descriptor pointing to the proposed local user name.

The proposed local user consists of 1 to 32 alphanumeric characters, including dollar signs (\$) and underscores (_). Any lowercase characters specified are automatically converted to uppercase.

See the Description section for information about the interaction of this argument with the return value of the **local_user** argument.

local_user

| OpenVMS usage: | char_string |
|----------------|--|
| type: | character-coded text string |
| access: | write only |
| mechanism: | by descriptor-fixed-length string descriptor |

Local user the caller must use for a proxy login. The **local_user** argument is the address of a 32-byte character-string descriptor pointer to receive the local user name the caller must use for a proxy login for the proxy with the remote node name specified by the **rem_node** argument and the remote user name specified by the **rem_user** argument.

A local user name is a 32-character blank padded string of alphanumeric characters, including dollar signs (\$) and underscores $(_)$.

local_user_length

| OpenVMS usage: | output length |
|----------------|-----------------|
| type: | word (unsigned) |
| access: | write only |
| mechanism: | by reference |

Length of the returned local user name in the **local_user** argument. The **local_ user_length** argument is the address of an unsigned word to receive the length, in bytes, of the character string returned in the **local_user** argument.

flags

| OpenVMS usage: | mask_longword |
|----------------|---------------------|
| type: | longword (unsigned) |
| access: | read only |
| mechanism: | by value |

Functional specification for the service and type of user the **local_user** argument represents. The **flags** argument is a longword bit mask wherein each bit corresponds to an option.

Each flag option has a symbolic name. The \$PRXDEF macro defines the following symbolic name:

| Symbolic Name | Description |
|----------------------|---|
| PRX\$M_BYPASS_EXPAND | The service should not convert the node name specified in the rem_node argument to its corresponding DECnet for OpenVMS full name. If this flag is set, it is the caller's responsibility to ensure that the fully expanded node name is passed into the service. |

Description

The Verify Proxy service verifies the existence of a proxy in the proxy database and returns the local user name the caller must use for any proxy logins.

The following description shows how the service determines which local user name the caller must use for proxy logins.

Proxies that match the remote node and remote user specified by the **rem_node** and **rem_user** arguments, respectively, are searched in the following order if the remote user name *is not* a UIC:

- 1. rem_node::rem_user
- 2. *::rem_user
- 3. rem_node::*
- 4. *::*

Proxies that match the remote node and remote user specified by the **rem_node** and **rem_user** arguments, respectively, are searched for in the following order if the remote user name *is* a UIC:

- 1. rem_node::rem_user
- 2. *::rem_user
- 3. rem_node::[group,*]
- 4. rem_node::[*,member]
- 5. rem_node::[*,*]
- **6**. *::*

The following table describes how the local user name the caller must use for any proxy logins is determined if a matching proxy record is found by the search:

| Remote User | Proposed User | Proxy Default User | Proxy Local User Names | Returned Local User Name |
|----------------|------------------|-----------------------|---------------------------|-----------------------------|
| rem_user | null | null | n/a | error |
| rem_user | null | default user | n/a | default user |
| rem_user | null | * | n/a | rem_user |
| rem_user | prop_user | default user | n/a | prop_user |
| rem_user | prop_user | default user | prop_user | prop_user |

System Service Descriptions \$VERIFY_PROXY

| Remote User | Proposed User | Proxy Default User | Proxy Local User Names | Returned Local User Name |
|----------------|------------------|-----------------------|---------------------------|---------------------------------|
| rem_user | prop_user | default user | local user | error |
| rem_user | prop_user | default user | * | rem_user if it equals prop_user |
| rem_user | prop_user | * | local user | rem_user if it equals prop_user |

Required Access or Privileges

You must have SYSPRV privilege.

Required Quota None Related Services \$ADD_PROXY, \$DELETE_PROXY, \$DISPLAY_PROXY

Condition Values Returned

| SS\$_NORMAL | The service completed successfully. |
|----------------|--|
| SS\$_ACCVIO | The rem_node , rem_user , or proposed_user argument cannot be read by the service; or the local_user or local_user_length argument cannot be written by the service. |
| SS\$_BADBUFLEN | The length of the rem_node , rem_user , proposed_user , or local_user argument was out of range. |
| SS\$_BADPARAM | The rem_user or proposed_user argument contains an invalid user name. |
| SS\$_NOREADALL | The caller does not have access to the proxy database. |

This service can also return any of the following messages passed from the security server, or any OpenVMS RMS error message encountered during operations on the proxy database:

| SECSRV\$_ BADLOCALUSERLEN | The local user name length is out of range. |
|------------------------------|--|
| SECSRV\$_ BADNODENAMELEN | The node name length is out of range. |
| SECSRV\$_ BADREMUSERLEN | The remote user name length is out of range. |
| SECSRV\$_NOSUCHPROXY | The proxy specified by the rem_node and rem_ user arguments does not exist in the proxy database. |
| SECSRV\$_NOSUCHUSER | No valid user was found for the requested proxy. |
| SECSRV\$_ PROXYNOTACTIVE | Proxy processing is currently stopped. Try the request again later. |

System Service Descriptions \$VERIFY_PROXY

SECSRV\$_ SERVERNOTACTIVE The security server is not currently active. Try the request again later.

\$WAITFR Wait for Single Event Flag

.

Tests a specific event flag and returns immediately if the flag is set; otherwise, the process is placed in a wait state until the event flag is set.

Format

SYS\$WAITFR efn

C Prototype

int sys\$waitfr (unsigned int efn);

Argument

| efn | |
|----------------|---------------------|
| OpenVMS usage: | ef_number |
| type: | longword (unsigned) |
| access: | read only |
| mechanism: | by value |

Number of the event flag for which to wait. The **efn** argument is a longword containing this number; however, \$WAITFR uses only the low-order byte.

Description

The Wait for Single Event Flag service tests a specific event flag and returns immediately if the flag is set. Otherwise, the process is placed in a wait state until the event flag is set. The wait state caused by this service can be interrupted by an asynchronous system trap (AST) if (1) the access mode at which the AST executes is equal to or more privileged than the access mode from which the \$WAITFR service was issued and (2) the process is enabled for ASTs at that access mode.

When a wait state is interrupted by an AST and after the AST service routine completes execution, the operating system repeats the \$WAITFR request on behalf of the process. At this point, if the event flag has been set, the process resumes execution.

Required Access or Privileges None

Required Quota None

Related Services

```
$ASCEFC, $CLREF, $DACEFC, $DLCEFC, $READEF, $SETEF, $WFLAND, $WFLOR
```

Condition Values Returned

| SS\$_NORMAL | The service completed successfully. |
|--------------|---|
| SS\$_ILLEFC | You specified an illegal event flag number. |
| SS\$_UNASEFC | The process is not associated with the cluster containing the specified event flag. |

\$WAKE Wake Process from Hibernation

Activates a process that has placed itself in a state of hibernation with the Hibernate (\$HIBER) service.

This service accepts 64-bit addresses.

Format

SYS\$WAKE [pidadr],[prcnam]

C Prototype

int sys\$wake (unsigned int *pidadr, void *prcnam);

Arguments

| OpenVMS usage: | process_id |
|----------------|----------------------------|
| type: | longword (unsigned) |
| access: | modify |
| mechanism: | by 32- or 64-bit reference |

Process identification (PID) of the process to be activated. The **pidadr** argument is the 32- or 64-bit address of a longword that contains the PID. The **pidadr** argument can refer to a process running on the local node or a process running on another node in the cluster.

prcnam

| OpenVMS usage: | process_name |
|----------------|--|
| type: | character-coded text string |
| access: | read only |
| mechanism: | by 32- or 64-bit descriptor-fixed-length string descriptor |

Process name of the process to be activated. The **prcnam** argument is the 32or 64-bit address of a 32- or 64-bit character string descriptor pointing to the process name. A process running on the local node can be identified with a 1 to 15 character string.

To identify a process on a particular node in a cluster, specify the full process name, which includes the node name as well as the process name. The full process name can contain up to 23 characters.

The process name is implicitly qualified by the UIC group number of the calling process. For this reason, you can use the **prcnam** argument only if the process to be activated is in the same UIC group as the calling process. To activate a process in another UIC group, you must specify the **pidadr** argument.

Description

The Wake Process from Hibernation service activates a process that has placed itself in a state of hibernation with the Hibernate (\$HIBER) service. If you specify neither the **pidadr** nor the **prcnam** argument, the wake request is issued for the calling process.

If the longword at address **pidadr** is the value 0, the PID of the target process is returned.

If one or more wake requests are issued for a process not currently hibernating, a subsequent hibernate request completes immediately; that is, the process does not hibernate. No count of outstanding wakeup requests is maintained.

You can also activate a hibernating process with the Schedule Wakeup (\$SCHDWK) service.

Required Access or Privileges

Depending on the operation, the calling process might need one of the following privileges to use \$WAKE:

- GROUP privilege to wake another process in the same group, unless the process has the same UIC as the calling process
- WORLD privilege to wake any other process in the system

Required Quota

None

Related Services

\$CANEXH, \$CREPRC, \$DCLEXH, \$DELPRC, \$EXIT, \$FORCEX, \$GETJPI, \$GETJPIW, \$HIBER, \$PROCESS_SCAN, \$RESUME, \$SETPRI, \$SETPRN, \$SETPRV, \$SETRWM, \$SUSPND

Condition Values Returned

| SS\$_NORMAL | The service completed successfully. |
|------------------|---|
| SS\$_ACCVIO | The process name string or string descriptor cannot be read by the caller, or the process identification cannot be written by the caller. |
| SS\$_INCOMPAT | The remote node is running an incompatible version of the operating system. |
| SS\$_IVLOGNAM | The specified process name string has a length of 0 or has more than 15 characters. |
| SS\$_NONEXPR | The specified process does not exist, or you specified an invalid process identification. |
| SS\$_NOPRIV | The process does not have the privilege to wake the specified process. |
| SS\$_NOSUCHNODE | The process name refers to a node that is not currently recognized as part of the VSMcluster system. |
| SS\$_REMRSRC | The remote node has insufficient resources to respond to the request. (Bring this error to the attention of your system manager.) |
| SS\$_UNREACHABLE | The remote node is a member of the cluster but is not accepting requests. (This is normal for a brief period early in the system boot process.) |

\$WFLAND Wait for Logical AND of Event Flags

Allows a process to specify a set of event flags for which it wants to wait.

Format

SYS\$WFLAND efn ,mask

C Prototype

int sys\$wfland (unsigned int efn, unsigned int mask);

Arguments

efn

| OpenVMS usage: | ef_number |
|----------------|---------------------|
| type: | longword (unsigned) |
| access: | read only |
| mechanism: | by value |

Number of any event flag within the event flag cluster to be used. The **efn** argument is a longword containing this number; however, \$WFLAND uses only the low-order byte. Specifying the number of an event flag within the cluster serves to identify the event flag cluster.

There are two local event flag clusters: cluster 0 and cluster 1. Cluster 0 contains event flag numbers 0 to 31, and cluster 1 contains event flag numbers 32 to 63.

There are two common event flag clusters: cluster 2 and cluster 3. Cluster 2 contains event flag numbers 64 to 95, and cluster 3 contains event flag numbers 96 to 127.

mask

| OpenVMS usage: | mask_longword |
|----------------|---------------------|
| type: | longword (unsigned) |
| access: | read only |
| mechanism: | by value |

Event flags for which the process is to wait. The **mask** argument is a longword bit vector wherein a bit, when set, selects the corresponding event flag for which to wait.

Description

The Wait for Logical AND of Event Flags service allows a process to specify a set of event flags for which it wants to wait. The process is put in a wait state until all specified event flags are set, at which time \$WFLAND returns to the caller and execution resumes.

The wait state caused by this service can be interrupted by an asynchronous system trap (AST) if (1) the access mode at which the AST executes is equal to or more privileged than the access mode from which the WAITFR service was issued and (2) the process is enabled for ASTs at that access mode.

When a wait state is interrupted by an AST and after the AST service routine completes execution, the operating system repeats the \$WFLAND request on behalf of the process. At this point, if all the specified event flags have been set, the process resumes execution.

Required Access or Privileges

None

Required Quota

None

Related Services

\$ASCEFC, \$CLREF, \$DACEFC, \$DLCEFC, \$READEF, \$SETEF, \$WAITFR, \$WFLOR

Condition Values Returned

| SS\$_NORMAL | The service completed successfully. |
|-------------|---|
| SS\$_ILLEFC | You specified an illegal event flag number. |
| | The process is not associated with the cluster containing the specified event flag. |

\$WFLOR Wait for Logical OR of Event Flags

Allows a process to specify a set of event flags for which it wants to wait.

Format

SYS\$WFLOR efn ,mask

C Prototype

int sys\$wflor (unsigned int efn, unsigned int mask);

Arguments

efn

| OpenVMS usage: | ef_number |
|----------------|---------------------|
| type: | longword (unsigned) |
| access: | read only |
| mechanism: | by value |

Number of any event flag within the event flag cluster to be used. The **efn** argument is a longword containing this number; however, \$WFLOR uses only the low-order byte. Specifying the number of an event flag within the cluster serves to identify the event flag cluster.

There are two local event flag clusters: cluster 0 and cluster 1. Cluster 0 contains event flag numbers 0 to 31, and cluster 1 contains event flag numbers 32 to 63.

There are two common event flag clusters: cluster 2 and cluster 3. Cluster 2 contains event flag numbers 64 to 95, and cluster 3 contains event flag numbers 96 to 127.

mask

| OpenVMS usage: | mask_longword |
|----------------|---------------------|
| type: | longword (unsigned) |
| access: | read only |
| mechanism: | by value |

Event flags for which the process is to wait. The **mask** argument is a longword bit vector wherein a bit, when set, selects the corresponding event flag for which to wait.

Description

The Wait for Logical OR of Event Flags service allows a process to specify a set of event flags for which it wants to wait. The process is put in a wait state until any one of the specified event flags is set, at which time \$WFLOR returns to the caller and execution resumes.

The wait state caused by this service can be interrupted by an asynchronous system trap (AST) if (1) the access mode at which the AST executes is equal to or more privileged than the access mode from which the \$WFLOR service was issued and (2) the process is enabled for ASTs at that access mode.

When a wait state is interrupted by an AST and after the AST service routine completes execution, the operating system repeats the \$WFLOR request on behalf of the process. At this point, if any of the specified event flags has been set, the process resumes execution.

Required Access or Privileges None

Required Quota

None

Related Services

\$ASCEFC, \$CLREF, \$DACEFC, \$DLCEFC, \$READEF, \$SETEF, \$WAITFR, \$WFLAND

Condition Values Returned

| SS\$_NORMAL | The service completed successfully. |
|--------------|---|
| SS\$_ILLEFC | You specified an illegal event flag number. |
| SS\$_UNASEFC | The process is not associated with the cluster containing the specified event flag. |

A Obsolete Services

| Obsolete Service | Current Service |
|------------------|---|
| \$BRDCST | \$BRKTHRU, \$BRKTHRUW |
| \$CHANGE_ACL | \$GET_SECURITY, \$SET_SECURITY |
| \$CNTREG | \$DELTVA |
| \$CRELOG | \$CRELNM |
| \$DELLOG | \$DELLNM |
| \$GETCHN | \$GETDVI, \$GETDVIW |
| \$GETDEV | \$GETDVI, \$GETDVIW |
| \$INPUT | \$QIO, \$QIOW |
| \$OUTPUT | \$QIO, \$QIOW |
| \$SETSFM | This service is still supported but its use is discouraged. |
| \$SETSSF | This service is still supported but its use is discouraged. |
| \$SNDACC | \$SNDJBC, \$SNDJBCW |
| \$SNDSMB | \$SNDJBC, \$SNDJBCW |
| \$TRNLOG | \$TRNLNM |

The following table lists the obsolete system services and the current services that have replaced them.

Index

Α

Aborting a transaction, SYS1-3 \$ABORT_TRANS system service, SYS1-3 \$ABORT_TRANSW system service, SYS1-7 Absolute time as input to \$BINTIM, SYS1-67 as input to \$BINUTC, SYS1-70 converting to numeric, SYS2-174 Access checking, SYS1-88 Access modes changing to executive, SYS1-117, SYS1-119 changing to kernel, SYS1-121, SYS1-124 Access protection checking, SYS1–103 Accounting messages format of, SYS1-215 ACLs (access control lists) formatting, SYS1-466 \$ACQUIRE_GALAXY_LOCK system service, SYS1-8 Adding holder records to rights database, SYS1-10 Adding identifiers to rights database, SYS1–13 Address space creating virtual, SYS1-227 \$ADD_HOLDER system service, SYS1-10 \$ADD_IDENT system service, SYS1-13 \$ADD_PROXY system service, SYS1-16 \$ADJSTK system service, SYS1–20 \$ADJWSL system service, SYS1–22 Alignment fault data getting for system process, SYS2-25 getting for user image, SYS2-4 Alignment fault reporting disabling for user image, SYS2-497 disabling for user process, SYS2-181 enabling for user process, SYS2-182 initializing for system process, SYS2-89 starting for user image, SYS2-487 Allocating devices, SYS1-24 Allocation classes, SYS1-489 \$ALLOC system service, SYS1–24 Arithmetic exceptions getting information about, SYS2-6

\$ASCEFC system service, SYS1-27 ASCII character set converting strings to binary, SYS1-66 converting strings to UTC, SYS1-69 ASCII output formatting character string, SYS1-426 \$ASCTIM system service, SYS1-31 \$ASCTOID system service, SYS1-34 \$ASCUTC system service, SYS1-37 Assigning an I/O channel, SYS1-40 \$ASSIGN system service, SYS1-40 ASTLM (AST limit) quota effect of canceling wakeup on, SYS1-86 ASTs (asynchronous system traps) declaring, SYS1-302 disabling, SYS2-326 enabling, SYS2-326 setting for power recovery, SYS2-342 setting timer for, SYS2-339 Asynchronous system traps See ASTs Audit event messages converting, SYS1-479 Auditing events, SYS1-45, SYS1-63 \$AUDIT_EVENT system service, SYS1-45 \$AUDIT_EVENTW system service, SYS1-63 Automatic unshelving controlling, SYS2-361 determining, SYS1-525 \$AVOID_PREEMPT system service, SYS1-64

В

Binary time converting to ASCII string, SYS1–31 converting to numeric time, SYS2–174, SYS2–176 Binary values converting to ASCII string, SYS1–426 \$BINTIM system service, SYS1–66 \$BINUTC system service, SYS1–69 64-bit virtual addressing system services support, vii \$BRKTHRU system service, SYS1–72 \$BRKTHRUW system service, SYS1–80 Buffer objects creating, SYS1-142 deleting, SYS1-310 BYTLM quota using with \$GETJPI buffers, SYS2-235

С

Caching attribute write-back, SYS1-491 write-through, SYS1-491 Call frames removing from stack, SYS2-527 Call stacks unwinding, SYS2-30 Canceling exit handlers, SYS1-83 I/O requests, SYS1-81 timer requests. SYS1-84 wakeup requests, SYS1-86 \$CANCEL system service, SYS1-81 \$CANEXH system service, SYS1-83 \$CANTIM system service, SYS1-84 \$CANWAK system service, SYS1-86 **Change-mode handlers** declaring, SYS1-304 Channels canceling I/O, SYS1-81 \$CHECK_ACCESS system service, SYS1-88 \$CHECK_FEN system service (Alpha only), SYS1-96 \$CHECK_PRIVILEGE system service, SYS1-97 \$CHECK_PRIVILEGEW system service, SYS1-102 \$CHKPRO system service, SYS1-103 **Class scheduler** processes, SYS2-324 Clearing an event flag, SYS1-116 \$CLEAR_SYSTEM_EVENT system service, SYS1-111 \$CLRAST system service, SYS1-113 \$CLRCLUEVT system service, SYS1-114 \$CLREF system service, SYS1-116 **Cluster events** clearing request for notification of, SYS1-114 requesting notification of, SYS2-327 \$CMEXEC system service, SYS1-117 \$CMEXEC_64 system service, SYS1-119 \$CMKRNL system service, SYS1-121 \$CMKRNL_64 system service, SYS1-124 Common event flag clusters associating, SYS1-27 disassociating, SYS1-296 Compatibility mode handlers declaring, SYS1-304 Control region adding page to, SYS1-419 deleting page from, SYS1-332

Converting ASCII string to binary time, SYS1-66 ASCII string to UTC format, SYS1-69 audit event message, SYS1-479 binary time to ASCII string, SYS1-31 binary time to numeric time, SYS2-174 64-bit system time to UTC time, SYS2-506 UTC format to ASCII, SYS1-37 UTC time to numeric time, SYS2-176 CPU affinity set modifying, SYS2-221 CPU user capability set modifying, SYS1-126 \$CPU_CAPABILITIES system service (Alpha only), SYS1-126 **\$CPU TRANSITION system service, SYS1-130** \$CREATE_BUFOBJ_64 system service, SYS1-142 description, SYS1-144 \$CREATE_GALAXY_LOCK system service, SYS1-136 \$CREATE_GALAXY_LOCK_TABLE system service, SYS1-139 \$CREATE_GDZRO system service (Alpha only), SYS1-146 description, SYS1-150 \$CREATE_GFILE system service (Alpha only), SYS1-154 description, SYS1-157 \$CREATE_GPFILE system service (Alpha only), SYS1-160 description, SYS1-162 \$CREATE_GPFN system service (Alpha only), SYS1-164 description, SYS1-167 \$CREATE_RDB system service, SYS1-169 \$CREATE_REGION_64 system service, SYS1-171 description, SYS1-174 \$CREATE_USER_PROFILE system service, SYS1-179 Creating disk file sections, SYS1-232 logical names, SYS1-185 logical name tables, SYS1-193 mailboxes, SYS1-199 processes, SYS1-206 rights databases, SYS1-169 user profiles, SYS1-179 virtual address space, SYS1-224 \$CRELNM system service, SYS1-185 \$CRELNT system service, SYS1-193 \$CREMBX system service, SYS1-199 \$CREPRC system service, SYS1-206 \$CRETVA system service, SYS1-224 See also \$EXPREG system service \$CRETVA_64 system service, SYS1-227 description, SYS1-229

\$CRMPSC system service, SYS1-232
\$CRMPSC_FILE_64 system service, SYS1-245 description, SYS1-248
\$CRMPSC_GDZRO_64 system service, SYS1-251 description, SYS1-257
\$CRMPSC_GFILE_64 system service, SYS1-264 description, SYS1-269
\$CRMPSC_GPFILE_64 system service, SYS1-272 description, SYS1-276
\$CRMPSC_GPFN_64 system service, SYS1-279 description, SYS1-283
\$CRMPSC_PFN_64 system service, SYS1-286 description, SYS1-288

\$CVT_FILENAME system service, SYS1-291

D

\$DACEFC system service, SYS1-296 \$DALLOC system service, SYS1-298 \$DASSGN system service, SYS1-300 \$DCLAST system service, SYS1-302 \$DCLCMH system service, SYS1-304 \$DCLEXH system service, SYS1-307 Deallocating devices, SYS1-298 Deassigning an I/O channel, SYS1-300 DECdns (Digital Distributed Name Service) converting names, SYS1-376, SYS1-377, SYS1-378, SYS1-380 creating objects, SYS1-371 deleting objects, SYS1-372 enumerating objects, SYS1-374 Declaring an AST (asynchronous system trap), SYS1-302 Default directories setting, SYS2-330 Default file protection setting, SYS2-332 Default form, SYS2-438 \$DELETE_BUFOBJ system service (Alpha only), SYS1-310 description, SYS1-310 \$DELETE_GALAXY_LOCK system service, SYS1-312 \$DELETE_GALAXY_LOCK_TABLE system service, SYS1-314 \$DELETE_INTRUSION system service, SYS1-315 \$DELETE_PROXY system service, SYS1-318 \$DELETE_REGION_64 system service, SYS1-321 description, SYS1-322 Deleting DECdns objects, SYS1-372 event flag clusters, SYS1-365 global sections, SYS1-351 intrusion records, SYS1-315 logical names, SYS1-324 mailboxes, SYS1-327

Deleting (cont'd) processes, SYS1-329 proxies, SYS1-318 virtual address space, SYS1-332 \$DELLNM system service, SYS1-324 \$DELMBX system service, SYS1-327 \$DELPRC system service, SYS1-329 Delta time as input to \$BINTIM, SYS1-67 converting to numeric, SYS2-174 \$DELTVA system service, SYS1-332 \$DELTVA_64 system service, SYS1-334 description, SYS1-336 \$DEQ system service, SYS1-338 Dequeuing lock requests, SYS1-338 **Detached processes** creating, SYS1-219 **Device characteristics** set and wait, SYS2-385 setting, SYS2-380 **Device** paths scan for, SYS1-343 **Devices** allocating, SYS1-24 deallocating, SYS1-298 dual-pathed, SYS1-489 getting information asynchronously, SYS1-485 getting information synchronously, SYS1-505 lock name, SYS1-493 scanning of across the cluster, SYS1-347 served, SYS1-497 \$DEVICE_PATH_SCAN system service, SYS1-343 \$DEVICE_SCAN system service, SYS1-347 \$DGBLSC system service, SYS1-351 Disk file sections creating, SYS1-232 mapping, SYS1-232 Disks initializing within a program, SYS2-92 Dismounting a volume, SYS1-355 \$DISMOU system service, SYS1-355 \$DISPLAY_PROXY system service, SYS1-359 \$DLCEFC system service, SYS1-365 \$DNS system service (VAX only), SYS1-367 \$DNSW system service (VAX only), SYS1-394

Ε

\$END_TRANS system service, SYS1-395 \$END_TRANSW system service, SYS1-400 \$ENQ system service, SYS1-401 \$ENQW system service, SYS1-414 Equivalence names specifying, SYS1-185 \$ERAPAT system service, SYS1-415 Error logger sending message to, SYS2-414 Event flag clusters associating with a process, SYS1-27 deleting, SYS1-365 disassociating, SYS1-296 getting current status, SYS2-264 Event flags, SYS1-367 clearing, SYS1-116 getting current status, SYS2-264 setting, SYS2-334 waiting for entire set of, SYS2-550 waiting for one of set, SYS2-552 waiting for setting of, SYS2-546 **Events** auditing, SYS1-45, SYS1-63 **Exception vectors** setting, SYS2-335 Executive mode changing to, SYS1-117, SYS1-119 Exit handlers canceling, SYS1-83 control block, SYS1-307 deleting, SYS1-83 declaring, SYS1-307 Exits forcing, SYS1-463 \$EXIT system service, SYS1-418 issuing for specified process, SYS1-463 Expanding program/control region, SYS1-419 \$EXPREG system service, SYS1-419 \$EXPREG_64 system service, SYS1-422 description, SYS1-424

F

\$FAOL system service, SYS1-426 \$FAOL_64 system service, SYS1-447 \$FAO system service, SYS1-426 **\$FAO system service directives** format of, SYS1-428 table of, SYS1-430 Files getting information asynchronously, SYS1-551 getting information synchronously, SYS1-594 \$FILESCAN system service, SYS1-449 File specifications parsing components of, SYS1-449 searching string for, SYS1-449 \$FIND_HELD system service, SYS1-455 \$FIND_HOLDER system service, SYS1-458 \$FINISH_RDB system service, SYS1-461 Floating point checking, SYS1-96 \$FORCEX system service, SYS1-463 See also \$DELPRC and \$EXIT

Forcing an exit, SYS1-463 Formatting ACL entry, SYS1-466 security audit messages, SYS1-479 SFORMAT_ACL system service, SYS1-466 SFORMAT_AUDIT system service, SYS1-479 Forms getting information asynchronously, SYS1-551 getting information synchronously, SYS1-554 SFREE_USER_CAPABILITY system service (Alpha only), SYS1-483 Full names converting to string, SYS1-376

G

\$GETDVI system service, SYS1-485 \$GETDVIW system service, SYS1-505 \$GETENV system service, SYS1-506 \$GETJPI system service, SYS1-508 \$GETJPIW system service, SYS1-533 \$GETLKI system service, SYS1-534 \$GETLKIW system service, SYS1-546 \$GETMSG system service, SYS1-547 \$GETQUI system service, SYS1-551 \$GETQUIW system service, SYS1-594 \$GETRMI system service, SYS1-595 \$GETSYI system service, SYS1-602 \$GETSYIW system service, SYS1-626 \$GETTIM system service, SYS1-627 \$GETUAI system service, SYS1-628 \$GETUTC system service, SYS2-3 \$GET_ALIGN_FAULT_DATA system service (Alpha only), SYS2-4 \$GET_ARITH_EXCEPTION system service (Alpha only), SYS2-6 \$GET_GALAXY_LOCK_INFO system service, SYS2-8 \$GET_GALAXY_LOCK_SIZE system service, SYS2-10 \$GET_REGION_INFO system service (Alpha only), SYS2-12 description, SYS2-15 \$GET_SECURITY system service, SYS2-17 \$GET_SYS_ALIGN_FAULT_DATA system service (Alpha only), SYS2-25 \$GET_USER_CAPABILITY system service (Alpha only), SYS2-27 description, SYS2-28 Global demand-zero section creating, SYS1-146 creating and mapping to, SYS1-251 Global disk file section creating, SYS1-154 creating and mapping, SYS1-264 Global page file creating, SYS1-160

Global page file section creating and mapping, SYS1–272 Global page frame section creating and mapping, SYS1–279 mapping, SYS2–144 Global section file updating on disk (asynchronously), SYS2–535 updating on disk (synchronously), SYS2–540 Global sections creating, SYS1–232 deleting, SYS1–232 deleting, SYS1–232, SYS2–128, SYS2–134 SGOTO_UNWIND system service (Alpha only), SYS2–30 \$GRANTID system service, SYS2–32

Н

\$HASH_PASSWORD system service, SYS2-36
\$HIBER system service, SYS2-39
See also \$WAKE
Holder records

adding to rights database, SYS1-10
modifying in rights database, SYS2-150
removing from rights database, SYS2-294

Holders of an identifier

finding, SYS1-458

Hosts

checking availability of, SYS1-489

I

I/O channels assigning, SYS1-40 deassigning, SYS1-300 I/O devices getting information asynchronously, SYS1-485 getting information synchronously, SYS1-505 I/O requests canceling, SYS1-81 queuing asynchronously, SYS2-257 queuing synchronously, SYS2-263 SICC_ACCEPT system service, SYS2-41 \$ICC_CLOSE_ASSOC system service, SYS2-44 \$ICC_CONNECT system service, SYS2-46 SICC_CONNECTW system service, SYS2-51 \$ICC_DISCONNECT system service, SYS2-52 \$ICC_DISCONNECTW system service, SYS2-55 \$ICC_OPEN_ASSOC system service, SYS2-56 \$ICC_RECEIVE system service, SYS2-63 \$ICC_RECEIVEW system service, SYS2-66 \$ICC_REJECT system service, SYS2-67 \$ICC_REPLY system service, SYS2-69 \$ICC_REPLYW system service, SYS2-72 SICC_TRANSCEIVE system service, SYS2-73 \$ICC_TRANSCEIVEW system service, SYS2-77

\$ICC_TRANSMIT system service, SYS2-78 \$ICC_TRANSMITW system service, SYS2-81 **Identifier names** translating to identifier, SYS1-34 Identifiers adding record to rights list, SYS2-32 finding, SYS1-455 modifying in rights database, SYS2-153 removing from rights database, SYS2-296 revoking from process, SYS2-305 translating value to identifier name, SYS2-82 \$IDTOASC system service, SYS2-82 IEEE floating-point control register setting, SYS2-86 \$IEEE_SET_FP_CONTROL system service (Alpha only), SYS2-86 Image exit. SYS1-418 Image rundown forcing, SYS1-463 Initializing a volume within a program, SYS2-92 \$INIT_SYS_ALIGN_FAULT_REPORT system service (Alpha only), SYS2-89 \$INIT_VOL system service, SYS2-92 Intrusion records deleting, SYS1-315 Intrusions returning information about, SYS2-407 scanning for, SYS2-313 \$IO_CLEANUP system service (Alpha only), SYS2-105 description, SYS2-105 \$IO_FASTPATH system service (Alpha only), SYS2-106 \$IO_FASTPATHW system service (Alpha only), SYS2-108 \$IO_PERFORM system service (Alpha only), SYS2-109 description, SYS2-110 \$IO_PERFORMW system service (Alpha only), SYS2-112 \$IO_SETUP system service (Alpha only), SYS2-113 description, SYS2-114

J

Job controllers asynchronous, SYS2-415 synchronous, SYS2-472 Jobs getting information asynchronously, SYS1-508, SYS1-551 getting information synchronously, SYS1-533, SYS1-594

Κ

Kernel mode changing to, SYS1-121, SYS1-124

L

\$LCKPAG system service, SYS2-116 \$LCKPAG_64 system service (Alpha only), SYS2-119 description, SYS2-120 \$LKWSET system service, SYS2-122 \$LKWSET_64 system service (Alpha only), SYS2-125 description, SYS2-126 Lock database in an OpenVMS Cluster, SYS1-543 Lock requests dequeuing, SYS1-338 queuing asynchronously, SYS1-401 queuing synchronously, SYS1-414 Locks getting information asynchronously, SYS1-534 getting information synchronously, SYS1-546 Logical names creating, SYS1-185 deleting, SYS1-324 getting information about, SYS2-508 translating, SYS2-508 Logical name tables creating, SYS1-193 deleting, SYS1-324

Μ

Magnetic tapes initializing within a program, SYS2-92 Mailboxes assigning channel to, SYS1-199 creating, SYS1-199 deleting permanent, SYS1-203, SYS1-327 deleting temporary, SYS1-203 Mapping disk file sections, SYS1-232 MAXBUF system parameter, SYS1-73, SYS1-78, SYS1-79 Memory locking page into, SYS2-116 unlocking page from, SYS2-517 unlocking pages from, SYS2-519 Messages converting security message from binary to ASCII, SYS1-479 filtering sensitive information, SYS1-481 formatting and outputting, SYS2-250 obtaining text of, SYS1-547 sending to error logger, SYS2-414

Messages (cont'd) sending to one or more terminals, SYS1-72, SYS1-80 sending to operator, SYS2-473 writing to terminal, SYS1-72, SYS1-80 Message symbols, SYS2-255 \$MGBLSC system service, SYS2-128 \$MGBLSC_64 system service (Alpha only), SYS2-134 description, SYS2-139 \$MGBLSC_GPFN_64 system service, SYS2-144 description, SYS2-148 \$MOD_HOLDER system service, SYS2-150 \$MOD_IDENT system service, SYS2-153 \$MOUNT system service, SYS2-157 \$MTACCESS system service, SYS2-171

Ν

Notification ASTs testing functionality of, SYS2–515 \$NUMTIM system service, SYS2–174 \$NUMUTC system service, SYS2–176

0

Obsolete system services, A–1 Opaque names converting to string, SYS1–376 Operators sending messages to, SYS2–473

Ρ

Page frame sections creating, SYS1-164 Page protection setting, SYS2-352 Pages locking into memory, SYS2-116 locking into working set, SYS2-122 removing from working set, SYS2-246 setting protection, SYS2-349 unlocking from memory, SYS2-517 unlocking from working set, SYS2-522 \$PARSE_ACL system service, SYS2-178 Passwords returning hash value, SYS2-36 \$PERM_DIS_ALIGN_FAULT_REPORT system service (Alpha only), SYS2-181 \$PERM_REPORT_ALIGN_FAULT system service (Alpha only), SYS2-182 Persona assuming, SYS2-184, SYS2-186 cloning, SYS2-188 creating, SYS2-190, SYS2-192 creating an extension, SYS2-197 delegating to a server process, SYS2-200

Persona (cont'd) deleting, SYS2-202 deleting an extension, SYS2-203 finding with characteristics, SYS2-207 querying for data, SYS2-214 reserving a slot in the persona table, SYS2-219 setting attribute values, SYS2-211 translating an extension name to an ID, SYS2-205 \$PERSONA_ASSUME system service, SYS2-184, SYS2-186 \$PERSONA_CLONE system service, SYS2-188 \$PERSONA_CREATE system service, SYS2-190, SYS2-192 **\$PERSONA_CREATE_EXTENSION system** service (Alpha only), SYS2-197 **\$PERSONA_DELEGATE** system service (Alpha only), SYS2-200 \$PERSONA_DELETE system service, SYS2-202 \$PERSONA_DELETE_EXTENSION system service (Alpha only), SYS2-203 \$PERSONA_EXTENSION_LOOKUP system service (Alpha only), SYS2-205 \$PERSONA_FIND system service (Alpha only), SYS2-207 \$PERSONA_MODIFY system service (Alpha only), SYS2-211 \$PERSONA_QUERY system service (Alpha only), SYS2-214 **\$PERSONA_RESERVE** system service (Alpha only), SYS2-219 PID numbers using with \$GETJPI to return information about a process, SYS1-508 Power recovery setting AST for, SYS2-342 Priority setting, SYS2-344 Private disk file section create and map, SYS1-245 Private page frame create and map, SYS1-286 Privileges checking, SYS1-97 setting for process, SYS2-355 Processes affecting scheduling of, SYS2-321 avoiding preemption, SYS1-64, SYS2-379 creating, SYS1-206 deleting, SYS1-329 getting information asynchronously, SYS1-508 getting information synchronously, SYS1-533 hibernating, SYS2-39 locating a subset of, SYS2-231 rescheduling, SYS2-298 resuming after suspension, SYS2-303 scanning, SYS2-231 scheduling wakeup for, SYS2-318 setting default protection for, SYS2-332

Processes (cont'd) setting name of, SYS2-348 setting priority of, SYS2-344 setting privileges, SYS2-355 setting stack limits, SYS2-363 setting swap mode for, SYS2-365 suspending, SYS2-501 waiting for entire set of event flags, SYS2-550 waiting for event flag to be set, SYS2-546 waiting for one of set of event flags, SYS2-552 waking, SYS2-548 writing messages to, SYS2-250 Process identification numbers See PID numbers Process names setting, SYS2-348 specifying processes by, SYS2-238 specifying processes with node name, SYS2-237 Process scan, SYS2-231 **Process scheduling** affecting, SYS2-321 Process user capability set modifying, SYS2-226 **\$PROCESS AFFINITY system service (Alpha** only), SYS2-221 \$PROCESS_CAPABILITIES system service (Alpha only), SYS2-226 \$PROCESS_SCAN system service, SYS2-231 **Program regions** adding page to, SYS1-419 deleting page from, SYS1-332 Protection of queues, SYS2-464 setting for page, SYS2-349 Proxies adding, SYS1-16 deleting, SYS1-318 displaying, SYS1-359 modifying, SYS1–16, SYS1–318 verifying, SYS2–541 \$PURGE_WS system service (Alpha only), SYS2-248 description, SYS2-248 \$PURGWS system service, SYS2-246 See also \$ADJWSL \$PUTMSG system service, SYS2-250

Q

\$QIO system service, SYS2-257 \$QIOW system service, SYS2-263 Queues creating and managing asynchronously, SYS2-415 creating and managing synchronously, SYS2-472 getting information asynchronously, SYS1-551 Queues (cont'd) getting information synchronously, SYS1–594 protection, SYS2–464 types of, SYS2–462 Quotas resource wait mode, SYS2–359 SS\$_EXQUOTA condition value, SYS2–360

R

RADs support See Resource Affinity Domains support \$READEF system service, SYS2-264 Regions creating virtual, SYS1-171 deleting, SYS1-321 \$REGISTRY system service, SYS2-266 \$REGISTRYW system service, SYS2-290 \$RELEASE_GALAXY_LOCK system service, SYS2-291 \$RELEASE_VP system service (VAX only), SYS2-293 \$REM_HOLDER system service, SYS2-294 \$REM_IDENT system service, SYS2-296 \$RESCHED system service, SYS2-298 Resource Affinity Domains (RADs) support, SYS1-149, SYS1-217, SYS1-257, SYS1-517, SYS1-620, SYS2-390 Resource wait mode setting, SYS2-359 \$RESTORE_VP_EXCEPTION system service (VAX only), SYS2-299 \$RESTORE_VP_STATE system service (VAX only), SYS2-301 \$RESUME system service, SYS2-303 \$REVOKID system service, SYS2-305 **Rights database context** terminating, SYS1-461 **Rights databases** creating, SYS1-169 \$RMSRUNDWN system service, SYS2-309

S

\$SAVE_VP_EXCEPTION system service (VAX only), SYS2-311
Scanning for devices, SYS1-347 intrusion database, SYS2-313 processes, SYS2-231
\$SCAN_INTRUSION system service, SYS2-313
\$SCHDWK system service, SYS2-318
\$SCHED system service, SYS2-321
Section files updating asynchronously, SYS2-529 updating synchronously, SYS2-534

Sections creating, SYS1-232 deleting global, SYS1-351 mapping, SYS1-232 writing modifications to disk, SYS2-529, SYS2-534 Security auditing events, SYS1-45, SYS1-63 checking privileges, SYS1-97, SYS1-102 converting message from binary to ASCII, SYS1-479 filtering sensitive message information, SYS1-479 getting erase patterns, SYS1-415 hashing passwords, SYS2-36 modifying characteristics of an object, SYS2-397 retrieving information about objects, SYS2-17 Security characteristics modifying for an object, SYS2-397 retrieving for an object, SYS2-17 Sending a message to one or more terminals, SYS1-72, SYS1-80 \$SETAST system service, SYS2-326 \$SETCLUEVT system service, SYS2-327 \$SETDDIR system service, SYS2-330 \$SETDFPROT system service, SYS2-332 \$SETEF system service, SYS2-334 \$SETEXV system service, SYS2-335 \$SETIME system service, SYS2-337 \$SETIMR system service, SYS2-339 \$SETPRA system service, SYS2-342 \$SETPRI system service, SYS2-344 \$SETPRN system service, SYS2-348 \$SETPRT system service, SYS2-349 \$SETPRT_64 system service, SYS2-352 description, SYS2-354 \$SETPRV system service, SYS2-355 \$SETRWM system service, SYS2-359 \$SETSHLV system service, SYS2-361 \$SETSTK system service, SYS2–363 \$SETSWM system service, SYS2-365 Setting the resource wait mode, SYS2-359 \$SETUAI system service, SYS2-367 \$SETUP_AVOID_PREEMPT system service, SYS2-379 \$SET_DEVICE system service, SYS2-380 \$SET_DEVICEW system service, SYS2-385 \$SET_IMPLICIT_AFFINITY (Alpha only), SYS2-386 \$SET_PROCESS_PROPERTIESW system service, SYS2-390 \$SET_RESOURCE_DOMAIN system service, SYS2-392 \$SET_SECURITY system service, SYS2-397

\$SET_SYSTEM_EVENT system service, SYS2-404 Shelving See Automatic unshelving \$SHOW_INTRUSION system service, SYS2-407 \$SIGNAL_ARRAY_64 system service, SYS2-412 Simple names converting to opaque, SYS1-378 \$SNDERR system service, SYS2-414 \$SNDJBC system service, SYS2-415 \$SNDJBCW system service, SYS2-472 \$SNDOPR system service, SYS2-473 Stack limit changing size of, SYS2-363 Stack pointer adjusting, SYS1-20 \$START_ALIGN_FAULT_REPORT system service (Alpha only), SYS2-487 \$START_TRANS system service, SYS2-491 \$START_TRANSW system service, SYS2-496 \$STOP_ALIGN_FAULT_REPORT system service (Alpha only), SYS2-497 \$STOP_SYS_ALIGN_FAULT_REPORT system service (Alpha only), SYS2-498 Strings converting, SYS1-291 formatting output, SYS1-426 searching for file specification in, SYS1-449 Subprocesses creating, SYS1-219 \$SUBSYSTEM system service, SYS2-499 \$SUSPND system service, SYS2-501 \$SYNCH system service, SYS2-504 SYS\$SYSTEM:LOGINOUT.EXE file using as image to create new processes, SYS1-206, SYS1-219 System alignment fault reporting disabling for user image, SYS2-498 Systems getting information asynchronously, SYS1-602 getting information synchronously, SYS1-626 System services Abort Transaction, SYS1-3, SYS1-7 Accept (ICC), SYS2-41 Acquire GALAXY Lock, SYS1-8 Add Holder Record to Rights Database, SYS1-10 Add Identifier to Rights Database, SYS1-13 Add Proxy, SYS1-16 Adjust Outer Mode Stack Pointer, SYS1–20 Adjust Working Set Limit, SYS1–22 Affect Process Scheduling, SYS2-321 Allocate Device, SYS1-24 Assign I/O Channel, SYS1-40 Associate Common Event Flag Cluster, SYS1-27 Assume Persona, SYS2–184, SYS2–186 Audit Event, SYS1-45, SYS1-63

System services (cont'd) Avoid Process Preemption, SYS1-64 Breakthrough, SYS1-72, SYS1-80 Cancel Exit Handler, SYS1-83 Cancel I/O on Channel, SYS1-81 Cancel Timer, SYS1-84 Cancel Wakeup, SYS1-86 Change to Executive Mode, SYS1-117 with quadword argument list, SYS1-119 Change to Kernel Mode, SYS1-121 with quadword argument list, SYS1-124 Check Access, SYS1-88 Check Access Protection, SYS1-103 Check Floating Point (Alpha only), SYS1-96 checking completion status of, SYS2-504 Check Privilege, SYS1-97, SYS1-102 Clean Up Fast I/O, SYS2-105 Clear Cluster Event, SYS1-114 Clear Event Flag, SYS1-116 Clear System Event, SYS1-111 Clone Persona, SYS2-188 Close association (ICC), SYS2-44 \$CLRAST, SYS1-113 Connect (ICC), SYS2-46, SYS2-51 Control Fast Path Devices, SYS2-106, SYS2-108 Convert ASCII String to Binary Time, SYS1-66 Convert ASCII String to UTC Binary Time, SYS1-69 Convert Binary Time to ASCII String, SYS1-31 Convert Binary Time to Numeric Time, SYS2-174 Convert UTC Time to Numeric Components, SYS2-176 Convert UTC to ASCII, SYS1-37 CPU Transition, SYS1-130 Create and Map a Global Disk File Section, SYS1-264 Create and Map Global Page File Section, SYS1-272 Create and Map Global Page Frame Section, SYS1-279 Create and Map Private Disk File Section, SYS1-245 Create and Map Private Page Frame Section, SYS1-286 Create and Map Section, SYS1-232 Create and Map to Global Demand-Zero Section, SYS1-251 Create Buffer Object, SYS1-142 Create Galaxy Lock, SYS1-136 Create Galaxy Lock Table, SYS1-139 Create Logical Name, SYS1-185 Create Logical Name Table, SYS1-193 Create Mailbox and Assign Channel, SYS1-199 System services (cont'd) Create Permanent Global Demand-Zero Section, SYS1-146 Create Permanent Global Disk File Section, SYS1-154 Create Permanent Global Page File Section, SYS1-160 Create Permanent Global Page Frame Section, SYS1-164 Create Persona, SYS2-190, SYS2-192 create Persona Extension, SYS2-197 Create Process, SYS1-206 Create Rights Database, SYS1-169 Create User Profile, SYS1-179 Create Virtual Address Space, SYS1-224, SYS1-227 Create Virtual Region, SYS1-171 \$CVT_FILENAME, SYS1-291 Deallocate Device, SYS1-298 Deassign I/O Channel, SYS1-300 Declare AST, SYS1-302 Declare Change Mode or Compatibility Mode Handler, SYS1-304 Declare Exit Handler, SYS1-307 Delegate Persona to a Server Process, **ŠYS2–200** Delete a Virtual Region, SYS1-321 Delete Buffer Object, SYS1-310 Delete Common Event Flag Cluster, SYS1-365 Delete Galaxy Lock, SYS1-312 Delete Galaxy Lock Table, SYS1-314 Delete Global Section, SYS1-351 Delete Intrusion Records, SYS1-315 Delete Logical Name, SYS1-324 Delete Mailbox, SYS1-327 Delete or Modify Proxy, SYS1-318 Delete Persona, SYS2-202 delete Persona Extension, SYS2-203 Delete Process, SYS1-329 Delete Virtual Address Space, SYS1-332, SYS1-334 Dequeue Lock Request, SYS1-338 **Disable Alignment Fault Reporting (Alpha** only), SYS2-181 Disassociate Common Event Flag Cluster, SYS1-296 Disconnect (ICC), SYS2-52, SYS2-55 Dismount Volume, SYS1-355 **Display Proxy Information**, SYS1-359 Distributed Name Service (DNS) Clerk (VAX only), SYS1-367, SYS1-394 End Transaction, SYS1-395, SYS1-400 Enqueue Lock Request, SYS1-401, SYS1-414 Exit, SYS1-418 Expand Program/Control Region, SYS1-419 Expand Virtual Address Space, SYS1-422 Find Holder of Identifier, SYS1-458 Find Identifiers Held by User, SYS1-455

System services (cont'd) Find Persona, SYS2-207 Force Exit, SYS1-463 Format Access Control List Entry, SYS1-466 Format Security Audit Event Message, SYS1-479 Formatted ASCII Output Services, SYS1-426 Formatted ASCI Output with List Parameter for 64-Bit Memory, SYS1-447 Get Alignment Fault Data (Alpha only), SYS2-4 Get Arithmetic Exception Information (Alpha only), SYS2-6 Get Device/Volume Information, SYS1-485, SYS1-505 Get Environment, SYS1-506 Get Galaxy Lock Information, SYS2-8 Get Galaxy Lock Size, SYS2-10 Get Information About a Specified Virtual Region, SYS2-12 Get Job/Process Information, SYS1-508, SYS1-533 Get Lock Information, SYS1-534, SYS1-546 Get Message, SYS1-547 Get Queue Information, SYS1-551, SYS1-594 Get Resource Monitor Information, SYS1-595 Get Security Characteristics, SYS2-17 Get Security Erase Pattern, SYS1-415 Get System Alignment Fault Data (Alpha only), SYS2-25 Get Systemwide Information, SYS1-602, SYS1-626 Get Time, SYS1-627 Get User Authorization Information, SYS1-628 Get UTC Time, SYS2-3 Grant Identifier to Process, SYS2-32 Hash Password. SYS2-36 Hibernate, SYS2-39 Initialize System Alignment Fault Reporting (Alpha only), SYS2-89 Initialize Volume, SYS2-92 Lock Pages in Memory, SYS2-116, SYS2-119 Lock Pages in Working Set, SYS2-122, SYS2-125 Magnetic Tape Accessibility, SYS2-171 Map Global Page Frame Section, SYS2-144 Map Global Section, SYS2-128 Map to Global Section, SYS2-134 Modify CPU User Capabilities, SYS1-126 Modify Holder Record in Rights Database, SYS2-150 Modify Identifier in Rights Database, SYS2-153 Modify Persona Data, SYS2-211 Modify Process Affinity, SYS2-221 Modify Process Implicit Affinity, SYS2-386 Modify Process User Capabilities, SYS2-226 Mount Volume, SYS2-157

System services (cont'd) obsolete, A-1 Open association (ICC), SYS2-56 Parse Access Control List Entry, SYS2-178 Perform Fast I/O, SYS2-109, SYS2-112 Process Scan, SYS2-231 Purge Working Set, SYS2-246, SYS2-248 Put Message, SYS2-250 Query for Persona Data, SYS2-214 Queue I/O Request, SYS2-257 Queue I/O Request and Wait, SYS2-263 Read Event Flags, SYS2-264 Receive data (ICC), SYS2-63, SYS2-66 Registry Database Interface, SYS2-266 Registry Database Interface and Wait, SYS2-290 Reject (ICC), SYS2-67 Release a Reserved User Capability, SYS1-483 Release Galaxy Lock, SYS2-291 Release Vector Processor (VAX only), SYS2-293 Remove Holder Record from Rights Database, SYS2-294 Remove Identifier from Rights Database, SYS2-296 Reply (ICC), SYS2-69, SYS2-72 Report Alignment Fault (Alpha only), SYS2-182 Reschedule Process, SYS2-298 Reserve a User Capability, SYS2-27 Reserve Persona Slot, SYS2-219 Restore Vector Processor Exception State (VAX only), SYS2-299 Restore Vector State (VAX only), SYS2-301 Resume Process, SYS2-303 Revoke Identifier from Process, SYS2-305 RMS Rundown, SYS2-309 Save Vector Processor Exception State (VAX only), SYS2-311 Scan for Device Paths, SYS1-343 Scan for Devices, SYS1-347 Scan Intrusion Database, SYS2-313 Scan String for File Specification, SYS1-449 Schedule Wakeup, SYS2-318 Send Message to Error Logger, SYS2-414 Send Message to Operator, SYS2-473 Send to Job Controller, SYS2-415, SYS2-472 Set AST Enable, SYS2-326 Set Automatic Unshelving, SYS2-361 Set Cluster Event, SYS2-327 Set Default Directory, SYS2-330 Set Default File Protection, SYS2-332 Set Device Characteristics, SYS2-380 Set Device Characteristics and Wait, SYS2-385 Set Event Flag, SYS2-334 Set Exception Vector, SYS2-335 Set IEEE Floating-Point Control Register (Alpha only), SYS2-86 Set Power Recovery AST, SYS2-342

System services (cont'd) Set Priority, SYS2-344 Set Privileges, SYS2-355 Set Process Name, SYS2-348 Set Process Swap Mode, SYS2-365 Set Protection on Pages, SYS2-349, SYS2-352 Set Resource Domain, SYS2-392 Set Resource Wait Mode, SYS2-359 Set Security, SYS2-397 Sets Simple Value, SYS2-390 Set Stack Limits, SYS2-363 Set System Event, SYS2-404 Set System Time, SYS2-337 Set Timer, SYS2-339 Set Up Fast I/O, SYS2-113 Setup for Process Preemption Avoidance, SYS2-379 Set User Authorization Information, SYS2-367 Show Intrusion Information, SYS2-407 Signal Array, SYS2-412 Start Alignment Fault Reporting (Alpha only), SYS2-487 Start Transaction, SYS2-491, SYS2-496 Stop Alignment Fault Reporting (Alpha only), SYS2-497 Stop System Alignment Fault Reporting (Alpha only), SYS2-498 Subsystem, SYS2-499 Suspend Process, SYS2-501 Synchronize, SYS2-504 Terminate Rights Database Context, SYS1-461 Test Cluster Event, SYS2-515 Time Converter, SYS2-506 Transceive data (ICC), SYS2-73, SYS2-77 translate an extension name to an ID, SYS2-205 Translate Identifier Name to Identifier, SYS1-34 Translate Identifier to Identifier Name, SYS2-82 Translate Logical Name, SYS2-508 Transmit data (ICC), SYS2-78, SYS2-81 Unlock Pages from Memory, SYS2-517, SYS2-519 Unlock Pages from Working Set, SYS2-522, SYS2-524 Unwind Call Stack, SYS2-527 Unwind Call Stack (Alpha only), SYS2-30 Update Global Section File on Disk, SYS2-535, SYS2-540 Update Section File on Disk, SYS2-529, SYS2-534 Verify Proxy, SYS2-541 Wait for Logical AND of Event Flags, SYS2-550 Wait for Logical OR of Event Flags, SYS2-552 Wait for Single Event Flag, SYS2-546 Wake Process from Hibernation, SYS2-548

System time See also Time converting 64-bit time to UTC time, SYS2–506 setting, SYS2–337

Τ

Tapes initializing within a program, SYS2-92 **Termination messages** format of, SYS1-215 \$TIMCON system service, SYS2-506 Time converting 64-bit system format to UTC, SYS2-506 converting binary to ASCII string, SYS1-31 converting binary to numeric, SYS2-174 converting UTC to 64-bit system format, SYS2-506 converting UTC to ASCII, SYS1-37 converting UTC to numeric components, SYS2-176 getting current system, SYS1-627 setting system, SYS2-337 **Timer requests** canceling, SYS1-84 Timers setting, SYS2-339 TQELM (timer queue entry limit) See TQELM process limit TQELM process limit effect of canceling timer request, SYS1-85 Transactions aborting asynchronously, SYS1-3 aborting synchronously, SYS1-7 default, SYS2-494 ending asynchronously, SYS1-395 ending synchronously, SYS1-400 starting asynchronously, SYS2-491 starting synchronously, SYS2-496 Translating identifier name to identifier, SYS1-34 \$TRNLNM system service, SYS2-508 \$TSTCLUEVT system service, SYS2-515

U

UAFs (user authorization files) getting information about, SYS1-628 modifying, SYS2-367 \$ULKPAG system service, SYS2-517 \$ULKPAG_64 system service, SYS2-519 description, SYS2-520 \$ULWSET system service, SYS2-522 \$ULWSET_64 system service, SYS2-524 description, SYS2-525 Unlocking pages from memory, SYS2–517, SYS2-519 Unlocking pages from the working set, SYS2-522, SYS2-524 \$UNWIND system service, SYS2-527 \$UPDSEC system service, SYS2-529 \$UPDSECW system service, SYS2-534 \$UPDSEC_64 system service, SYS2-535 description, SYS2-538 \$UPDSEC_64W system service, SYS2-540 User capabilities reserving, SYS2-27 unreserving, SYS1-483 User profiles creating, SYS1-179 UTC (Coordinated Universal Time) converting format to ASCII, SYS1-37 UTC format converting to numeric components, SYS2-176 getting, SYS2-3

V

Vector processors releasing, SYS2-293 restoring the exception state of, SYS2-299 saving the exception state of, SYS2-311 Vector state restoring, SYS2-301 \$VERIFY_PROXY system service, SYS2-541 Virtual address space adding page to, SYS1-224, SYS1-419 creating, SYS1-224 deleting, SYS1-334 deleting page from, SYS1-332 expanding, SYS1-422 Virtual I/O canceling requests for, SYS1-81 Virtual region getting information about, SYS2-12 Volumes dismounting, SYS1-355 getting information asynchronously, SYS1-485 getting information synchronously, SYS1-505 initializing within a program, SYS2-92 mounting, SYS2-157 VTF-7 characters, SYS1-291, SYS1-292, SYS1-294

W

\$WAITFR system service, SYS2-546
\$WAKE system service, SYS2-548
See also \$HIBER
Wakeup requests
canceling, SYS1-86

SWFLAND system service, SYS2-550
SWFLOR system service, SYS2-552
Wildcard operations, SYS1-508
Wildcard searches

obtaining information about processes, SYS2-231

Working set

purging, SYS2-248

Working sets

adjusting limit, SYS1-22
locking page into, SYS2-122
purging, SYS2-246
unlocking page from, SYS2-522, SYS2-524